# DATABOOK

Florida Department of Education Bureau of Exceptional Education and Student Services

### **Table of Contents**

| Student Performance Data  | 1    |
|---|------|
| Florida Standards Assessment, End-of-Course, and Florida Standards Alternate Assess 2016 Participation and Performance, | ment |
| Students with Disabilities  |      |
| Grade 3 Reading   |      |
| Grade 4 Reading   |      |
| Grade 5 Reading   |      |
| Grade 6 Reading   |      |
| Grade 7 Reading   |      |
| Grade 8 Reading   |      |
| High School Reading   |      |
| Grades 3-High School Reading  |      |
| Grade 3 Math  |      |
| Grade 4 Math  |      |
| Grade 5 Math  |      |
| Grade 6 Math  |      |
| Grade 7 Math  |      |
| Grade 8 Math  |      |
| High School Math  |      |
| Grades 3-High School Math   | 32   |
| Primary Exceptionality of Students with Disabilities Taking Florida Standards Alternate                                 |      |
| Assessment,<br>2015-16  | 24   |
| Students with Disabilities Taking Florida Standards Alternate Assessment by Primary                                     | 34   |
| Exceptionality, 2015-16, All Grades   | 25   |
| Children Entering PK Below Expectations Who Substantially Increase Their Rate of  | 33   |
| Growth in PK, 2015-16   | 30   |
| Percent of PK Children Functioning Within Age Expectations by Time of Exit from PK,                                     | 39   |
| 2015-16   | /1   |
| 2010-10   | 41   |
| ETE Data  | 42   |
| FTE Data  |      |
| Unweighted FTE by ESE Program, PK-12 Total, 2015-16   | 44   |
| Percent Unweighted FTE Reported by ESE Program, PK-12 Total, 2015-16  |      |
| Unweighted FTE by ESE Program, DJJ Schools, 2015-16   |      |
| Percent Unweighted FTE Reported by ESE Program, DJJ Schools, 2015-16  |      |
| Unweighted FTE by ESE Program, Charter Schools, 2015-16   |      |
| Percent Unweighted FTE Reported by ESE Program, Charter Schools, 2015-16  | 54   |
|   |      |
| Dispute Resolution Data   | 57   |
| ·   |      |
| Dispute Resolution Summary for July 1, 2015 through June 30, 2016   | 58   |
| Five-Year Summary of Dispute Resolution Data, July 1, 2011 through June 30, 2016  | 59   |

[This page is intentionally left blank.]

#### **Student Performance Data**

The assessment data in the tables on the following pages were derived using data from the Florida Department of Education, Bureau of P20 Education Reporting and Accessibility as of January 2017. Participation data are calculated using all enrolled students with IEPs. Proficiency data are calculated for all students who took the statewide Florida Standards Assessment (FSA) and, for math, includes students taking the Algebra I end-of-course (EOC) assessment. Proficiency data for students taking the Florida Standards Alternate Assessment (FSAA) are not included.

## FSA, EOC and FSAA 2016 Reading and Mathematics Participation and Performance

The tables on pages 2-33 display district level data for the 2016 administration of FSA and FSAA for grades 3-10 in reading and FSA, FSAA and Algebra I end-of-course for grades 3-12 in math. The table displays separately the number and percentage of students with disabilities participating in the (1) FSA or EOC with accommodations, (2) FSA or EOC without accommodations, and (3) FSAA as well as the percent of students taking the FSA or EOC reported as satisfactory and higher. Districts are organized by enrollment group within the tables and percentages are rounded to the nearest whole number. For students in grades 9-12 math, enrollment figures include only those students enrolled in Algebra 1.

## Participation in Alternate Assessment 2016 by Primary Exceptionality The graph on page 34 shows the distribution of students with disabilities participating in the FSAA. The tables on pages 35-38 show the number of students by district and primary exceptionality taking the FSAA during 2015-16.

#### Preschool Outcomes, 2015-16

The table on pages 39-40 shows the percentage of prekindergarten children with disabilities who entered prekindergarten below age expectations, but substantially increased their rate of growth by the time they exited the preschool program as measured by the Battelle Developmental Inventory-2 (BDI-2). Percentages are shown for each of three domains: Personal-Social, Communication, and Adaptive. The table includes those children who exited the preschool program during the 2015-16 school year. In order to be included, the students had to have valid entry and exit assessment scores for all three domains.

The table on pages 41-42 shows the percentage of prekindergarten children with disabilities who were functioning within age expectations by the time they exited the preschool program, as measured by the BDI-2. Percentages are shown for each of three domains: Personal-Social, Communication, and Adaptive. The table includes those children who exited the preschool program during the 2015-16 school year. In order to be included, the students had to have valid entry and exit assessment scores for all three domains.

#### FSA, End of Course, and FSAA 2016 Participation and Performance Grade 3 Reading

| r-           |      |                    |  |   |  |   |  |  |  |   |   |                                       |                      |   |
|--------------|------|--------------------|--|---|--|---|--|--|--|---|---|---------------------------------------|----------------------|---|
| District     | Size | Number<br>Enrolled | #<br>Participated<br>in FSA w/<br>Accomm | #<br>Participated<br>in FSA w/o<br>Accomm | %<br>Participated<br>in FSA w/<br>Accomm | %<br>Participated<br>in FSA w/o<br>Accomm | # Participated<br>in Florida<br>Standards<br>Alternate<br>Assessment<br>(FSAA) | % Participated<br>in Florida<br>Standards<br>Alternate<br>Assessment | w/ Accomm<br>Who Scored<br>at Level 3<br>and Above | Accomm<br>Who Scored<br>at Level 3<br>and Above | w/o Accomm<br>Who Scored at<br>Level 3 and<br>Above | Who Scored at<br>Level 3 and<br>Above | Level 3 and<br>Above | % Taking<br>FSAA Who<br>Scored at<br>Level 3 and<br>Above |
| Broward      | VL   | 2,875              | 6  | 2,600                                     | 0%                                       | 90%                                       | 224  | 8%   | 2  |   | 712   | 27%                                   | 107                  | 48%   |
| Dade         | VL   | 2,893              | 15                                       |   | 1%                                       | 86%                                       | 338  | 12%  | 2  |   | 575   | 23%                                   | 222                  | 66%   |
| Duval        | VL   | 1,708              | 2  | 1,495                                     | 0%                                       | 88%                                       | 178  | 10%  | 0  |   | 380   | 25%                                   | 117                  | 66%   |
| Hillsborough | VL   | 2,535              | 3  | 2,271                                     | 0%                                       | 90%                                       | 231  | 9%   | 0  |   | 514   | 23%                                   | 122                  | 53%   |
| Orange       | VL   | 1,722              | 2  |   | 0%                                       | 87%                                       | 173  | 10%  | 1  | 50%   | 288   | 19%                                   | 76                   | 44%   |
| Palm Beach   | VL   | 2,678              | 8  |   | 0%                                       | 91%                                       | 187  | 7%   | 5  |   | 620   | 25%                                   | 87                   | 47%   |
| Pinellas     | VL   | 1,113              | 3  | 991                                       | 0%                                       | 89%                                       | 87   | 8%   | 0  | 0%  | 254   | 26%                                   | 37                   | 43%   |
| Brevard      | L    | 1,082              | 1  | 998                                       | 0%                                       | 92%                                       | 54   | 5%   | 0  | 0%  | 324   | 32%                                   | 26                   | 48%   |
| Collier      | L    | 490                | 0  |   | 0%                                       | 89%                                       | 43   |  | 0  |   | 96  | 22%                                   | 21                   | 49%   |
| Escambia     | L    | 569                | 1  | 511                                       | 0%                                       | 90%                                       | 53   | 9%   | 0  | 0%  | 109   | 21%                                   | 31                   | 58%   |
| Lake         | L    | 520                | 0  | 468                                       | 0%                                       | 90%                                       | 39   | 8%   | 0  | 0%  | 94  | 20%                                   | 14                   | 36%   |
| Lee          | L    | 1,008              | 2  | 882                                       | 0%                                       | 88%                                       | 85   | 8%   | 1  | 50%   | 194   | 22%                                   | 40                   | 47%   |
| Manatee      | L    | 797                | 1  | 756                                       | 0%                                       | 95%                                       | 25   | 3%   | 1  | 100%  | 178   | 24%                                   | 12                   | 48%   |
| Marion       | L    | 560                | 0  | 510                                       | 0%                                       | 91%                                       | 40   | 7%   | 0  | 0%  | 84  | 16%                                   | 11                   | 28%   |
| Osceola      | L    | 515                | 2  | 405                                       | 0%                                       | 79%                                       | 98   | 19%  | 2  | 100%  | 55  | 14%                                   | 59                   | 60%   |
| Pasco        | L    | 948                | 2  | 864                                       | 0%                                       | 91%                                       | 60   | 6%   | 1  | 50%   | 228   | 26%                                   | 26                   | 43%   |
| Polk         | L    | 898                | 1  | 778                                       | 0%                                       | 87%                                       | 108  | 12%  | 0  | 0%  | 126   | 16%                                   | 44                   | 41%   |
| Saint Lucie  | L    | 439                | 1  | 391                                       | 0%                                       | 89%                                       | 34   | 8%   | 0  | 0%  | 58  | 15%                                   | 11                   | 32%   |
| Sarasota     | L    | 602                | 2  | 558                                       | 0%                                       | 93%                                       | 34   | 6%   | 0  | 0%  | 186   | 33%                                   | 21                   | 62%   |
| Seminole     | L    | 754                | 0  | 683                                       | 0%                                       | 91%                                       | 63   | 8%   | 0  | 0%  | 215   | 31%                                   | 36                   | 57%   |
| Volusia      | L    | 943                | 1  | 881                                       | 0%                                       | 93%                                       | 49   | 5%   | 0  | 0%  | 207   | 23%                                   | 19                   | 39%   |
| Alachua      | М    | 290                | 2  | 263                                       | 1%                                       | 91%                                       | 18   | 6%   | 0  | 0%  | 48  | 18%                                   | 12                   | 67%   |
| Bay          | M    | 449                | 1  | 418                                       | 0%                                       | 93%                                       | 26   | 6%   | 0  |   | 129   | 31%                                   | 11                   | 42%   |
| Clav         | M    | 678                | 1  | 628                                       | 0%                                       | 93%                                       | 41   | 6%   | 0  |   | 261   | 42%                                   | 21                   | 51%   |
| Hernando     | M    | 234                | 1  | 200                                       | 0%                                       | 85%                                       | 27   | 12%  | 0  |   | 63  | 32%                                   | 10                   | 37%   |
| Leon         | M    | 391                | 2  | 350                                       | 1%                                       | 90%                                       | 32   | 8%   | 1  | 50%   | 116   | 33%                                   | 14                   | 44%   |
| Okaloosa     | M    | 326                | 2  | 284                                       | 1%                                       | 87%                                       | 34   | 10%  | 1  | 50%   | 114   | 40%                                   | 22                   | 65%   |
| Saint Johns  | M    | 487                | 1  | 453                                       | 0%                                       | 93%                                       | 30   | 6%   | 0  |   | 225   | 50%                                   | 15                   | 50%   |
| Santa Rosa   | М    | 285                | 2  | 249                                       | 1%                                       | 87%                                       | 31   | 11%  | 1  | 50%   | 81  | 33%                                   | 20                   | 65%   |
| Charlotte    | MS   | 260                | 1  | 230                                       | 0%                                       | 88%                                       | 27   | 10%  | 1  | 100%  | 50  | 22%                                   | 22                   | 81%   |
| Citrus       | MS   | 136                | 0  | 120                                       | 0%                                       | 88%                                       | 16   | 12%  | 0  | 0%  | 29  | 24%                                   | 9                    | 56%   |
| Columbia     | MS   | 126                | 0  |   | 0%                                       | 87%                                       | 12   | 10%  | 0  |   | 25  | 23%                                   | 6                    | 50%   |
| Flagler      | MS   | 123                | 0  |   | 0%                                       | 86%                                       | 15   | 12%  | 0  |   | 22  | 21%                                   | 7                    | 47%   |
| Hendry       | MS   | 96                 | 2  |   | 2%                                       | 80%                                       | 13   | 14%  | 0  |   | 13  |                                       | 3                    | 23%   |
| Highlands    | MS   | 136                | 1  | 121                                       | 1%                                       | 89%                                       | 12   | 9%   | 0  |   | 21  | 17%                                   | 12                   | 100%  |
| Indian River | MS   | 220                | 0  | 201                                       | 0%                                       | 91%                                       | 13   | 6%   | 0  |   | 49  | 24%                                   | 3                    | 23%   |
| Martin       | MS   | 243                | 2  | 221                                       | 1%                                       | 91%                                       | 11   | 5%   | 1  | 50%   | 81  | 37%                                   | 7                    | 64%   |
| Monroe       | MS   | 134                | 0  |   | 0%                                       | 90%                                       | 11   | 8%   | 0  | 0%  | 33  | 27%                                   | 8                    | 73%   |
| Nassau       | MS   | 145                | 0  | 136                                       | 0%                                       | 94%                                       | 3  | 2%   | 0  | 0%  | 51  | 38%                                   | 2                    | 67%   |
| Putnam       | MS   | 163                | 0  | 135                                       | 0%                                       | 83%                                       | 22   | 13%  | 0  | 0%  | 23  | 17%                                   | 18                   | 82%   |
| Sumter       | MS   | 88                 | 0  | 82  | 0%                                       | 93%                                       | 4  | 5%   | 0  | 0%  | 30  | 37%                                   | 3                    | 75%   |
| Walton       | MS   | 81                 | 0  | 78  | 0%                                       | 96%                                       | 3  | 4%   | 0  | 0%  | 33  | 42%                                   | 2                    | 67%   |
| FLVS         | MS   | 20                 | 0  |   | 0%                                       | 90%                                       | 0  | 0%   | 0  | 0%  | 8   |                                       | 0                    | 0%  |
| Baker        | S    | 68                 | 0  | 01  | 0%                                       | 84%                                       | 8  | 12%  | 0  | 0%  | 22  | 39%                                   | 8                    | 100%  |
|              | S    | 58                 | 1  | 50  | 2%                                       | 86%                                       | 4  | 7%   | 0  | 0%  | 15  | 30%                                   | 0                    | 0%  |

#### FSA, End of Course, and FSAA 2016 Participation and Performance Grade 3 Reading

| District     | Size | Number<br>Enrolled | #<br>Participated<br>in FSA w/<br>Accomm | #<br>Participated<br>in FSA w/o<br>Accomm | %<br>Participated<br>in FSA w/<br>Accomm | %<br>Participated<br>in FSA w/o<br>Accomm | # Participated<br>in Florida<br>Standards<br>Alternate<br>Assessment<br>(FSAA) | % Participated<br>in Florida<br>Standards<br>Alternate<br>Assessment | # Taking FSA<br>w/ Accomm<br>Who Scored<br>at Level 3<br>and Above | Accomm<br>Who Scored<br>at Level 3<br>and Above | w/o Accomm<br>Who Scored at<br>Level 3 and<br>Above | Who Scored at<br>Level 3 and<br>Above | Level 3 and<br>Above | % Taking<br>FSAA Who<br>Scored at<br>Level 3 and<br>Above |
|--------------|------|--------------------|--|---|--|---|--|--|--|---|---|---------------------------------------|----------------------|---|
| Calhoun      | S    | 34                 | 0  | 31  | 0%                                       | 91%                                       | 3  | 9%   | 0  | 070   | 13  |                                       | 1                    | 33%   |
| DeSoto       | S    | 60                 | 0  | 51  | 0%                                       | 85%                                       | 9  | 1370   | 0  | 0,0   | 11  |                                       | 5                    | 56%   |
| Dixie        | S    | 33                 | 0  |   | 0%                                       | 97%                                       | 1  | 3%   | 0  |   | 10  |                                       | 1                    | 100%  |
| Franklin     | S    | 31                 | 0  | 30  | 0%                                       | 97%                                       | 1  | 3%   | 0  | 070   | 4   |                                       | 1                    | 100%  |
| Gadsden      | S    | 56                 | 0  | 46  | 0%                                       | 82%                                       | 10   | 18%  | 0  | 0%  | 9   | 20%                                   | 9                    | 7070  |
| Gilchrist    | S    | 37                 | 0  | 33  | 0%                                       | 89%                                       | 3  | 8%   | 0  | 0%  | 11  | 33%                                   | 2                    | 67%   |
| Glades       | S    | 40                 | 0  | 38  | 0%                                       | 95%                                       | 2  | 5%   | 0  | 0%  | 12  | 32%                                   | 1                    | 50%   |
| Gulf         | S    | 24                 | 0  | 21  | 0%                                       | 88%                                       | 3  | 13%  | 0  | 0%  | 5   | 24%                                   | 3                    | 100%  |
| Hamilton     | S    | 23                 | 0  | 17  | 0%                                       | 74%                                       | 5  | 22%  | 0  | 0%  | 0   | 0%                                    | 3                    | 60%   |
| Hardee       | S    | 70                 |  | 65  | 0%                                       | 93%                                       | 5  |  | 0  | 0%  | 23  | 35%                                   | 3                    | 60%   |
| Holmes       | S    | 47                 | 0  | 41  | 0%                                       | 87%                                       | 2  | 4%   | 0  | 0%  | 13  | 32%                                   | 1                    | 50%   |
| Jackson      | S    | 102                | 0  | 92  | 0%                                       | 90%                                       | 10   | 10%  | 0  | 0%  | 43  | 47%                                   | 6                    | 60%   |
| Jefferson    | S    | *                  | *  | *   | *  | *   | *  | *  | *  | *   | *   | *                                     | *                    | *   |
| Lafayette    | S    | 19                 | 0  | 17  | 0%                                       | 89%                                       | 2  | 11%  | 0  | 0%  | 6   | 35%                                   | 2                    | 100%  |
| Levy         | S    | 79                 | 0  | 70  | 0%                                       | 89%                                       | 6  | 8%   | 0  | 0%  | 18  |                                       | 3                    | 50%   |
| Liberty      | S    | 17                 | 0  | 15  | 0%                                       | 88%                                       | 2  | 12%  | 0  | 0%  | 5   | 33%                                   | 2                    | 100%  |
| Madison      | S    | 37                 | 0  | 35  | 0%                                       | 95%                                       | 1  | 3%   | 0  |   | 7   |                                       | 1                    | 100%  |
| Okeechobee   | S    | 102                | 0  |   | 0%                                       | 88%                                       | 9  | 9%   | 0  | 0%  | 22  | 24%                                   | 6                    | 67%   |
| Lake Wales   | S    | 32                 | 0  | 29  | 0%                                       | 91%                                       | 3  |  | 0  |   | 2   |                                       | 3                    | 100%  |
| Suwannee     | S    | 53                 | 0  | 46  | 0%                                       | 87%                                       | 5  | 9%   | 0  |   | 13  |                                       | 2                    | 40%   |
| Taylor       | S    | 49                 |  | 39  | 0%                                       | 80%                                       | 9  | 18%  | 0  |   | 9   |                                       | 5                    | 56%   |
| Union        | S    | 31                 | 0  | 29  | 0%                                       | 94%                                       | 2  | 6%   | 0  |   | 18  |                                       | 2                    | 100%  |
| Wakulla      | S    | 55                 | 0  | 53  | 0%                                       | 96%                                       | 2  | 4%   | 0  |   | 21  | 40%                                   | 0                    | 0%  |
| Washington   | S    | 49                 | 0  | 41  | 0%                                       | 84%                                       | 4  | 8%   | 0  |   | 14  |                                       | 3                    | 75%   |
| FSDB         | S    | 30                 | 7  | 21  | 23%                                      | 70%                                       | 2  | 7%   | 2  |   | 1   | 0%                                    | 1                    | 50%   |
| Wash Special | S    | *                  | *  | *   | *  | *   | *  | *  | *  | *   | *   | *                                     | *                    | *   |
| FAU          | S    | 21                 | 0  | 18  | 0%                                       | 86%                                       | 3  | 14%  | 0  | 0%  | 8   | 44%                                   | 3                    | 100%  |
| FSU          | S    | 22                 | 0  | 22  | 0%                                       | 100%                                      | 0  | 0%   | 0  |   | 13  |                                       | 0                    | 0%  |
| FAMU         | S    | *                  | *  | *   | *  | *   | *  | *  | *  | *   | *   | *                                     | *                    | *   |
| UF           | S    | 10                 | 0  | 10  | 0%                                       | 100%                                      | 0  | 0%   | 0  | 0%  | 5   | 50%                                   | 0                    | 0%  |
| State        |      | 32,058             | 79                                       | 28,675                                    | 0%                                       | 89%                                       | 2,720  | 8%   | 22   | 28%   | 7,355   | 26%                                   | 1,443                | 53%   |

#### FSA, End of Course, and FSAA 2016 Participation and Performance Grade 4 Reading

|              |          |                    | 1  |   | 1  |   |  |  | 1  | ı   | ı   |                                       |                      |   |
|--------------|----------|--------------------|--|---|--|---|--|--|--|---|---|---------------------------------------|----------------------|---|
| District     | Size     | Number<br>Enrolled | #<br>Participated<br>in FSA w/<br>Accomm | #<br>Participated<br>in FSA w/o<br>Accomm | %<br>Participated<br>in FSA w/<br>Accomm | %<br>Participated<br>in FSA w/o<br>Accomm | # Participated<br>in Florida<br>Standards<br>Alternate<br>Assessment<br>(FSAA) | % Participated in Florida Standards Alternate Assessment | # Taking FSA<br>w/ Accomm<br>Who Scored<br>at Level 3<br>and Above | Accomm<br>Who Scored<br>at Level 3<br>and Above | w/o Accomm<br>Who Scored at<br>Level 3 and<br>Above | Who Scored at<br>Level 3 and<br>Above | Level 3 and<br>Above | % Taking<br>FSAA Who<br>Scored at<br>Level 3 and<br>Above |
| Broward      | VL       | 3,263              | 1,004                                    | 1,938                                     | 31%                                      | 59%                                       | 224  | 7%   | 99   |   | 509   |                                       | 95                   | 42%   |
| Dade         | VL       | 2,894              | 1,218                                    | 1,249                                     | 42%                                      | 43%                                       | 369  | 13%  | 182  |   | 314   |                                       | 219                  | 59%   |
| Duval        | VL       | 1,560              | 641                                      | 695                                       | 41%                                      | 45%                                       | 189  | 12%  | 106  |   | 212   | 31%                                   | 120                  | 63%   |
| Hillsborough | VL       | 2,453              | 534                                      | 1,621                                     | 22%                                      | 66%                                       | 230  | 9%   | 56   |   | 340   |                                       | 125                  | 54%   |
| Orange       | VL       | 1,874              | 1,319                                    | 314                                       | 70%                                      | 17%                                       | 150  | 8%   | 140  | 11%   | 75  |                                       | 75                   | 50%   |
| Palm Beach   | VL       | 2,575              | 1,279                                    | 1,020                                     | 50%                                      | 40%                                       | 217  | 8%   | 217  |   | 395   |                                       | 121                  | 56%   |
| Pinellas     | VL       | 1,042              | 401                                      | 517                                       | 38%                                      | 50%                                       | 95   | 9%   | 45   | 11%   | 168   | 32%                                   | 52                   | 55%   |
| Brevard      |          | 1.011              | 404                                      | 511                                       | 40%                                      | 51%                                       | 58   | 6%   | 26   | 6%  | 236   | 46%                                   | 31                   | 53%   |
| Collier      | Ī        | 537                | 206                                      | 274                                       | 38%                                      | 51%                                       | 50   | 9%   | 29   |   | 81  |                                       | 26                   | 52%   |
| Escambia     | Ī        | 549                | 324                                      | 157                                       | 59%                                      | 29%                                       | 54   | 10%  | 24   |   | 52  |                                       | 28                   | 52%   |
| Lake         |          | 568                | 286                                      | 210                                       | 50%                                      | 37%                                       | 45   | 8%   | 27   |   | 61  |                                       | 23                   | 51%   |
| Lee          | i        | 885                | 427                                      | 344                                       | 48%                                      | 39%                                       | 67   | 8%   | 61   |   | 111   |                                       | 28                   | 42%   |
| Manatee      | Ī        | 735                | 271                                      | 412                                       | 37%                                      | 56%                                       | 36   | 5%   | 18   |   | 122   | 30%                                   | 17                   | 47%   |
| Marion       | 1        | 447                | 244                                      | 144                                       | 55%                                      | 32%                                       | 45   | 10%  | 12   |   | 40  |                                       | 21                   | 47%   |
| Osceola      | Ī        | 511                | 257                                      | 151                                       | 50%                                      | 30%                                       | 91   | 18%  | 29   |   | 41  |                                       | 54                   | 59%   |
| Pasco        | 1        | 1,078              | 719                                      | 258                                       | 67%                                      | 24%                                       | 73   | 7%   | 50   |   | 103   |                                       | 44                   | 60%   |
| Polk         |          | 1,070              | 508                                      | 408                                       | 48%                                      | 38%                                       | 106  | 10%  | 44   |   | 67  |                                       | 51                   | 48%   |
| Saint Lucie  | <u> </u> | 366                | 210                                      | 114                                       | 57%                                      | 31%                                       | 34   | 9%   | 13   |   | 38  |                                       | 13                   | 38%   |
| Sarasota     |          | 595                | 261                                      | 273                                       | 44%                                      | 46%                                       | 49   | 8%   | 46   |   | 117   |                                       | 32                   | 65%   |
| Seminole     | L        | 894                | 354                                      | 442                                       | 40%                                      | 40%                                       | 61   | 7%   | 31   |   | 145   |                                       | 32                   | 52%   |
| Volusia      |          | 930                | 564                                      | 288                                       | 61%                                      | 31%                                       | 52   | 6%   |  |   | 70  |                                       | 29                   | 56%   |
|              |          |                    |  |   |  |   |  |  |  |   |   |                                       |                      |   |
| Alachua      | M        | 329                | 213                                      | 86  | 65%                                      | 26%                                       | 19   | 6%   |  |   | 32  |                                       | 7                    | 37%   |
| Bay          | M        | 436                | 247                                      | 152                                       | 57%                                      | 35%                                       | 19   | 4%   | 25   |   | 41  |                                       | 13                   | 68%   |
| Clay         | M        | 625                | 280                                      | 294                                       | 45%                                      | 47%                                       | 40   | 6%   | 39   |   | 127   | 43%                                   | 22                   | 55%   |
| Hernando     | М        | 197                | 128                                      | 44  | 65%                                      | 22%                                       | 15   | 8%   | 13   |   | 25  |                                       | 6                    | 40%   |
| Leon         | M        | 388                | 110                                      | 231                                       | 28%                                      | 60%                                       | 32   | 8%   | 20   |   | 74  |                                       | 21                   | 66%   |
| Okaloosa     | М        | 431                | 234                                      | 150                                       | 54%                                      | 35%                                       | 40   | 9%   | 33   |   | 70  |                                       | 29                   | 73%   |
| Saint Johns  | M        | 489                | 255                                      | 204                                       | 52%                                      | 42%                                       | 24   | 5%   | 47   |   | 136   |                                       | 13                   | 54%   |
| Santa Rosa   | M        | 294                | 109                                      | 143                                       | 37%                                      | 49%                                       | 36   | 12%  | 14   | 13%   | 57  | 40%                                   | 21                   | 58%   |
| Charlotte    | MS       | 288                | 145                                      | 97  | 50%                                      | 34%                                       | 32   | 11%  | 25   | 17%   | 28  | 29%                                   | 24                   | 75%   |
| Citrus       | MS       | 157                | 92                                       | 39  | 59%                                      | 25%                                       | 23   | 15%  | 6  |   | 27  |                                       | 12                   | 52%   |
| Columbia     | MS       | 120                | 50                                       | 62  | 42%                                      | 52%                                       | 6  | 5%   | 9  |   | 13  |                                       | 3                    | 50%   |
| Flagler      | MS       | 153                | 100                                      | 33  | 65%                                      | 22%                                       | 12   | 8%   | 12   | 12%   | 18  | 55%                                   | 6                    | 50%   |
| Hendry       | MS       | 109                | 37                                       | 58  | 34%                                      | 53%                                       | 12   | 11%  | 5  |   | 19  |                                       | 4                    | 33%   |
| Highlands    | MS       | 110                | 59                                       | 36  | 54%                                      | 33%                                       | 9  | 8%   | 3  |   | 12  |                                       | 7                    | 78%   |
| Indian River | MS       | 208                | 64                                       | 122                                       | 31%                                      | 59%                                       | 15   | 7%   | 2  |   | 36  |                                       | 8                    | 53%   |
| Martin       | MS       | 222                | 125                                      | 75  | 56%                                      | 34%                                       | 13   | 6%   | 14   |   | 43  |                                       | 5                    | 38%   |
| Monroe       | MS       | 109                | 75                                       | 27  | 69%                                      | 25%                                       | 6  | 6%   | 11   |   | 17  |                                       | 3                    | 50%   |
| Nassau       | MS       | 134                | 88                                       | 42  | 66%                                      | 31%                                       | 4  | 3%   | 19   |   | 23  |                                       | 4                    | 100%  |
| Putnam       | MS       | 163                | 95                                       | 37  | 58%                                      | 23%                                       | 28   | 17%  | 10   |   | 10  |                                       | 26                   | 93%   |
| Sumter       | MS       | 80                 | 49                                       |   | 61%                                      | 21%                                       | 10   | 13%  | 6  |   | 12  |                                       | 7                    | 70%   |
| Walton       | MS       | 88                 | 28                                       |   | 32%                                      | 56%                                       | 10   | 11%  | 3  |   | 17  |                                       | 7                    | 70%   |
| FLVS         | MS       | 18                 | 7  | 11  | 39%                                      | 61%                                       | 0  | 0%   | 2  |   | 7   | 64%                                   | 0                    | 0%  |
| Baker        | S        | 43                 | 23                                       |   | 53%                                      | 26%                                       | 8  | 19%  | 0  |   | 2   |                                       | 8                    | 100%  |
| Bradford     | S        | 51                 | 17                                       | 31  | 33%                                      | 61%                                       | 1  | 2%   | 1  | 6%  | 14  | 1070                                  | 1                    | 100%  |
| Calhoun      | S        | 46                 |  | 7   | 70%                                      | 15%                                       | 7  | 15%  | 5  |   | 5   |                                       | 3                    | 43%   |
|              |          | . 10               | JŁ                                       |   | , 570                                    | .570                                      | , ,  | .5   |  | .570  |   |                                       | U                    | .570  |

#### FSA, End of Course, and FSAA 2016 Participation and Performance Grade 4 Reading

| District     | Size | Number<br>Enrolled | #<br>Participated<br>in FSA w/<br>Accomm | #<br>Participated<br>in FSA w/o<br>Accomm | %<br>Participated<br>in FSA w/<br>Accomm | %<br>Participated<br>in FSA w/o<br>Accomm | # Participated<br>in Florida<br>Standards<br>Alternate<br>Assessment<br>(FSAA) | % Participated in Florida Standards Alternate Assessment | # Taking FSA<br>w/ Accomm<br>Who Scored<br>at Level 3<br>and Above | % Taking<br>FSA w/<br>Accomm<br>Who Scored<br>at Level 3<br>and Above | w/o Accomm | % Taking FSA<br>w/o Accomm<br>Who Scored at<br>Level 3 and<br>Above | # Taking FSAA<br>Who Scored at<br>Level 3 and<br>Above | % Taking<br>FSAA Who<br>Scored at<br>Level 3 and<br>Above |
|--------------|------|--------------------|--|---|--|---|--|--|--|---|------------|---|--|---|
| DeSoto       | S    | 45                 | 9  | 24  | 20%                                      | 53%                                       | 10   | 22%  | 1  | 11%   | 6          | 25%   | 6  | 60%   |
| Dixie        | S    | 36                 | 10                                       | 18  | 28%                                      | 50%                                       | 4  | 11%  | 0  | 0%  | 10         |   | 4  | 100%  |
| Franklin     | S    | 31                 | 9  | 15  | 29%                                      | 48%                                       | 3  |  | 1  | 11%   | 4          | 27%   | 3  | 100%  |
| Gadsden      | S    | 79                 | 25                                       | 37  | 32%                                      | 47%                                       | 16   | 20%  | 2  | 8%  | 2          | 5%  | 12   | 75%   |
| Gilchrist    | S    | 28                 | 18                                       | 8   | 64%                                      | 29%                                       | 1  | 4%   | 6  |   | 3          | 38%   | 0  | 0%  |
| Glades       | S    | 37                 | 28                                       | 3   | 76%                                      | 8%  | 3  | 8%   | 6  |   | 2          | 67%   | 2  | 67%   |
| Gulf         | S    | 20                 | 13                                       | 5   | 65%                                      | 25%                                       | 2  | 10%  | 0  | 0%  | 4          | 80%   | 2  | 100%  |
| Hamilton     | S    | 14                 | 8  | 3   | 57%                                      | 21%                                       | 3  | 21%  | 0  | 0%  | 1          | 33%   | 2  | 67%   |
| Hardee       | S    | 57                 | 40                                       | 12  | 70%                                      | 21%                                       | 4  | 7%   | 4  | 10%   | 6          | 50%   | 4  | 100%  |
| Holmes       | S    | 46                 | 15                                       | 26  | 33%                                      | 57%                                       | 5  | 11%  | 1  | 7%  | 5          | 19%   | 3  | 60%   |
| Jackson      | S    | 80                 | 17                                       | 54  | 21%                                      | 68%                                       | 5  | 6%   | 2  | 12%   | 24         | 44%   | 4  | 80%   |
| Jefferson    | S    | *                  | *  | *   | *  | *   | *  | *  | *  | *   | *          | *   | *  | *   |
| Lafayette    | S    | 22                 | 12                                       | 5   | 55%                                      | 23%                                       | 5  | 23%  | 0  | 0%  | 0          | 0%  | 3  | 60%   |
| Levy         | S    | 89                 | 35                                       | 44  | 39%                                      | 49%                                       | 6  | 7%   | 1  | 3%  | 16         | 36%   | 3  | 50%   |
| Liberty      | S    | 18                 | 9  | 7   | 50%                                      | 39%                                       | 1  | 6%   | 2  | 22%   | 2          | 29%   | 1  | 100%  |
| Madison      | S    | 38                 | 1  | 32  | 3%                                       | 84%                                       | 3  | 8%   | 0  | 0%  | 5          | 16%   | 1  | 33%   |
| Okeechobee   | S    | 115                | 12                                       | 88  | 10%                                      | 77%                                       | 11   | 10%  | 1  | 8%  | 29         | 33%   | 9  | 82%   |
| Lake Wales   | S    | 36                 | 21                                       | 12  | 58%                                      | 33%                                       | 2  | 6%   | 2  | 10%   | 2          | 17%   | 2  | 100%  |
| Suwannee     | S    | 65                 | 42                                       | 8   | 65%                                      | 12%                                       | 12   | 18%  | 2  | 5%  | 1          | 13%   | 7  | 58%   |
| Taylor       | S    | 34                 | 0  | 27  | 0%                                       | 79%                                       | 5  | 15%  | 0  |   | 6          |   | 3  | 60%   |
| Union        | S    | 33                 | 26                                       | 6   | 79%                                      | 18%                                       | 1  | 3%   | 5  | 19%   | 3          | 50%   | 1  | 100%  |
| Wakulla      | S    | 61                 | 28                                       | 25  | 46%                                      | 41%                                       | 6  | 10%  | 2  | 7%  | 16         | 64%   | 4  | 67%   |
| Washington   | S    | 33                 | 24                                       | 6   | 73%                                      | 18%                                       | 3  | 9%   | 6  |   | 4          | 67%   | 2  | 67%   |
| FSDB         | S    | 33                 | 27                                       | 0   | 82%                                      | 0%  | 5  | 15%  | 4  | 15%   | 0          | 0%  | 4  | 80%   |
| Wash Special | S    | *                  | *  | *   | *  | *   | *  | *  | *  | *   | *          | *   | *  | *   |
| FAU          | S    | 22                 | 16                                       | 2   | 73%                                      | 9%  | 0  | 0%   | 2  | 13%   | 1          | 50%   | 0  | 0%  |
| FSU          | S    | 19                 | 2  | 17  | 11%                                      | 89%                                       | 0  | 0%   | 0  | 0%  | 13         | 76%   | 0  | 0%  |
| FAMU         | S    | *                  | *  | *   | *  | *   | *  | *  | *  | *   | *          | *   | *  | *   |
| UF           | S    | *                  | *  | *   | *  | *   | *  | *  | *  | *   | *          | *   | *  | *   |
| State        |      | 32,218             | 14,543                                   | 13,890                                    | 45%                                      | 43%                                       | 2,832  | 9%   | 1,685  | 12%   | 4,327      | 31%   | 1,578  | 56%   |

#### FSA, End of Course, and FSAA 2016 Participation and Performance Grade 5 Reading

| District   Size   Number   Enrolled   Participated   Participated   In FSA w/   In FSA w/   In FSA w/   In FSA w/   Accomm   Ac |   | _   |  | 1   | 1   | 1  | 1  |  | T                                    | T                                   |                                      | 1                                   |          | 1   |             |
|--|---|---|--|---|---|--|--|--|--------------------------------------|-------------------------------------|--------------------------------------|-------------------------------------|----------|-----|-------------|
| Dade   | % Taking<br>FSAA Who<br>Scored at<br>Level 3 and<br>Above | FSAA Who<br>Scored at<br>Level 3 and<br>Above | FSA w/o<br>Accomm<br>Who Scored<br>at Level 3<br>and Above | w/o Accomm<br>Who Scored<br>at Level 3<br>and Above | FSA w/<br>Accomm<br>Who Scored<br>at Level 3<br>and Above | w/ Accomm<br>Who Scored<br>at Level 3 and<br>Above | % Participated<br>in Florida<br>Standards<br>Alternate<br>Assessment | in Florida<br>Standards<br>Alternate<br>Assessment<br>(FSAA) | Participated<br>in FSA w/o<br>Accomm | Participated<br>in FSA w/<br>Accomm | Participated<br>in FSA w/o<br>Accomm | Participated<br>in FSA w/<br>Accomm | Enrolled |     |             |
| Dava   |   | 110   |  |   |   |  |  |  |                                      |                                     |                                      |                                     |          |     |             |
| Fillsborough   VI.   2,435   5.76   1,563   2,496   64%   243   10%   52   9%   260   17%   170   17 |   |   |  |   |   |  |  |  |                                      |                                     |                                      |                                     |          |     |             |
| Orange         VL         1.593         1.103         292         69%         18%         153         10%         108         10%         75         26%         5           PlaneBeach         VL         2.433         1.293         890         53%         37%         17%         116         13%         26         8%         108         26%         5           PineBlas         VL         890         330         420         37%         47%         116         13%         26         8%         108         26%         5           Collier         L         965         394         456         41%         47%         69         7%         25         6%         157         34%         3           Escambia         L         473         314         100         66%         21%         54         11%         24         8%         29         29%         54         11%         24         8%         29         29%         54         11%         15         5%         411         29%         2         2         29%         41         12%         24         8%         29         29%         3         4         11%   |   | 129   |  |   |   |  |  |  |                                      |                                     |                                      |                                     |          |     |             |
| Palm Beach   |   | 58  |  |   |   |  |  |  |                                      |                                     |                                      |                                     |          |     |             |
| Pinellas   |   | 98  |  |   |   |  |  |  |                                      |                                     |                                      |                                     |          |     |             |
| Brevard  |   | 56  |  |   |   |  |  |  |                                      |                                     |                                      |                                     |          |     |             |
| Collier  |   |   |  |   |   |  |  |  |                                      |                                     |                                      |                                     |          |     |             |
| Escambia L 473 314 100 66% 21% 54 11% 24 8% 29 29% 32  |   | 32<br>34                                      |  |   |   |  |  |  |                                      |                                     |                                      |                                     |          | L   |             |
| Take         L         491         286         140         58%         29%         54         11%         15         5%         41         29%         2           Lee         L         931         508         316         55%         34%         73         6%         38         7%         75         24%         3           Marion         L         547         232         268         42%         49%         29         5%         16         7%         74         28%           Marion         L         430         276         99         64%         23%         37         9%         9         3%         30         30%         10         30%         93         18%         16         6%         27         17%         5         54         6%         36         7%         74         32%         5         4         6%         36         7%         74         32%         5         4         18%         16         6%         27         17%         5         5         4         6%         36         7%         74         32%         5         1         8         27         17%         18   |   | 34  |  |   |   |  |  |  |                                      |                                     |                                      |                                     |          | L   |             |
| Lee         L         931         508         316         55%         34%         73         8%         38         7%         75         24%         3           Manatee         L         547         232         268         42%         49%         29         5%         16         7%         74         28%           Marion         L         430         276         99         64%         23%         37         9%         9         3%         30         30%         1           Osceola         L         526         256         160         49%         30%         93         18%         16         6%         27         17%         5           Pasco         L         858         541         232         63%         27%         54         6%         36         7%         74         32%         3           Polk         L         982         457         386         47%         39%         106         11%         31         7%         55         14%           Saint Lucie         L         342         178         115         52%         34%         32         9%         6         3%  |   | 26  |  |   |   |  |  |  |                                      |                                     |                                      |                                     |          | L   |             |
| Manatee         L         547         232         268         42%         49%         29         5%         16         7%         74         28%           Marion         L         430         276         99         64%         23%         37         9%         9         3%         30         30%         1           Osceola         L         526         256         160         49%         30%         93         18%         16         6%         27         17%         5           Pasco         L         858         541         232         63%         27%         54         6%         36         7%         74         32%         3           Polk         L         982         457         386         47%         39%         106         11%         31         7%         55         14%         4           Saint Lucie         L         342         178         115         52%         34%         32         9%         6         3%         29         25%         14%         4           Sarasota         L         546         243         268         45%         49%         31         6% <td></td> <td>35</td> <td></td>   |   | 35  |  |   |   |  |  |  |                                      |                                     |                                      |                                     |          |     |             |
| Marion         L         430         276         99         64%         23%         37         9%         9         3%         30         30%         1           Osceola         L         526         256         160         49%         30%         93         18%         16         6%         27         17%         5           Pasco         L         858         541         232         63%         27%         54         6%         36         7%         74         32%         3           Polk         L         982         457         386         47%         39%         106         11%         31         7%         55         14%         4           Saint Lucie         L         342         178         115         52%         34%         32         9%         6         3%         29         25%         1           Sarasota         L         546         243         268         45%         49%         31         6%         33         14%         82         31%           Seminole         L         716         279         355         39%         50%         57         8%         22 </td <td></td> <td>8</td> <td></td> <td>i</td> <td></td>   |   | 8   |  |   |   |  |  |  |                                      |                                     |                                      |                                     |          | i   |             |
| Osceola         L         526         256         160         49%         30%         93         18%         16         6%         27         17%         5           Pasco         L         858         541         232         63%         27%         54         6%         36         7%         74         32%         3           Polk         L         982         457         386         47%         39%         106         11%         31         7%         55         14%           Saint Lucie         L         982         457         386         47%         39%         106         11%         31         7%         55         14%           Saint Lucie         L         342         178         115         52%         34%         32         9%         6         3%         29         25%         14%           Sarasota         L         546         243         268         45%         49%         31         6%         33         14%         82         31%           Seminole         L         716         279         355         39%         50%         57         8%         22         8%  |   | 16  |  |   |   |  |  |  |                                      |                                     |                                      |                                     |          | l   |             |
| Pasco         L         858         541         232         63%         27%         54         6%         36         7%         74         32%         3           Polk         L         982         457         386         47%         39%         106         11%         31         7%         55         14%         4           Saint Lucie         L         342         178         115         52%         34%         32         9%         6         3%         29         25%         14%         4           Sarasota         L         546         243         268         45%         49%         31         6%         33         14%         82         31%         1           Seminole         L         716         279         355         39%         50%         57         8%         22         8%         98         28%         2           Volusia         L         918         611         226         67%         25%         59         6%         46         8%         45         20%           Alachua         M         300         175         95         58%         32%         23         8%  |   | 57  |  |   | 0,0   | ,  |  |  |                                      |                                     |                                      |                                     |          | i i |             |
| Polk         L         982         457         386         47%         39%         106         11%         31         7%         55         14%         4           Saint Lucie         L         342         178         115         52%         34%         32         9%         6         3%         29         25%         1           Sarasota         L         546         243         268         45%         49%         31         6%         33         14%         82         31%         1           Seminole         L         716         279         355         39%         50%         57         8%         22         8%         98         28%         2         Volusia         L         918         611         226         67%         25%         59         6%         46         8%         45         20%         2         28%         22         8%         98         28%         2         2         8%         45         20%         2         2         8%         45         20%         2         2         8%         45         20%         2         2         8%         45         20%         2 <td< td=""><td></td><td>30</td><td></td><td></td><td></td><td></td><td></td><td></td><td></td><td></td><td></td><td></td><td></td><td>Ĺ</td><td></td></td<>   |   | 30  |  |   |   |  |  |  |                                      |                                     |                                      |                                     |          | Ĺ   |             |
| Sarasota         L         546         243         268         45%         49%         31         6%         33         14%         82         31%         1           Seminole         L         716         279         355         39%         50%         57         8%         22         8%         98         28%         2           Volusia         L         918         611         226         67%         25%         59         6%         46         8%         45         20%           Alachua         M         300         175         95         58%         32%         23         8%         8         5%         27         28%           Bay         M         391         218         139         56%         36%         27         7%         16         7%         54         39%         1           Clay         M         613         269         283         44%         46%         53         9%         36         13%         94         33%         2           Hernando         M         175         112         41         64%         23%         13         7%         1         1%  |   | 48  |  |   |   |  |  |  |                                      |                                     |                                      |                                     |          | L   |             |
| Seminole         L         716         279         355         39%         50%         57         8%         22         8%         98         28%         2           Volusia         L         918         611         226         67%         25%         59         6%         46         8%         45         20%         2           Alachua         M         300         175         95         58%         32%         23         8%         8         5%         27         28%           Bay         M         391         218         139         56%         36%         27         7%         16         7%         54         39%         1           Clay         M         613         269         283         44%         46%         53         9%         36         13%         94         33%         2           Hernando         M         175         112         41         64%         23%         13         7%         1         1%         18         44%           Leon         M         362         148         159         41%         44%         49         14%         15         10%   | 50%   | 16  | 25%  | 29  | 3%  | 6  | 9%   | 32   | 34%                                  | 52%                                 | 115                                  | 178                                 | 342      | L   | Saint Lucie |
| Volusia         L         918         611         226         67%         25%         59         6%         46         8%         45         20%         2           Alachua         M         300         175         95         58%         32%         23         8%         8         5%         27         28%           Bay         M         391         218         139         56%         36%         27         7%         16         7%         54         39%         1           Clay         M         613         269         283         44%         46%         53         9%         36         13%         94         33%         2           Hernando         M         175         112         41         64%         23%         13         7%         1         1%         18         44%           Leon         M         362         148         159         41%         44%         49         14%         15         10%         37         23%         2           Okaloosa         M         357         178         121         50%         34%         49         14%         35         20%   | 58%   | 18  | 31%  | 82  | 14%   | 33   | 6%   | 31   | 49%                                  | 45%                                 | 268                                  | 243                                 | 546      | L   | Sarasota    |
| Alachua         M         300         175         95         58%         32%         23         8%         8         5%         27         28%           Bay         M         391         218         139         56%         36%         27         7%         16         7%         54         39%         1           Clay         M         613         269         283         44%         46%         53         9%         36         13%         94         33%         2           Hernando         M         175         112         41         64%         23%         13         7%         1         1%         18         44%           Leon         M         362         148         159         41%         44%         49         14%         15         10%         37         23%         2           Okaloosa         M         357         178         121         50%         34%         49         14%         35         20%         45         37%         3           Saint Johns         M         444         278         128         63%         29%         30         7%         34         12% <td></td> <td>26</td> <td></td> <td></td> <td></td> <td>22</td> <td></td> <td></td> <td></td> <td></td> <td></td> <td></td> <td></td> <td>L</td> <td>Seminole</td>   |   | 26  |  |   |   | 22   |  |  |                                      |                                     |                                      |                                     |          | L   | Seminole    |
| Bay         M         391         218         139         56%         36%         27         7%         16         7%         54         39%         1           Clay         M         613         269         283         44%         46%         53         9%         36         13%         94         33%         2           Hernando         M         175         112         41         64%         23%         13         7%         1         1%         18         44%           Leon         M         362         148         159         41%         44%         49         14%         15         10%         37         23%         2           Okaloosa         M         357         178         121         50%         34%         49         14%         35         20%         45         37%         3           Saint Johns         M         444         278         128         63%         29%         30         7%         34         12%         72         56%         1           Santa Rosa         M         275         88         155         32%         56%         24         9%         12<  | 46%   | 27  | 20%  | 45  | 8%  | 46   | 6%   | 59   | 25%                                  | 67%                                 | 226                                  | 611                                 | 918      | L   | Volusia     |
| Bay         M         391         218         139         56%         36%         27         7%         16         7%         54         39%         1           Clay         M         613         269         283         44%         46%         53         9%         36         13%         94         33%         2           Hernando         M         175         112         41         64%         23%         13         7%         1         1%         18         44%           Leon         M         362         148         159         41%         44%         49         14%         15         10%         37         23%         2           Okaloosa         M         357         178         121         50%         34%         49         14%         35         20%         45         37%         3           Saint Johns         M         444         278         128         63%         29%         30         7%         34         12%         72         56%         1           Santa Rosa         M         275         88         155         32%         56%         24         9%         12<  | 39%   | 9   | 28%  | 27  | 5%  | 8  | 8%   | 23   | 32%                                  | 58%                                 | 95                                   | 175                                 | 300      | M   | Alachua     |
| Hernando         M         175         112         41         64%         23%         13         7%         1         1%         18         44%           Leon         M         362         148         159         41%         44%         49         14%         15         10%         37         23%         2           Okaloosa         M         357         178         121         50%         34%         49         14%         35         20%         45         37%         3           Saint Johns         M         444         278         128         63%         29%         30         7%         34         12%         72         56%         1           Santa Rosa         M         275         88         155         32%         56%         24         9%         12         14%         48         31%         1           Charlotte         MS         222         105         83         47%         37%         30         14%         16         15%         26         31%         2           Citrus         MS         153         103         35         67%         23%         14         9%  | 48%   | 13  | 39%  | 54  | 7%  | 16   | 7%   | 27   | 36%                                  | 56%                                 | 139                                  | 218                                 |          | М   | Bay         |
| Leon         M         362         148         159         41%         44%         49         14%         15         10%         37         23%         2           Okaloosa         M         357         178         121         50%         34%         49         14%         35         20%         45         37%         3           Saint Johns         M         444         278         128         63%         29%         30         7%         34         12%         72         56%         1           Santa Rosa         M         275         88         155         32%         56%         24         9%         12         14%         48         31%         1           Charlotte         MS         222         105         83         47%         37%         30         14%         16         15%         26         31%         2           Citrus         MS         153         103         35         67%         23%         14         9%         11         11%         14         40%           Columbia         MS         109         49         49         45%         45%         6         6%   | 55%   | 29  | 33%  | 94  | 13%   | 36   | 9%   | 53   | 46%                                  | 44%                                 | 283                                  | 269                                 | 613      | М   | Clay        |
| Okaloosa         M         357         178         121         50%         34%         49         14%         35         20%         45         37%         3           Saint Johns         M         444         278         128         63%         29%         30         7%         34         12%         72         56%         1           Santa Rosa         M         275         88         155         32%         56%         24         9%         12         14%         48         31%         1           Charlotte         MS         222         105         83         47%         37%         30         14%         16         15%         26         31%         2           Citrus         MS         153         103         35         67%         23%         14         9%         11         11%         14         40%           Columbia         MS         109         49         49         45%         45%         6         6%         3         6%         12         24%   | 0170  | 4   |  |   |   |  |  |  | 23%                                  | 64%                                 |                                      |                                     | 175      |     | Hernando    |
| Saint Johns         M         444         278         128         63%         29%         30         7%         34         12%         72         56%         1           Santa Rosa         M         275         88         155         32%         56%         24         9%         12         14%         48         31%         1           Charlotte         MS         222         105         83         47%         37%         30         14%         16         15%         26         31%         2           Citrus         MS         153         103         35         67%         23%         14         9%         11         11%         14         40%           Columbia         MS         109         49         49         45%         45%         6         6%         3         6%         12         24%   |   | 29  |  |   |   |  |  |  |                                      |                                     |                                      |                                     |          |     |             |
| Santa Rosa         M         275         88         155         32%         56%         24         9%         12         14%         48         31%         1           Charlotte         MS         222         105         83         47%         37%         30         14%         16         15%         26         31%         2           Citrus         MS         153         103         35         67%         23%         14         9%         11         11%         14         40%           Columbia         MS         109         49         49         45%         45%         6         6%         3         6%         12         24%   |   | 38  |  |   |   |  |  |  |                                      |                                     |                                      |                                     |          |     |             |
| Charlotte         MS         222         105         83         47%         37%         30         14%         16         15%         26         31%         2           Citrus         MS         153         103         35         67%         23%         14         9%         11         11%         14         40%           Columbia         MS         109         49         49         45%         45%         6         6%         3         6%         12         24%   |   | 12  |  |   |   |  |  |  |                                      |                                     |                                      |                                     |          |     |             |
| Citrus         MS         153         103         35         67%         23%         14         9%         11         11%         14         40%           Columbia         MS         109         49         49         45%         45%         6         6%         3         6%         12         24%  |   | 14  |  |   |   |  |  |  |                                      |                                     |                                      |                                     |          |     |             |
| Columbia MS 109 49 49 45% 45% 6 6% 3 6% 12 24%   |   | 25  |  |   |   |  |  |  |                                      |                                     |                                      |                                     |          |     |             |
|  |   | 6   |  |   |   |  |  |  |                                      |                                     |                                      |                                     |          |     |             |
| TELORIOR T MS T 1601 1001 700 4021 25021 41 7071 101 0071 01 2007  |   | 3   |  |   |   |  |  |  |                                      |                                     |                                      |                                     |          |     |             |
|  |   | 3   | 20%  | 8   |   | 10   |  | 6  | 25%                                  | 68%                                 | 40                                   | 109                                 | 160      | MS  | Flagler     |
| Hendry MS 65 23 33 35% 51% 8 12% 2 9% 6 18%  | 0070  | 4   |  | ŭ   |   |  |  |  |                                      |                                     |                                      |                                     |          |     |             |
| Highlands         MS         167         114         31         68%         19%         18         11%         9         8%         16         52%           Indian River         MS         228         69         131         30%         57%         20         9%         5         7%         27         21%  |   | 8   |  |   |   | ,  |  |  |                                      |                                     |                                      |                                     |          |     |             |
| Indian River         MS         228         69         131         30%         57%         20         9%         5         7%         27         21%           Martin         MS         230         142         68         62%         30%         13         6%         21         15%         37         54%  | 1070  | 9   |  | 27  |   |  |  |  |                                      |                                     |                                      |                                     |          |     |             |
| Martin   MS   23U   142   68   62%   30%   13   6%   21   15%   37   54%   |   | 5   |  |   |   |  |  |  |                                      |                                     |                                      |                                     |          |     |             |
| Nassau MS 127 98 24 77% 19% 5 4% 21 21% 12 50%   |   | 2   |  |   |   |  |  |  |                                      |                                     |                                      |                                     |          |     |             |
|  |   | 12  |  |   |   |  |  |  |                                      |                                     |                                      |                                     |          |     |             |
| Sumter   MS   104   76   19   73%   18%   8   8%   6   8%   12   63%   | 38%   | 3   |  | -   |   | ŭ  |  |  |                                      |                                     |                                      |                                     |          |     |             |
| Walton MS 81 42 34 52% 42% 4 5% 3 7% 10 29%  |   | 3   |  |   |   |  |  |  |                                      |                                     |                                      |                                     |          |     |             |
| FLVS MS 15 8 7 53% 47% 0 0% 3 38% 4 57%  |   | 0   |  |   |   | 3  |  |  |                                      |                                     |                                      |                                     |          |     |             |
| Baker S 46 28 12 61% 26% 6 13% 3 11% 7 55%   |   | 3   |  | 7   |   | 3  |  |  |                                      |                                     | 12                                   |                                     |          |     |             |
| Bradford S 63 18 39 29% 62% 5 8% 0 0% 11 28%   |   | 3   |  | 11  | 0%  | 0  |  |  |                                      |                                     |                                      |                                     |          |     |             |

#### FSA, End of Course, and FSAA 2016 Participation and Performance Grade 5 Reading

|                    |        |          |              |              |              |              | # Participated |                |                | % Taking   |              | % Taking   |             |             |
|--------------------|--------|----------|--------------|--------------|--------------|--------------|----------------|----------------|----------------|------------|--------------|------------|-------------|-------------|
|                    |        |          |              |              |              |              | in Florida     | % Participated | # Taking FSA   | FSA w/     | # Taking FSA | FSA w/o    | # Taking    | % Taking    |
|                    |        |          | #            | #            | %            | %            | Standards      | in Florida     | w/ Accomm      | Accomm     | w/o Accomm   | Accomm     | FSAA Who    | FSAA Who    |
|                    |        |          | Participated | Participated | Participated | Participated | Alternate      | Standards      | Who Scored     | Who Scored | Who Scored   | Who Scored | Scored at   | Scored at   |
|                    |        | Number   | in FSA w/    | in FSA w/o   | in FSA w/    | in FSA w/o   | Assessment     | Alternate      | at Level 3 and | at Level 3 | at Level 3   | at Level 3 | Level 3 and | Level 3 and |
| District           | Size   | Enrolled | Accomm       | Accomm       | Accomm       | Accomm       | (FSAA)         | Assessment     | Above          | and Above  | and Above    | and Above  | Above       | Above       |
| Calhoun            | S      | 35       | 21           | 10           | 60%          | 29%          | , ,            | 9%             | 5              | 24%        | 4            | 40%        | 2           | 67%         |
| DeSoto             | S      | 41       | 10           | 26           |              | 63%          | 5              | 12%            | 0              | 0%         | 3            | 12%        | 3           | 60%         |
| Dixie              | S      | 29       | 11           | 15           |              | 52%          | 1              | 3%             | 1              | 9%         | 8            | 53%        | 1           | 100%        |
| Franklin           | S      | 12       | 5            | 4            | 42%          | 33%          | 0              | 0%             | 0              | 0%         | 0            | 0%         | 0           | 0%          |
| Gadsden            | S      | 76       | 21           | 44           | 28%          | 58%          | 9              | 12%            | 2              | 10%        | 7            | 16%        | 4           | 44%         |
| Gilchrist          | S      | 26       | 19           | 5            | 73%          | 19%          | 2              | 8%             | 4              | 21%        | 2            | 40%        | 1           | 50%         |
| Glades             | S      | 27       | 18           | 3            |              | 11%          | 6              |                | 2              | 11%        | 0            | 0%         | 6           | 100%        |
| Gulf               | S      | 29       | 17           | 8            |              | 28%          | 2              | 7%             | 1              | 6%         | 2            | 25%        | 2           | 100%        |
| Hamilton           | S      | 11       | 6            | 3            |              | 27%          | 1              | 9%             | 0              | 0,0        | 1            | 33%        | 0           | 0%          |
| Hardee             | S      | 78       | 56           | 13           | 72%          | 17%          | 8              |                | 3              | 5%         | 7            | 54%        | 4           | 50%         |
| Holmes             | S      | 49       | 21           | 24           | 43%          | 49%          | 3              | 6%             | 2              | 10%        | 4            | 17%        | 3           | 100%        |
| Jackson            | S      | 81       | 24           | 40           | 30%          | 49%          | 14             | 17%            | 2              | 8%         | 11           | 28%        | 7           | 50%         |
| Jefferson          | S      | *        | *            | *            | *            | *            | *              | *              | *              | *          | *            | *          | *           | *           |
| Lafayette          | S      | 17       | 13           | 1            | 76%          | 6%           | 3              | 18%            | 1              | 8%         | 1            | 100%       | 0           | 0%          |
| Levy               | S      | 72       | 30           | 30           | 42%          | 42%          | 5              | 7%             | 4              | 13%        | 5            | 17%        | 4           | 80%         |
| Liberty            | S      | *        | *            | *            | *            | *            | *              | *              | *              | *          | *            | *          | *           | *           |
| Madison            | S      | 38       | 0            | 37           | 0%           | 97%          | 1              | 3%             | 0              | 0%         | 2            | 5%         | 0           | 0%          |
| Okeechobee         | S      | 141      | 5            | 126          |              | 89%          | 1              | 5%             | 1              | 20%        | 17           | 13%        | 5           | 71%         |
| Lake Wales         | S      | 42       | 20           | 18           | 48%          | 43%          | 3              | 7%             | 2              | 10%        | 1            | 6%         | 0           | 0%          |
| Suwannee           | S      | 53       | 39           | 5            |              | 9%           | 6              |                | 3              | 8%         | 0            |            | 4           | 67%         |
| Taylor             | S      | 36       | 0            | 32           |              | 89%          | 4              | 11%            | 0              | 0%         | 10           | 31%        | 4           | 100%        |
| Union              | S<br>S | 31       | 26           | 3            |              | 10%          |                | 6%             | 6              | 23%        | 12           | 33%        |             | 100%        |
| Wakulla            | -      | 62       | 38           | 21           | 61%          | 34%          | 1              | 2%             | 5              | 13%        | 13           | 62%        | 1           | 100%        |
| Washington<br>FSDB | S<br>S | 49       | 33           | 12           | 67%          | 24%          | 4              | 8%             | 1              | 3%<br>9%   | 0            | 17%        | 2           | 50%<br>33%  |
|                    |        | 35       | 32           | 0            | 91%          | 0%           | 3              | 9%             | 3              | 9%         |              | 0%         |             | 33%         |
| Wash Special       | S<br>S | 20       | 10           | ,            | 65%          | 30%          | 1              | 5%             | 2              | 15%        | г            | 83%        | 1           | 100%        |
| FAU<br>FSU         | S      | 17       | 13           | 6<br>14      | 18%          | 82%          | 1              | 0%             | 2              | 67%        | 5            | 29%        | 1           | 0%          |
| FAMU               | S      | 17       | 3            | 14           | 18%          | 02%          | U              | 10%            |                | 0/%        | 4            | 29%        | U           | U%<br>*     |
| UF                 | S      | *        | *            | *            | *            | *            | *              | *              | *              | *          | *            | *          | *           | *           |
|                    | J      |          |              |              |              |              |                |                |                |            |              |            |             |             |
| State              |        | 29,972   | 13,975       | 12,359       | 47%          | 41%          | 2,859          | 10%            | 1,435          | 10%        | 3,145        | 25%        | 1,504       | 53%         |

#### FSA, End of Course, and FSAA 2016 Participation and Performance Grade 6 Reading

| District                | Size     | Number<br>Enrolled | #<br>Participated<br>in FSA w/<br>Accomm | #<br>Participated<br>in FSA w/o<br>Accomm | %<br>Participated<br>in FSA w/<br>Accomm | %<br>Participated<br>in FSA w/o<br>Accomm | # Participated<br>in Florida<br>Standards<br>Alternate<br>Assessment<br>(FSAA) | % Participated in Florida Standards Alternate Assessment | # Taking FSA<br>w/ Accomm<br>Who Scored<br>at Level 3<br>and Above | % Taking<br>FSA w/<br>Accomm<br>Who Scored<br>at Level 3<br>and Above | w/o Accomm | % Taking FSA<br>w/o Accomm<br>Who Scored at<br>Level 3 and<br>Above | # Taking FSAA<br>Who Scored at<br>Level 3 and<br>Above | % Taking<br>FSAA Who<br>Scored at<br>Level 3 and<br>Above |
|-------------------------|----------|--------------------|--|---|--|---|--|--|--|---|------------|---|--|---|
| Broward                 | VL       | 2,610              | 494                                      | 1,792                                     | 19%                                      | 69%                                       | 223  | 9%   | 76   |   | 380        | 21%   | 108  | 48%   |
| Dade                    | VL       | 2,716              | 872                                      | 1,388                                     | 32%                                      | 51%                                       | 327  | 12%  | 125  |   | 282        | 20%   | 159  | 49%   |
| Duval                   | VL       | 1,226              | 129                                      | 849                                       | 11%                                      | 69%                                       | 170  | 14%  | 13   |   | 149        |   | 104  | 61%   |
| Hillsborough            | VL       | 2,202              | 451                                      | 1,419                                     | 20%                                      | 64%                                       | 214  | 10%  | 47   |   | 208        | 15%   | 112  | 52%   |
| Orange                  | VL       | 1,608              | 565                                      | 789                                       | 35%                                      | 49%                                       | 166  | 10%  | 52   |   | 139        |   | 74   | 45%   |
| Palm Beach              | VL       | 2,292              | 1,179                                    | 827                                       | 51%                                      | 36%                                       | 195  | 9%   | 176  |   | 192        | 23%   | 91   | 47%   |
| Pinellas                | VL       | 814                | 249                                      | 405                                       | 31%                                      | 50%                                       | 92   | 11%  | 13   | 5%  | 64         | 16%   | 51   | 55%   |
| Brevard                 | L        | 915                | 356                                      | 447                                       | 39%                                      | 49%                                       | 84   | 9%   | 27   | 8%  | 142        | 32%   | 39   | 46%   |
| Collier                 | L        | 468                | 252                                      | 151                                       | 54%                                      | 32%                                       | 55   | 12%  | 15   | 6%  | 36         | 24%   | 30   | 55%   |
| Escambia                | L        | 430                | 190                                      | 166                                       | 44%                                      | 39%                                       | 51   | 12%  | 9  | 5%  | 34         |   | 21   | 41%   |
| Lake                    | L        | 470                | 173                                      | 214                                       | 37%                                      | 46%                                       | 48   | 10%  | 10   |   | 33         |   | 21   | 44%   |
| Lee                     | L        | 803                | 333                                      | 335                                       | 41%                                      | 42%                                       | 70   | 9%   | 27   |   | 53         |   | 27   | 39%   |
| Manatee                 | L        | 476                | 174                                      | 236                                       | 37%                                      | 50%                                       | 26   | 5%   | 10   |   | 33         | 14%   | 11   | 42%   |
| Marion                  | L        | 443                | 173                                      | 185                                       | 39%                                      | 42%                                       | 54   | 12%  | 5  |   | 24         |   | 23   | 43%   |
| Osceola                 | L        | 493                | 105                                      | 282                                       | 21%                                      | 57%                                       | 77   | 16%  | 11   |   | 29         |   | 26   | 34%   |
| Pasco                   | L        | 800                | 375                                      | 281                                       | 47%                                      | 35%                                       | 92   | 12%  | 30   |   | 58         |   | 48   | 52%   |
| Polk                    | L        | 980                | 287                                      | 544                                       | 29%                                      | 56%                                       | 101  | 10%  | 13   |   | 60         |   | 46   | 46%   |
| Saint Lucie             | <u> </u> | 328                | 198<br>227                               | 81<br>196                                 | 60%                                      | 25%<br>41%                                | 33<br>40   | 10%  | 32   |   | 24<br>63   | 30%<br>32%  | 14   | 42%<br>53%  |
| Sarasota<br>Seminole    | <u> </u> | 478<br>693         | 101                                      | 196<br>496                                | 47%<br>15%                               | 72%                                       | 61   | 8%<br>9%   | 4  |   | 76         |   | 21<br>31   | 53%   |
| Volusia                 | <u> </u> | 860                | 142                                      | 601                                       | 17%                                      | 70%                                       | 70   | 8%   | 10   |   | 63         |   | 50   | 71%   |
|                         |          |                    |  |   |  |   |  |  |  |   |            |   |  |   |
| Alachua                 | M        | 253                | 124                                      | 86  | 49%                                      | 34%                                       | 23   | 9%   | 3  |   | 11         |   | 8  |   |
| Bay                     | M        | 330                | 175                                      | 114                                       | 53%                                      | 35%                                       | 28   | 8%   | 12   |   | 29         |   | 18   | 64%   |
| Clay                    | M        | 504                | 260                                      | 193                                       | 52%                                      | 38%                                       | 40   | 8%   | 47   |   | 70         |   | 23   | 58%   |
| Hernando                | M        | 169<br>339         | 126<br>94                                | 22<br>201                                 | 75%<br>28%                               | 13%<br>59%                                | 14<br>30   | 8%<br>9%   | 9  |   | 6<br>37    |   | 10<br>14   | 71%<br>47%  |
| Leon                    | M        | 356                | 128                                      | 155                                       | 36%                                      | 59%<br>44%                                | 52   | 9%<br>15%  | 23   |   | 40         |   | 36   | 69%   |
| Okaloosa<br>Saint Johns | M        | 452                | 243                                      | 160                                       | 54%                                      | 35%                                       | 34   | 8%   | 34   |   | 59         |   | 16   | 47%   |
| Santa Rosa              | M        | 271                | 83                                       | 142                                       | 31%                                      | 52%                                       | 42   | 15%  | 11   |   | 35         |   | 35   | 83%   |
|                         |          |                    |  |   |  |   |  |  |  |   |            |   |  |   |
| Charlotte               | MS       | 233                | 8  | 190                                       | 3%                                       | 82%                                       | 31   | 13%  | 1  |   | 17         |   | 24   | 77%   |
| Columbia                | MS<br>MS | 127<br>119         | 87<br>27                                 | 14<br>67                                  | 69%                                      | 11%<br>56%                                | 17   | 13%<br>12%   | 4  | 0,0   | 12         |   | 4  | 41%<br>29%  |
| Columbia<br>Flagler     | MS       | 138                | 73                                       | 51  | 23%<br>53%                               | 37%                                       | 14<br>6  | 12%<br>4%  | 2  |   | 12         | 14%   | 4  | 29%<br>17%  |
| Hendry                  | MS       | 88                 | 1  | 78  | 1%                                       | 89%                                       | 5  | 6%   | 0  |   | 7          |   | 1  | 20%   |
| Highlands               | MS       | 135                | 92                                       | 24  | 68%                                      | 18%                                       | 14   | 10%  | 6  |   | 10         |   | 6  | 43%   |
| Indian River            | MS       | 192                | 102                                      | 64  | 53%                                      | 33%                                       | 16   | 8%   | 6  |   | 15         |   | 12   | 75%   |
| Martin                  | MS       | 232                | 83                                       | 112                                       | 36%                                      | 48%                                       | 23   | 10%  | 7  |   | 28         |   | 13   | 57%   |
| Monroe                  | MS       | 107                | 74                                       | 25  | 69%                                      | 23%                                       | 6  | 6%   | 8  |   | 4          |   | 5  | 83%   |
| Nassau                  | MS       | 124                | 65                                       | 39  | 52%                                      | 31%                                       | 15   | 12%  | 3  |   | 9          |   | 6  | 40%   |
| Putnam                  | MS       | 133                | 19                                       | 88  | 14%                                      | 66%                                       | 20   | 15%  | 0  |   | 8          |   | 15   | 75%   |
| Sumter                  | MS       | 116                | 74                                       | 29  | 64%                                      | 25%                                       | 5  | 4%   | 5  |   | 19         |   | 3  | 60%   |
| Walton                  | MS       | 52                 | 10                                       | 35  | 19%                                      | 67%                                       | 4  | 8%   | 0  | 0%  | 5          | 14%   | 2  | 50%   |
| FLVS                    | MS       | 14                 | 9  | 5   | 64%                                      | 36%                                       | 0  | 0%   | 5  |   | 3          | 60%   | 0  | 0%  |
| Baker                   | S        | 38                 | 26                                       | 3   | 68%                                      | 8%  | 5  | 13%  | 1  | 4%  | 1          | 33%   | 5  | 100%  |
| Bradford                | S        | 39                 | 18                                       | 12  | 46%                                      | 31%                                       | 6  | 15%  | 0  |   | 2          | 17%   | 5  | 83%   |
| Calhoun                 | S        | 36                 | 26                                       | 3   | 72%                                      | 8%  | 6  | 17%  | 3  | 12%   | 2          | 67%   | 4  | 67%   |

#### FSA, End of Course, and FSAA 2016 Participation and Performance Grade 6 Reading

| District     | Size | Number<br>Enrolled | # Participated in FSA w/ Accomm | # Participated in FSA w/o Accomm | % Participated in FSA w/ Accomm | % Participated in FSA w/o Accomm | # Participated<br>in Florida<br>Standards<br>Alternate<br>Assessment<br>(FSAA) | % Participated in Florida Standards Alternate Assessment | # Taking FSA<br>w/ Accomm<br>Who Scored<br>at Level 3<br>and Above | Accomm | w/o Accomm | % Taking FSA<br>w/o Accomm<br>Who Scored at<br>Level 3 and<br>Above |       | % Taking<br>FSAA Who<br>Scored at<br>Level 3 and<br>Aboye |
|--------------|------|--------------------|---------------------------------|----------------------------------|---------------------------------|----------------------------------|--|--|--|--------|------------|---|-------|---|
| DeSoto       | S    | 53                 | 47                              | 1                                | 89%                             | 2%                               | Δ  | 8%   |  |        | 0          |   | 1     | 25%   |
| Dixie        | S    | 40                 | 33                              | 3                                | 83%                             | 8%                               | 4  | 10%  | 8  |        | 0          | 0,0   | 1     | 100%  |
| Franklin     | S    | 24                 | 13                              | 8                                | 54%                             | 33%                              | 3  |  |  | 8%     | 0          |   | 1     | 33%   |
| Gadsden      | S    | 66                 | 0                               | 53                               | 0%                              | 80%                              | 11   | 17%  | 0  |        | 8          |   | 9     |   |
| Gilchrist    | S    | 20                 | 12                              | 4                                | 60%                             | 20%                              | 2  | 10%  | 2  |        | 3          |   | 1     | 50%   |
| Glades       | S    | 29                 | 27                              | 1                                | 93%                             | 3%                               | 0  | 0%   |  | 26%    | 1          | 100%  | 0     |   |
| Gulf         | S    | 20                 | 14                              | 3                                | 70%                             | 15%                              | 1  | 5%   |  | 7%     | 1          | 33%   | 1     | 100%  |
| Hamilton     | S    | 16                 | 9                               | 3                                | 56%                             | 19%                              | 4  | 25%  |  |        | 0          |   | 0     |   |
| Hardee       | S    | 61                 | 43                              | 9                                | 70%                             | 15%                              | 7  | 11%  |  | 2%     | 2          |   | 5     |   |
| Holmes       | Š    | 42                 | 16                              | 21                               | 38%                             | 50%                              | 3  | 7%   | 2  |        | 4          |   | 0     |   |
| Jackson      | S    | 75                 | 41                              | 16                               | 55%                             | 21%                              | 14   | 19%  | 4  | 10%    | 9          | 56%   | 10    |   |
| Jefferson    | S    | *                  | *                               | *                                | *                               | *                                | *  | *  | *  | *      | *          | *   | *     | *   |
| Lafayette    | S    | 14                 | 12                              | 0                                | 86%                             | 0%                               | 2  | 14%  | 1  | 8%     | 0          | 0%  | 1     | 50%   |
| Levy         | S    | 78                 | 52                              | 17                               | 67%                             | 22%                              | 4  | 5%   | 2  | 4%     | 6          | 35%   | 3     | 75%   |
| Liberty      | S    | 19                 | 7                               | 5                                | 37%                             | 26%                              | 5  | 26%  | 0  | 0%     | 1          | 20%   | 3     | 60%   |
| Madison      | S    | 21                 | 0                               | 19                               | 0%                              | 90%                              | 2  | 10%  | 0  | 0%     | 1          | 5%  | 2     | 100%  |
| Okeechobee   | S    | 116                | 77                              | 26                               | 66%                             | 22%                              | 3  | 3%   | 6  | 8%     | 5          | 19%   | 0     | 0%  |
| Lake Wales   | S    | 10                 | 0                               | 10                               | 0%                              | 100%                             | 0  | 0%   |  | 0%     | 0          | 0%  | 0     | 70  |
| Suwannee     | S    | 66                 | 34                              | 25                               | 52%                             | 38%                              | 6  | 9%   | 1  | 3%     | 4          | 16%   | 4     | 67%   |
| Taylor       | S    | 37                 | 17                              | 6                                | 46%                             | 16%                              | 8  | 22%  | 2  | 12%    | 3          | 0070  | 5     | 63%   |
| Union        | S    | 30                 | 24                              | 2                                | 80%                             | 7%                               | 3  | 10%  | 2  | 8%     | 1          | 50%   | 2     | 67%   |
| Wakulla      | S    | 49                 | 33                              | 7                                | 67%                             | 14%                              | 8  | 16%  | 7  | 21%    | 5          | 7170  | 6     | 75%   |
| Washington   | S    | 58                 | 36                              | 12                               | 62%                             | 21%                              | 4  | 7%   | 2  | 6%     | 2          | 17%   | 3     | 75%   |
| FSDB         | S    | 41                 | 36                              | 0                                | 88%                             | 0%                               | 4  | 10%  | 5  | 14%    | 0          | 0%  | 1     | 25%   |
| Wash Special | S    | *                  | *                               | *                                | *                               | *                                | *  | *  | *  | *      | *          | *   | *     | *   |
| FAU          | S    | 22                 | 11                              | 8                                | 50%                             | 36%                              | 3  | 14%  | 2  |        | 6          | , 0, 0  | 2     | 67%   |
| FSU          | S    | 12                 | 6                               | 6                                | 50%                             | 50%                              | 0  | 0%   | 2  | 33%    | 2          | 33%   | 0     | 0%  |
| FAMU         | S    | *                  | *                               | *                                | *                               | *                                | *  | *  | *  | *      | *          | *   | *     | *   |
| UF           | S    | *                  | *                               | *                                | *                               | *                                | *  | *  | *  | *      | *          | *   | *     | *   |
| State        |      | 27,785             | 9,659                           | 13,897                           | 35%                             | 50%                              | 2,811  | 10%  | 977  | 10%    | 2,649      | 19%   | 1,445 | 51%   |

#### FSA, End of Course, and FSAA 2016 Participation and Performance Grade 7 Reading

| District     | Size     | Number<br>Enrolled | #<br>Participated<br>in FSA w/<br>Accomm | #<br>Participated<br>in FSA w/o<br>Accomm | %<br>Participated<br>in FSA w/<br>Accomm | %<br>Participated<br>in FSA w/o<br>Accomm | # Participated<br>in Florida<br>Standards<br>Alternate<br>Assessment<br>(FSAA) | % Participated in Florida Standards Alternate Assessment | # Taking FSA<br>w/ Accomm<br>Who Scored<br>at Level 3<br>and Above | % Taking<br>FSA w/<br>Accomm<br>Who Scored<br>at Level 3<br>and Above | w/o Accomm | % Taking FSA<br>w/o Accomm<br>Who Scored at<br>Level 3 and<br>Above | # Taking FSAA<br>Who Scored at<br>Level 3 and<br>Above | % Taking<br>FSAA Who<br>Scored at<br>Level 3 and<br>Above |
|--------------|----------|--------------------|--|---|--|---|--|--|--|---|------------|---|--|---|
| Broward      | VL       | 2,354              | 400                                      | 1,633                                     | 17%                                      | 69%                                       | 192  | 8%   | 43   |   |            | 19%   | 86   | 45%   |
| Dade         | VL       | 2,696              | 553                                      | 1,685                                     | 21%                                      | 63%                                       | 326  | 12%  | 87   | 0   | 274        | 16%   | 181  | 56%   |
| Duval        | VL       | 1,095              | 88                                       | 746                                       | 8%                                       | 68%                                       | 173  | 16%  | 6  | 0   |            |   | 91   | 53%   |
| Hillsborough | VL       | 1,619              | 278                                      | 996                                       | 17%                                      | 62%                                       | 238  | 15%  | 16   |   | 131        | 13%   | 129  | 54%   |
| Orange       | VL       | 1,562              | 381                                      | 895                                       | 24%                                      | 57%                                       | 188  | 12%  | 26   |   |            | 13%   | 74   | 39%   |
| Palm Beach   | VL       | 2,149              | 1,076                                    | 743                                       | 50%                                      | 35%                                       | 219  | 10%  | 118  |   |            | 23%   | 101  | 46%   |
| Pinellas     | VL       | 792                | 201                                      | 401                                       | 25%                                      | 51%                                       | 100  | 13%  | 7  | 0   | 58         | 14%   | 53   | 53%   |
| Brevard      | L        | 734                | 186                                      | 435                                       | 25%                                      | 59%                                       | 54   | 7%   | 5  | 0   | 82         | 19%   | 25   | 46%   |
| Collier      | L        | 481                | 239                                      | 183                                       | 50%                                      | 38%                                       | 50   | 10%  | 16   | 0   | 37         | 20%   | 30   | 60%   |
| Escambia     | L        | 413                | 150                                      | 187                                       | 36%                                      | 45%                                       | 50   | 12%  | 8  | 0   | 26         | 14%   | 25   | 50%   |
| Lake         | L        | 468                | 190                                      | 205                                       | 41%                                      | 44%                                       | 46   | 10%  | 2  | 0   | 30         | 15%   | 25   | 54%   |
| Lee          | L        | 848                | 346                                      | 370                                       | 41%                                      | 44%                                       | 78   | 9%   | 22   | 0   | 67         | 18%   | 33   | 42%   |
| Manatee      | L        | 485                | 146                                      | 275                                       | 30%                                      | 57%                                       | 34   | 7%   | 11   | 0   |            |   | 14   | 41%   |
| Marion       | L        | 461                | 164                                      | 205                                       | 36%                                      | 44%                                       | 50   | 11%  | 6  | 0   |            |   | 25   | 50%   |
| Osceola      | L        | 442                | 85                                       | 253                                       | 19%                                      | 57%                                       | 74   | 17%  | 6  |   |            |   | 30   | 41%   |
| Pasco        | L        | 814                | 365                                      | 309                                       | 45%                                      | 38%                                       | 83   | 10%  | 30   |   | 00         |   | 53   | 64%   |
| Polk         | L        | 850                | 182                                      | 500                                       | 21%                                      | 59%                                       | 96   | 11%  | 6  |   |            |   | 42   | 44%   |
| Saint Lucie  | L        | 319                | 158                                      | 104                                       | 50%                                      | 33%                                       | 41   | 13%  | 7  | v   |            | 26%   | 29   | 71%   |
| Sarasota     | L        | 529                | 163                                      | 293                                       | 31%                                      | 55%                                       | 55   | 10%  | 16   |   |            |   | 33   | 60%   |
| Seminole     | <u>L</u> | 613                | 97                                       | 421                                       | 16%                                      | 69%                                       | 66   | 11%  | 18   |   |            |   | 35   | 53%   |
| Volusia      | L        | 777                | 125                                      | 544                                       | 16%                                      | 70%                                       | 68   | 9%   | 8  | 0   | 55         | 10%   | 37   | 54%   |
| Alachua      | M        | 301                | 125                                      | 126                                       | 42%                                      | 42%                                       | 32   | 11%  | 2  | 0   | 16         | 13%   | 9  | 28%   |
| Bay          | M        | 327                | 140                                      | 133                                       | 43%                                      | 41%                                       | 39   | 12%  | 13   | 0   | 28         | 21%   | 29   | 74%   |
| Clay         | M        | 533                | 221                                      | 229                                       | 41%                                      | 43%                                       | 53   | 10%  | 28   | 0   | 53         |   | 34   | 64%   |
| Hernando     | M        | 153                | 76                                       | 40  | 50%                                      | 26%                                       | 22   | 14%  | 6  |   |            |   | 7  | 32%   |
| Leon         | M        | 308                | 69                                       | 185                                       | 22%                                      | 60%                                       | 43   | 14%  | 4  | v   | 39         |   | 20   | 47%   |
| Okaloosa     | M        | 299                | 70                                       | 177                                       | 23%                                      | 59%                                       | 40   | 13%  | 12   |   |            |   | 29   | 73%   |
| Saint Johns  | M        | 375                | 185                                      | 149                                       | 49%                                      | 40%                                       | 22   | 6%   | 19   |   |            |   | 9  | 41%   |
| Santa Rosa   | M        | 228                | 59                                       | 129                                       | 26%                                      | 57%                                       | 35   | 15%  | 7  | 0   | 26         | 20%   | 23   | 66%   |
| Charlotte    | MS       | 208                | 36                                       | 140                                       | 17%                                      | 67%                                       | 25   | 12%  | 3  | 0   | 17         | 12%   | 19   | 76%   |
| Citrus       | MS       | 132                | 84                                       | 24  | 64%                                      | 18%                                       | 20   | 15%  | 2  |   |            |   | 15   | 75%   |
| Columbia     | MS       | 105                | 22                                       | 68  | 21%                                      | 65%                                       | 10   | 10%  | 0  | 0   | 6          |   | 4  | 40%   |
| Flagler      | MS       | 151                | 54                                       | 72  | 36%                                      | 48%                                       | 15   | 10%  | 3  | 0   |            | 10%   | 2  | 13%   |
| Hendry       | MS       | 78                 | 3  | 63  | 4%                                       | 81%                                       | 6  | 8%   | 0  | 0   | 4          |   | 1  | 17%   |
| Highlands    | MS       | 111                | 75                                       | 15  | 68%                                      | 14%                                       | 15   | 14%  | 4  | 0   | 4          |   | 9  | 60%   |
| Indian River | MS       | 187                | 101                                      | 58  | 54%                                      | 31%                                       | 17   | 9%   | 3  | 0   |            | 24%   | 9  | 53%   |
| Martin       | MS       | 181                | 42                                       | 117                                       | 23%                                      | 65%                                       | 12   | 7%   | 6  |   |            |   | 7  | 58%   |
| Monroe       | MS       | 104                | 72                                       | 18  | 69%                                      | 17%                                       | 7  | 7%   | 17   | 0   |            |   | 2  | 29%   |
| Nassau       | MS       | 123                | 49                                       | 54  | 40%                                      | 44%                                       | 15   | 12%  | 8  |   |            |   | 10   | 67%   |
| Putnam       | MS       | 132                | 14                                       | 83  | 11%                                      | 63%                                       | 31   | 23%  | 0  |   | -          |   | 21   | 68%   |
| Sumter       | MS       | 78                 | 58                                       | 10  | 74%                                      | 13%                                       | 9  | 12%  | 3  |   |            | 1070  | 5  | 56%   |
| Walton       | MS       | 65                 | 8  | 37  | 12%                                      | 57%                                       | 12   | 18%  | 2  |   |            | 5%  | 9  | 75%   |
| FLVS         | MS       | 45                 | 28                                       | 14  | 62%                                      | 31%                                       | 0  | 0%   | 7  | 0   |            | 64%   | 0  | %   |
| Baker        | S        | 36                 | 14                                       | 14  | 39%                                      | 39%                                       | 3  | 8%   | 1  | 0   | ·          | 36%   | 3  | 0%  |
| Bradford     | S        | 34                 | 6  | 24  | 18%                                      | 71%                                       | 2  | 6%   | 0  |   | ŭ          | 0,0   | 2  | 100%  |
| Calhoun      | S        | 18                 | 14                                       | 2   | 78%                                      | 11%                                       | 2  | 11%  | 3  | 0   | 1          | 50%   | 1  | 50%   |

#### FSA, End of Course, and FSAA 2016 Participation and Performance Grade 7 Reading

|              |      |          | #<br>Participated | #<br>Participated | %<br>Participated | %<br>Participated | # Participated<br>in Florida<br>Standards<br>Alternate | %<br>Participated<br>in Florida<br>Standards | # Taking FSA<br>w/ Accomm<br>Who Scored | Accomm     | w/o Accomm  | % Taking FSA<br>w/o Accomm<br>Who Scored at | # Taking FSAA<br>Who Scored at | % Taking<br>FSAA Who<br>Scored at |
|--------------|------|----------|-------------------|-------------------|-------------------|-------------------|--|--|---|------------|-------------|---|--------------------------------|-----------------------------------|
|              |      | Number   | in FSA w/         | in FSA w/o        | in FSA w/         | in FSA w/o        | Assessment   | Alternate                                    | at Level 3                              | at Level 3 | Level 3 and | Level 3 and                                 | Level 3 and                    | Level 3 and                       |
| District     | Size | Enrolled | Accomm            | Accomm            | Accomm            | Accomm            | (FSAA)   | Assessment                                   | and Above                               | and Above  | Above       | Above                                       | Above                          | Above                             |
| DeSoto       | S    | 44       | 31                | 1                 | 70%               | 2%                | 8  | 18%  | 1                                       | 0          | 0           | 0%  | 6                              | 75%                               |
| Dixie        | S    | 39       |                   | 6                 | 77%               | 15%               | 1  | 3%   | 5                                       | 0          | 2           | 33%   | 1                              | 100%                              |
| Franklin     | S    | 12       | 5                 | 4                 | 42%               | 33%               | 1  | 8%   | 1                                       | 0          | 1           | 25%   | 1                              | 100%                              |
| Gadsden      | S    | 50       | 0                 | 40                | 0%                | 80%               | 6  | 12%  | 0                                       | 0          | 1           | 3%  | 5                              | 83%                               |
| Gilchrist    | S    | 22       | 19                | 1                 | 86%               | 5%                | 2  | 9%   | 1                                       | 0          | 0           | 0%  | 1                              | 50%                               |
| Glades       | S    | 22       | 17                | 1                 | 77%               | 5%                | 3  | 14%  | 2                                       | 0          | 1           | 100%  | 2                              | 67%                               |
| Gulf         | S    | 22       | 11                | 8                 | 50%               | 36%               | 2  | 9%   | 0                                       | 0          | 1           | 13%   | 2                              | 100%                              |
| Hamilton     | S    | *        | *                 | *                 | *                 | *                 | *  | *  | *                                       | *          | *           | *   | *                              | *                                 |
| Hardee       | S    | 50       | 31                | 10                | 62%               | 20%               | 7  | 14%  | 0                                       | 0          | 2           | 20%   | 4                              | 57%                               |
| Holmes       | S    | 31       | 14                | 15                | 45%               | 48%               | 1  | 3%   | 0                                       | 0          | 5           | 33%   | 1                              | 100%                              |
| Jackson      | S    | 53       | 34                | 12                | 64%               | 23%               | 5  | 9%   | 3                                       | 0          | 1           | 8%  | 3                              | 60%                               |
| Jefferson    | S    | *        | *                 | *                 | *                 | *                 | *  | *  | *                                       | *          | *           | *   | *                              | *                                 |
| Lafayette    | S    | 16       |                   |                   | 94%               | 6%                | 0  | 0%   | 0                                       | 0          | 0           |   | 0                              | 0%                                |
| Levy         | S    | 97       |                   |                   | 61%               | 21%               | 8  | 8%   | 2                                       | 0          | 7           | 35%   | 2                              | 25%                               |
| Liberty      | S    | 15       |                   |                   | 67%               | 13%               | 3  | 20%  | 2                                       | 0          | -           |   | 3                              | 100%                              |
| Madison      | S    | 23       |                   |                   | 0%                | 78%               | 4  | 17%  | 0                                       | ,          |             | 6%  | 3                              | 75%                               |
| Okeechobee   | S    | 87       | 57                | 23                | 66%               | 26%               | 3  | 3%   | 3                                       | 0          | 4           | 17%   | 2                              | 67%                               |
| Lake Wales   | S    | *        | *                 | *                 | *                 | *                 | *  | *  | *                                       | *          | *           | *   | *                              | *                                 |
| Suwannee     | S    | 51       | 17                | 20                |                   | 39%               | 10   | 20%  | 0                                       | Ů          | ·           | 25%   | 4                              | 40%                               |
| Taylor       | S    | 31       |                   |                   | 65%               | 10%               | 3  | 10%  | 1                                       | 0          | _           | 67%   | 2                              | 67%                               |
| Union        | S    | 22       | 14                |                   | 64%               | 18%               | 4  | 18%  | 0                                       | -          |             | 25%   | 2                              | 50%                               |
| Wakulla      | S    | 64       |                   |                   |                   | 23%               | 10   | 16%  | 6                                       |            |             |   | 7                              | 70%                               |
| Washington   | S    | 45       |                   | 6                 |                   | 13%               | 6  | 13%  | 1                                       | 0          |             |   | 5                              | 83%                               |
| FSDB         | S    | 51       | 46                | 0                 | 90%               | 0%                | 4  | 8%   | 10                                      | 0          | 0           | 0%  | 3                              | 75%                               |
| Wash Special | S    | *        | *                 | *                 | *                 | *                 | *  | *  | *                                       | *          | *           | *   | *                              | *                                 |
| FAU          | S    | 19       | 13                | 4                 | 68%               | 21%               | 2  | 11%  | 2                                       | 0          | 2           | 50%   | 1                              | 50%                               |
| FSU          | S    | *        | *                 | *                 | *                 | *                 | *  | *  | *                                       | *          | *           | *   | *                              | *                                 |
| FAMU         | S    | *        | *                 | *                 | *                 | *                 | *  | *  | *                                       | *          | *           | *   | *                              | *                                 |
| UF           | S    | *        | *                 | *                 | *                 | *                 | *  | *  | *                                       | *          | *           | *   | *                              | *                                 |
| State        |      | 25,823   | 7,709             | 13,655            | 30%               | 53%               | 2,862  | 11%  | 658                                     | 0          | 2,252       | 16%   | 1,491                          | 52%                               |

<sup>\*</sup>Number is less than 10.

#### FSA, End of Course, and FSAA 2016 Participation and Performance Grade 8 Reading

| District                  | Size     | Number<br>Enrolled | #<br>Participated<br>in FSA w/<br>Accomm | #<br>Participated<br>in FSA w/o<br>Accomm | %<br>Participated<br>in FSA w/<br>Accomm | %<br>Participated<br>in FSA w/o<br>Accomm | # Participated<br>in Florida<br>Standards<br>Alternate<br>Assessment<br>(FSAA) | % Participated in Florida Standards Alternate Assessment | # Taking FSA<br>w/ Accomm<br>Who Scored<br>at Level 3<br>and Above | % Taking<br>FSA w/<br>Accomm<br>Who Scored<br>at Level 3<br>and Above | w/o Accomm | % Taking FSA<br>w/o Accomm<br>Who Scored at<br>Level 3 and<br>Above | # Taking FSAA<br>Who Scored at<br>Level 3 and<br>Above | % Taking<br>FSAA Who<br>Scored at<br>Level 3 and<br>Above |
|---------------------------|----------|--------------------|--|---|--|---|--|--|--|---|------------|---|--|---|
| Broward                   | VL       | 2,176              | 307                                      | 1,484                                     | 14%                                      | 68%                                       | 266  | 12%  | 36   |   | 400        | 27%   | 125  | 47%   |
| Dade                      | VL       | 2,612              | 503                                      | 1,680                                     | 19%                                      | 64%                                       | 291  | 11%  | 118  |   | 375        | 22%   | 163  | 56%   |
| Duval                     | VL       | 972                | 87                                       | 654                                       | 9%                                       | 67%                                       | 180  | 19%  | 12   |   | 169        |   | 102  | 57%   |
| Hillsborough              | VL       | 2,140              | 375                                      | 1,393                                     | 18%                                      | 65%                                       | 253  | 12%  | 27   |   | 244        | 18%   | 119  | 47%   |
| Orange                    | VL       | 1,472              | 333                                      | 885                                       | 23%                                      | 60%                                       | 161  | 11%  | 41   |   | 179        |   | 69   | 43%   |
| Palm Beach                | VL       | 1,918              | 961                                      | 657                                       | 50%                                      | 34%                                       | 196  | 10%  | 192  |   | 206        | 31%   | 111  | 57%   |
| Pinellas                  | VL       | 746                | 170                                      | 396                                       | 23%                                      | 53%                                       | 95   | 13%  | 16   | 9%  | 73         | 18%   | 49   | 52%   |
| Brevard                   | L        | 771                | 102                                      | 562                                       | 13%                                      | 73%                                       | 62   | 8%   | 3  | 3%  | 136        | 24%   | 30   |   |
| Collier                   | L        | 382                | 165                                      | 159                                       | 43%                                      | 42%                                       | 46   | 12%  | 29   | 18%   | 54         |   | 24   | 52%   |
| Escambia                  | L        | 345                | 106                                      | 173                                       | 31%                                      | 50%                                       | 47   | 14%  | 12   | 11%   | 37         | 21%   | 21   | 45%   |
| Lake                      | L        | 399                | 142                                      | 178                                       | 36%                                      | 45%                                       | 45   | 11%  | 7  | 5%  | 36         |   | 19   | 42%   |
| Lee                       | L        | 839                | 326                                      | 395                                       | 39%                                      | 47%                                       | 60   | 7%   | 30   |   | 109        |   | 32   | 53%   |
| Manatee                   | L        | 482                | 138                                      | 265                                       | 29%                                      | 55%                                       | 33   | 7%   | 12   |   | 64         | 24%   | 14   | 42%   |
| Marion                    | L        | 516                | 205                                      | 227                                       | 40%                                      | 44%                                       | 38   | 7%   | 15   |   | 42         |   | 21   | 55%   |
| Osceola                   | L        | 517                | 105                                      | 313                                       | 20%                                      | 61%                                       | 77   | 15%  | 12   |   | 55         |   | 44   | 57%   |
| Pasco                     | L L      | 753                | 271                                      | 327                                       | 36%                                      | 43%                                       | 96   | 13%  | 30   |   | 92         |   | 66   | 69%   |
| Polk                      | L        | 806                | 165                                      | 449                                       | 20%                                      | 56%                                       | 125  | 16%  | 8  |   | 51         | 11%   | 61   | 49%   |
| Saint Lucie               | L        | 312                | 152                                      | 104                                       | 49%                                      | 33%                                       | 43   | 14%  | 19   |   | 32         |   | 26   | 60%   |
| Sarasota                  | L        | 378                | 87                                       | 243                                       | 23%                                      | 64%                                       | 32   | 8%   | 5  |   | 72         |   | 17   | 53%   |
| Seminole<br>Volusia       | L        | 583<br>772         | 96<br>115                                | 400<br>530                                | 16%<br>15%                               | 69%<br>69%                                | 57<br>76   | 10%<br>10%   | 13<br>5  |   | 94<br>92   | 24%<br>17%  | 27<br>44   | 47%<br>58%  |
|                           | L        |                    |  |   |  |   |  |  |  |   |            |   |  |   |
| Alachua                   | М        | 273                |  |   | 40%                                      | 41%                                       | 27   | 10%  | 9  |   | 19         |   | 12   | 44%   |
| Bay                       | M        | 286                | 118                                      | 120                                       | 41%                                      | 42%                                       | 37   | 13%  | 12   |   | 39         |   | 30   | 81%   |
| Clay                      | M        | 452                | 130                                      | 251                                       | 29%                                      | 56%                                       | 50   | 11%  | 19   |   | 77         |   | 31   | 62%   |
| Hernando                  | M        | 151                | 92                                       | 36  | 61%                                      | 24%                                       | 12   | 8%   | 10   |   | 13         |   | 7  | 58%   |
| Leon                      | M        | 264                | 49                                       | 172                                       | 19%                                      | 65%                                       | 37   | 14%  | 8  |   | 46         |   | 21   | 57%   |
| Okaloosa                  | M        | 298                | 83                                       | 140                                       | 28%                                      | 47%                                       | 57   | 19%  | 25   |   | 51         |   | 42   | 74%   |
| Saint Johns<br>Santa Rosa | M        | 367<br>234         | 177<br>56                                | 135<br>128                                | 48%<br>24%                               | 37%<br>55%                                | 36<br>40   | 10%<br>17%   | 26<br>6  |   | 67<br>45   | 50%<br>35%  | 23   | 64%<br>83%  |
|                           |          |                    |  |   |  |   |  |  |  |   |            |   |  |   |
| Charlotte                 | MS       | 229                |  |   | 16%                                      | 63%                                       | 36   | 16%  | 4  |   | 30         |   | 25   | 69%   |
| Citrus                    | MS       | 113                | 71                                       |   | 63%                                      | 12%                                       | 20   | 18%  | 2  |   | 4          |   | 14   | 70%   |
| Columbia                  | MS       | 108                | 27                                       | 57  | 25%                                      | 53%                                       | 14   | 13%  | 2  |   | 17         |   | 5  | 36%   |
| Flagler                   | MS       | 134                | 43                                       | 68  | 32%                                      | 51%                                       | 8  | 6%   | 2  |   | 9          |   | 1  | 13%   |
| Hendry                    | MS       | 76                 | 21                                       | 45  | 28%                                      | 59%                                       | 9  | 12%  | 0  |   | 9          |   | 2  | 22%   |
| Highlands                 | MS       | 115                | 73                                       | 19  | 63%                                      | 17%                                       | 20   | 17%  | 8  |   | 10         |   | 16   | 80%   |
| Indian River              | MS<br>MS | 208<br>217         | 100<br>71                                | 70<br>116                                 | 48%<br>33%                               | 34%<br>53%                                | 22<br>14   | 11%<br>6%  | 8  |   | 12<br>41   | 17%<br>35%  | 10   | 45%<br>64%  |
| Martin<br>Monroe          | MS       | 87                 | 59                                       | 20  | 68%                                      | 23%                                       | 4  | <u>6%</u><br>5%  | 11   |   | 8          |   | 9  | 75%   |
| Nassau                    | MS       | 103                | 38                                       |   | 37%                                      | 50%                                       | 9  | 9%   | 3  |   | 16         |   | 3  | 75%   |
| Putnam                    | MS       | 125                | 0  |   | 0%                                       | 78%                                       | 18   | 14%  | 0  |   | 14         |   | 10   | 56%   |
| Sumter                    | MS       | 100                | 77                                       |   | 77%                                      | 11%                                       | 8  | 8%   | 9  |   | 7          | 64%   | 6  | 75%   |
| Walton                    | MS       | 49                 |  |   | 16%                                      | 53%                                       | 9  | 18%  | 2  |   | 6          |   | 8  | 89%   |
| FLVS                      | MS       | 23                 | 14                                       |   | 61%                                      | 17%                                       | 0  | 0%   | 4  |   | 4          | 100%  | 0  | 0%  |
| Baker                     | S        | 33                 | 8  |   | 24%                                      | 45%                                       | 9  | 27%  | 1  | 13%   | 2          | 13%   | 5  | 56%   |
| Bradford                  | S        | 44                 |  |   | 41%                                      | 39%                                       | 6  | 14%  | 0  |   | 4          | 24%   | 5  | 83%   |
| Calhoun                   | S        | 22                 |  |   | 68%                                      | 9%  | 5  | 23%  | 1  |   | 1          | 50%   | 2  | 40%   |
|                           |          |                    |  | _   | /0                                       | . 70                                      |  | _370   | ·  |   | ·          |   |  |   |

#### FSA, End of Course, and FSAA 2016 Participation and Performance Grade 8 Reading

|              |      |          |              |              |              |              | # Participated | %            |              | % Taking   |             |               |               |             |
|--------------|------|----------|--------------|--------------|--------------|--------------|----------------|--------------|--------------|------------|-------------|---------------|---------------|-------------|
|              |      |          |              |              |              |              | in Florida     | Participated | # Taking FSA | FSA w/     |             | % Taking FSA  |               | % Taking    |
|              |      |          | #            | #            | %            | %            | Standards      | in Florida   | w/ Accomm    | Accomm     | w/o Accomm  |               | # Taking FSAA | FSAA Who    |
|              |      |          | Participated | Participated | Participated | Participated | Alternate      | Standards    | Who Scored   |            |             | Who Scored at |               | Scored at   |
|              |      | Number   | in FSA w/    | in FSA w/o   | in FSA w/    | in FSA w/o   | Assessment     | Alternate    | at Level 3   | at Level 3 | Level 3 and | Level 3 and   | Level 3 and   | Level 3 and |
| District     | Size | Enrolled | Accomm       | Accomm       | Accomm       | Accomm       | (FSAA)         | Assessment   | and Above    | and Above  | Above       | Above         | Above         | Above       |
| DeSoto       | S    | 44       | 34           | 2            | 7770         | 5%           | 7              | 16%          | 5            | 15%        | 0           | 070           | 6             | 86%         |
| Dixie        | S    | 21       |              |              |              | 10%          | 2              | 10%          | 5            | 33%        | 0           |               | 2             | 100%        |
| Franklin     | S    | 19       |              | 5            |              | 26%          | 1              | 5%           | 2            | 18%        | 1           | 20%           | 0             | 0%          |
| Gadsden      | S    | 67       | 0            | 02           |              | 78%          | 10             | 15%          | 0            |            | 2           | 4%            | 7             | 70%         |
| Gilchrist    | S    | 29       |              |              | 66%          | 14%          | 6              | 21%          | 5            | 26%        | 2           | 50%           | 4             | 67%         |
| Glades       | S    | 27       |              |              |              | 7%           | 4              | 15%          | 3            | 15%        | 1           | 50%           | 2             | 50%         |
| Gulf         | S    | 20       |              |              | 7070         | 15%          | 1              | 5%           | 0            |            | 2           | 67%           | 1             | 100%        |
| Hamilton     | S    | 17       |              |              | 0%           | 59%          | 4              | 24%          | 0            |            | 0           | 0%            | 2             | 50%         |
| Hardee       | S    | 42       |              |              |              | 19%          | 6              | 14%          | 0            |            | 4           | 50%           | 4             | 67%         |
| Holmes       | S    | 33       |              |              | 48%          | 42%          | 2              | 6%           | 1            | 6%         | 1           | 7%            | 0             | 0%          |
| Jackson      | S    | 45       | 22           | 11           | 49%          | 24%          | 9              | 20%          | 2            | 9%         | 4           | 36%           | 2             | 22%         |
| Jefferson    | S    | *        | *            | *            | *            | *            | *              | *            | *            | *          | *           | *             | *             | *           |
| Lafayette    | S    | 14       |              | _            |              | 14%          | 0              | 0%           | 1            | 11%        | 2           | 100%          | 0             | 0%          |
| Levy         | S    | 74       | 48           | 14           | 65%          | 19%          | 7              | 9%           | 3            | 6%         | 1           | 7%            | 3             | 43%         |
| Liberty      | S    | *        | *            | *            | *            | *            | *              | *            | *            | *          | *           | *             | *             | *           |
| Madison      | S    | 15       |              | 10           |              | 87%          | 2              | 13%          | 0            | 0,0        | 1           | 8%            | 2             | 100%        |
| Okeechobee   | S    | 103      | 64           | 26           | 62%          | 25%          | 10             | 10%          | 8            | 13%        | 2           | 8%            | 5             | 50%         |
| Lake Wales   | S    | *        | *            | *            | *            | *            | *              | *            | *            | *          | *           | *             | *             | *           |
| Suwannee     | S    | 51       | 17           | 20           | 33%          | 39%          | 9              | 18%          | 1            | 6%         | 5           | 25%           | 7             | 78%         |
| Taylor       | S    | *        | *            | *            | *            | *            | *              | *            | *            | *          | *           | *             | *             | *           |
| Union        | S    | 40       |              |              | 65%          | 18%          | 5              | 13%          | 0            |            | 5           | 71%           | 4             | 80%         |
| Wakulla      | S    | 57       |              |              | 0170         | 30%          | 3              | 5%           | 9            | 2070       | 8           |               | 1             | 33%         |
| Washington   | S    | 42       | 27           | 10           |              | 24%          | 3              | 7%           | 4            | 15%        | 3           | 30%           | 3             | 100%        |
| FSDB         | S    | 50       | 46           | 0            | 92%          | 0%           | 3              | 6%           | 9            | 20%        | 0           | 0%            | 2             | 67%         |
| Wash Special | S    | *        | *            | *            | *            | *            | *              | *            | *            | *          | *           | *             | *             | *           |
| FAU          | S    | 22       | 10           | 9            | 45%          | 41%          | 3              | 14%          | 4            | 40%        | 8           | 89%           | 1             | 33%         |
| FSU          | S    | *        | *            | *            | *            | *            | *              | *            | *            | *          | *           | *             | *             | *           |
| FAMU         | S    | *        | *            | *            | *            | *            | *              | *            | *            | *          | *           | *             | *             | *           |
| UF           | S    | *        | *            | *            | *            | *            | *              | *            | *            | *          | *           | *             | *             | *           |
| State        |      | 25,064   | 6,884        | 13,691       | 27%          | 55%          | 2,893          | 12%          | 892          | 13%        | 3,228       | 24%           | 1,577         | 55%         |

#### FSA, End of Course, and FSAA 2016 Participation and Performance High School Reading

|              |          |                    |  |   |  |   | ı  | I  |  | 1   | 1   |                                       |                      |   |
|--------------|----------|--------------------|--|---|--|---|--|--|--|---|---|---------------------------------------|----------------------|---|
| District     | Size     | Number<br>Enrolled | #<br>Participated<br>in FSA w/<br>Accomm | #<br>Participated<br>in FSA w/o<br>Accomm | %<br>Participated<br>in FSA w/<br>Accomm | %<br>Participated<br>in FSA w/o<br>Accomm | # Participated<br>in Florida<br>Standards<br>Alternate<br>Assessment<br>(FSAA) | % Participated<br>in Florida<br>Standards<br>Alternate<br>Assessment | w/ Accomm<br>Who Scored<br>at Level 3<br>and Above | Accomm<br>Who Scored<br>at Level 3<br>and Above | w/o Accomm<br>Who Scored at<br>Level 3 and<br>Above | Who Scored at<br>Level 3 and<br>Above | Level 3 and<br>Above | % Taking<br>FSAA Who<br>Scored at<br>Level 3 and<br>Above |
| Broward      | VL       | 4,114              | 359                                      | 2,938                                     | 9%                                       | 71%                                       | 435  | 11%  | 42   | 12%   | 650   | 22%                                   | 216                  | 50%   |
| Dade         | VL       | 5,253              | 444                                      | 3,823                                     | 8%                                       | 73%                                       | 584  | 11%  | 82   |   | 761   | 20%                                   | 246                  | 42%   |
| Duval        | VL       | 1,955              | 26                                       | 1,443                                     | 1%                                       | 74%                                       | 280  | 14%  | 1  | 4%  | 210   | 15%                                   | 117                  | 42%   |
| Hillsborough | VL       | 4,163              | 426                                      | 2,848                                     | 10%                                      | 68%                                       | 487  | 12%  | 30   |   | 406   | 14%                                   | 248                  | 51%   |
| Orange       | VL       | 3,135              | 130                                      | 2,294                                     | 4%                                       | 73%                                       | 385  | 12%  | 120  | 5%  | 348   | 15%                                   | 154                  | 40%   |
| Palm Beach   | VL       | 3,987              | 920                                      | 2,234                                     | 23%                                      | 56%                                       | 442  | 11%  | 138  |   | 499   | 22%                                   | 249                  | 56%   |
| Pinellas     | VL       | 1,576              | 89                                       | 1,063                                     | 6%                                       | 67%                                       | 219  |  | 5  | 6%  | 144   | 14%                                   | 86                   | 39%   |
| Brevard      | L        | 1,572              | 140                                      | 1,155                                     | 9%                                       | 73%                                       | 152  | 10%  | 10   |   | 182   | 16%                                   | 64                   | 42%   |
| Collier      | L        | 757                | 101                                      | 541                                       | 13%                                      | 71%                                       | 87   |  | 12   |   | 102   | 19%                                   | 54                   | 62%   |
| Escambia     | L        | 675                | 7  | 508                                       | 1%                                       | 75%                                       | 108  | 16%  | 0  |   | 45  | 9%                                    | 65                   | 60%   |
| Lake         | L        | 809                | 76                                       | 563                                       | 9%                                       | 70%                                       | 83   | 10%  | 2  | 3%  | 63  | 11%                                   | 40                   | 48%   |
| Lee          | L        | 1,624              | 96                                       | 1,205                                     | 6%                                       | 74%                                       | 135  | 8%   | 7  | 7%  | 176   | 15%                                   | 59                   | 44%   |
| Manatee      | L        | 984                | 46                                       | 744                                       | 5%                                       | 76%                                       | 59   | 6%   | 1  | 2%  | 106   | 14%                                   | 16                   | 27%   |
| Marion       | L        | 922                | 81                                       | 659                                       | 9%                                       | 71%                                       | 105  | 11%  | 2  | 2%  | 61  | 9%                                    | 50                   | 48%   |
| Osceola      | L        | 1,072              | 130                                      | 688                                       | 12%                                      | 64%                                       | 159  | 15%  | 12   |   | 90  | 13%                                   | 73                   | 46%   |
| Pasco        | L        | 1,608              | 206                                      | 1,003                                     | 13%                                      | 62%                                       | 203  | 13%  | 12   |   | 155   | 15%                                   | 119                  | 59%   |
| Polk         | L        | 1,547              | 88                                       | 1,055                                     | 6%                                       | 68%                                       | 237  | 15%  | 3  |   | 66  | 6%                                    | 132                  | 56%   |
| Saint Lucie  | L L      | 655                | 209                                      | 308                                       | 32%                                      | 47%                                       | 66   | 10%  | 13   | 6%  | 60  | 19%                                   | 43                   | 65%   |
| Sarasota     | L L      | 810                | 138                                      | 527                                       | 17%                                      | 65%                                       | 100  | 12%  | 8  |   | 104   | 20%                                   | 54                   | 54%   |
| Seminole     | <u>L</u> | 1,341              | 30                                       | 1,059                                     | 2%                                       | 79%                                       | 130  | 10%  | 6  |   | 229   | 22%                                   | 62                   | 48%   |
| Volusia      | L        | 1,518              | 43                                       | 1,106                                     | 3%                                       | 73%                                       | 190  | 13%  | 5  | 12%   | 134   | 12%                                   | 98                   | 52%   |
| Alachua      | M        | 534                | 107                                      | 323                                       | 20%                                      | 60%                                       | 44   | 8%   | 24   | 22%   | 51  | 16%                                   | 11                   | 25%   |
| Bay          | M        | 519                | 81                                       | 320                                       | 16%                                      | 62%                                       | 75   | 14%  | 8  | 10%   | 49  | 15%                                   | 54                   | 72%   |
| Clay         | M        | 888                | 96                                       | 624                                       | 11%                                      | 70%                                       | 93   | 10%  | 10   | 10%   | 123   | 20%                                   | 61                   | 66%   |
| Hernando     | M        | 389                | 136                                      | 173                                       | 35%                                      | 44%                                       | 44   | 11%  | 7  | 5%  | 29  | 17%                                   | 28                   | 64%   |
| Leon         | M        | 558                | 85                                       | 336                                       | 15%                                      | 60%                                       | 93   | 17%  | 3  | 4%  | 68  | 20%                                   | 40                   | 43%   |
| Okaloosa     | M        | 488                | 94                                       | 282                                       | 19%                                      | 58%                                       | 73   | 15%  | 18   | 19%   | 71  | 25%                                   | 53                   | 73%   |
| Saint Johns  | M        | 685                | 162                                      | 424                                       | 24%                                      | 62%                                       | 66   | 10%  | 28   | 17%   | 133   | 31%                                   | 34                   | 52%   |
| Santa Rosa   | M        | 397                | 41                                       | 274                                       | 10%                                      | 69%                                       | 65   | 16%  | 4  | 10%   | 51  | 19%                                   | 49                   | 75%   |
| Charlotte    | MS       | 403                | 35                                       | 278                                       | 9%                                       | 69%                                       | 61   | 15%  | 6  | 17%   | 43  | 15%                                   | 44                   | 72%   |
| Citrus       | MS       | 264                | 139                                      | 52  | 53%                                      | 20%                                       | 54   |  | 6  |   | 15  |                                       | 33                   | 61%   |
| Columbia     | MS       | 178                | 27                                       | 118                                       | 15%                                      | 66%                                       | 23   | 13%  | 1  | 4%  | 19  |                                       | 13                   | 57%   |
| Flagler      | MS       | 243                | 118                                      | 76  | 49%                                      | 31%                                       | 29   | 12%  | 5  |   | 8   |                                       | 11                   | 38%   |
| Hendry       | MS       | 152                | 95                                       | 30  | 63%                                      | 20%                                       | 12   | 8%   | 3  |   | 6   |                                       | 3                    | 25%   |
| Highlands    | MS       | 281                | 134                                      | 81  | 48%                                      | 29%                                       | 42   | 15%  | 13   |   | 11  | 14%                                   | 21                   | 50%   |
| Indian River | MS       | 327                | 51                                       | 200                                       | 16%                                      | 61%                                       | 40   | 12%  | 1  | 2%  | 23  | 12%                                   | 25                   | 63%   |
| Martin       | MS       | 437                | 34                                       | 332                                       | 8%                                       | 76%                                       | 37   | 8%   | 2  |   | 96  | 29%                                   | 15                   | 41%   |
| Monroe       | MS       | 159                | 95                                       | 33  | 60%                                      | 21%                                       | 18   | 11%  | 15   |   | 11  | 33%                                   | 14                   | 78%   |
| Nassau       | MS       | 183                | 1  | 154                                       | 1%                                       | 84%                                       | 19   | 10%  | 0  |   | 26  | 17%                                   | 17                   | 89%   |
| Putnam       | MS       | 240                | 0  | 177                                       | 0%                                       | 74%                                       | 46   | 19%  | 0  |   | 20  | 11%                                   | 36                   | 78%   |
| Sumter       | MS       | 136                | 101                                      | 19  | 74%                                      | 14%                                       | 5  | 4%   | 5  |   | 5   |                                       | 5                    | 100%  |
| Walton       | MS       | 103                | 10                                       | 65  | 10%                                      | 63%                                       | 14   |  | 2  |   | 13  |                                       | 13                   | 93%   |
| FLVS         | MS       | 33                 | 10                                       | 16  | 30%                                      | 48%                                       | 0  | 0%   | 5  |   | 12  | 75%                                   | 0                    | 0%  |
| Baker        | S        | 66                 | 25                                       | 22  | 38%                                      | 33%                                       | 13   | 20%  | 0  | 0%  | 7   | 32%                                   | 11                   | 85%   |
| Bradford     | S        | 65                 | 0  | 53  | 0%                                       | 82%                                       | 7  | 11%  | 0  | 0%  | 4   | 8%                                    | 0                    | 0%  |

#### FSA, End of Course, and FSAA 2016 Participation and Performance High School Reading

|              | 1    |                    |                                 |   |  |   |  |  |  |   |            |   |  |   |
|--------------|------|--------------------|---------------------------------|---|--|---|--|--|--|---|------------|---|--|---|
| District     | Size | Number<br>Enrolled | # Participated in FSA w/ Accomm | #<br>Participated<br>in FSA w/o<br>Accomm | %<br>Participated<br>in FSA w/<br>Accomm | %<br>Participated<br>in FSA w/o<br>Accomm | # Participated<br>in Florida<br>Standards<br>Alternate<br>Assessment<br>(FSAA) | % Participated<br>in Florida<br>Standards<br>Alternate<br>Assessment | # Taking FSA<br>w/ Accomm<br>Who Scored<br>at Level 3<br>and Above | % Taking<br>FSA w/<br>Accomm<br>Who Scored<br>at Level 3<br>and Above | w/o Accomm | % Taking FSA<br>w/o Accomm<br>Who Scored at<br>Level 3 and<br>Above | # Taking FSAA<br>Who Scored at<br>Level 3 and<br>Above | % Taking<br>FSAA Who<br>Scored at<br>Level 3 and<br>Above |
| Calhoun      | S    | 62                 | 49                              | 2   | 79%                                      | 3%  | 9  | 15%  | 8  | 16%   | 0          | 0%  | 6  | 67%   |
| DeSoto       | S    | 71                 | 1                               | 47  | 1%                                       | 66%                                       | 17   | 24%  | 0  | 0%  | 2          | 4%  | 10   | 59%   |
| Dixie        | S    | 40                 | 35                              | 0   | 88%                                      | 0%  | 2  | 5%   | 6  | 17%   | 0          | 0%  | 2  | 100%  |
| Franklin     | S    | 19                 | 10                              | 5   | 53%                                      | 26%                                       | 0  | 0%   | 1  | 10%   | 0          | 0%  | 0  | 0%  |
| Gadsden      | S    | 77                 | 0                               | 43  | 0%                                       | 56%                                       | 21   | 27%  | 0  | 0%  | 2          | 5%  | 12   | 57%   |
| Gilchrist    | S    | 79                 | 62                              | 10  | 78%                                      | 13%                                       | 5  | 6%   | 5  | 8%  | 3          | 30%   | 3  | 60%   |
| Glades       | S    | 17                 | 10                              | 2   | 59%                                      | 12%                                       | 3  | 18%  | 1  | 10%   | 1          | 50%   | 2  | 67%   |
| Gulf         | S    | 45                 | 29                              | 13  | 64%                                      | 29%                                       | 3  | 7%   | 3  | 10%   | 5          | 38%   | 2  | 67%   |
| Hamilton     | S    | 20                 | 0                               | 15  | 0%                                       | 75%                                       | 5  | 25%  | 0  | 0%  | 2          | 13%   | 4  | 80%   |
| Hardee       | S    | 96                 | 0                               | 77  | 0%                                       | 80%                                       | 15   | 16%  | 0  | 0%  | 3          | 4%  | 9  | 60%   |
| Holmes       | S    | 49                 | 8                               | 26  | 16%                                      | 53%                                       | 10   | 20%  | 1  | 13%   | 3          | 12%   | 5  | 50%   |
| Jackson      | S    | 122                | 19                              | 60  | 16%                                      | 49%                                       | 30   | 25%  | 2  | 11%   | 8          | 13%   | 14   | 47%   |
| Jefferson    | S    | 16                 | 3                               | 7   | 19%                                      | 44%                                       | 4  | 25%  | 0  | 0%  | 1          | 14%   | 4  | 100%  |
| Lafayette    | S    | 14                 | 12                              | 0   | 86%                                      | 0%  | 1  | 7%   | 1  | 8%  | 0          | 0%  | 1  | 100%  |
| Levy         | S    | 134                | 58                              | 56  | 43%                                      | 42%                                       | 10   | 7%   | 4  | 7%  | 8          | 14%   | 0  | 0%  |
| Liberty      | S    | 24                 | 0                               | 13  | 0%                                       | 54%                                       | 7  | 29%  | 0  | 0%  | 2          | 15%   | 7  | 100%  |
| Madison      | S    | 53                 | 0                               | 42  | 0%                                       | 79%                                       | 7  | 13%  | 0  | 0%  | 7          | 17%   | 6  | 86%   |
| Okeechobee   | S    | 191                | 11                              | 152                                       | 6%                                       | 80%                                       | 17   | 9%   | 1  | 9%  | 17         | 11%   | 10   | 59%   |
| Lake Wales   | S    | 75                 | 0                               | 67  | 0%                                       | 89%                                       | 7  | 9%   | 0  | 0%  | 11         | 16%   | 6  |   |
| Suwannee     | S    | 93                 | 4                               | 75  | 4%                                       | 81%                                       | 5  | 5%   | 0  | 0%  | 4          | 5%  | 2  | 40%   |
| Taylor       | S    | 49                 | 0                               | 34  | 0%                                       | 69%                                       | 4  | 8%   | 0  | 0%  | 4          | 12%   | 3  | 75%   |
| Union        | S    | 39                 | 7                               | 26  | 18%                                      | 67%                                       | 6  | 15%  | 0  | 0%  | 3          | 12%   | 2  | 33%   |
| Wakulla      | S    | 98                 | 42                              | 34  | 43%                                      | 35%                                       | 13   | 13%  | 2  | 5%  | 12         | 35%   | 5  | 38%   |
| Washington   | S    | 68                 | 45                              | 9   | 66%                                      | 13%                                       | 5  | 7%   | 2  | 4%  | 1          | 11%   | 2  | 40%   |
| FSDB         | S    | 103                | 85                              | 6   | 83%                                      | 6%  | 11   | 11%  | 13   | 15%   | 4          | 67%   | 7  | 64%   |
| Wash Special | S    | 26                 | 0                               | 14  | 0%                                       | 54%                                       | 3  | 12%  | 0  | 0%  | 0          | 0%  | 0  | 0%  |
| FAU          | S    | *                  | *                               | *   | *  | *   | *  | *  | *  | *   | *          | *   | *  | *   |
| FSU          | S    | 20                 | 7                               | 13  | 35%                                      | 65%                                       | 0  | 0%   | 3  | 43%   | 5          | 38%   | 0  | 0%  |
| FAMU         | S    | *                  | *                               | *   | *  | *   | *  | *  | *  | *   | *          | *   | *  | *   |
| UF           | S    | 14                 | 0                               | 13  | 0%                                       | 93%                                       | 0  | 0%   | 0  | 0%  | 7          | 54%   | 0  | 0%  |
| State        |      | 49,963             | 5,963                           | 33,322                                    | 12%                                      | 67%                                       | 5,850  | 46%  | 617  | 10%   | 5,615      | 17%   | 2,964  | 51%   |

#### FSA, End of Course, and FSAA 2016 Participation and Performance Grades 3-High School Reading

| r-                   |          |                    |                                 |   |  |   |  |  |  |   |   |   |                      |   |
|----------------------|----------|--------------------|---------------------------------|---|--|---|--|--|--|---|---|---|----------------------|---|
| District             | Size     | Number<br>Enrolled | # Participated in FSA w/ Accomm | #<br>Participated<br>in FSA w/o<br>Accomm | %<br>Participated<br>in FSA w/<br>Accomm | %<br>Participated<br>in FSA w/o<br>Accomm | # Participated<br>in Florida<br>Standards<br>Alternate<br>Assessment<br>(FSAA) | % Participated<br>in Florida<br>Standards<br>Alternate<br>Assessment | w/ Accomm<br>Who Scored<br>at Level 3<br>and Above | Accomm<br>Who Scored<br>at Level 3<br>and Above | w/o Accomm<br>Who Scored at<br>Level 3 and<br>Above | % Taking FSA<br>w/o Accomm<br>Who Scored at<br>Level 3 and<br>Above | Level 3 and<br>Above | % Taking<br>FSAA Who<br>Scored at<br>Level 3 and<br>Above |
| Broward              | VL       | 20,418             | 3,544                           | 14,114                                    | 17%                                      | 69%                                       | 1,807  | 9%   | 409  | 12%   | 3,380   | 24%   | 847                  | 47%   |
| Dade                 | VL       | 21,821             | 4,748                           | 13,523                                    | 22%                                      | 62%                                       | 2,604  | 12%  | 766  | 16%   | 2,849   | 21%   | 1,396                | 54%   |
| Duval                | VL       | 10,001             | 1,634                           | 6,459                                     | 16%                                      | 65%                                       | 1,373  | 14%  | 226  |   | 1,360   | 21%   | 788                  | 57%   |
| Hillsborough         | VL       | 17,547             | 2,643                           | 12,111                                    | 15%                                      | 69%                                       | 1,896  | 11%  | 228  | 9%  | 2,103   | 17%   | 984                  | 52%   |
| Orange<br>Dolm Booch | VL       | 12,966             | 3,833                           | 6,966                                     | 30%                                      | 54%                                       | 1,376  | 11%  | 375  |   | 1,224   | 18%   | 580                  | 42%   |
| Palm Beach           | VL       | 18,035             | 6,716                           | 8,820                                     | 37%<br>21%                               | 49%<br>60%                                | 1,652  | 9%<br>12%  | 1,046  |   | 2,355   | 27%   | 858<br>384           | 52%<br>48%  |
| Pinellas             | VL       | 6,973              | 1,443                           | 4,193                                     |  |   | 804  |  | 112  |   | 869   |   |                      |   |
| Brevard              | L        | 7,050              | 1,583                           | 4,564                                     | 22%                                      | 65%                                       | 533  | 8%   | 96   |   | 1,259   | 28%   | 247                  | 46%   |
| Collier              | L        | 3,669              | 1,189                           | 2,012                                     | 32%                                      | 55%                                       | 385  | 10%  | 134  |   | 474   | 24%   | 219                  | 57%   |
| Escambia             | L        | 3,454              | 1,092                           | 1,802                                     | 32%                                      | 52%                                       | 417  | 12%  | 77   |   | 332   | 18%   | 225                  | 54%   |
| Lake                 | L        | 3,725              | 1,153                           | 1,978                                     | 31%                                      | 53%                                       | 360  | 10%  | 63   |   | 358   | 18%   | 168                  | 47%   |
| Lee                  | L        | 6,938              | 2,038                           | 3,847                                     | 29%                                      | 55%                                       | 568  | 8%   | 186  |   | 785   | 20%   | 254                  | 45%   |
| Manatee              | L L      | 4,506              | 1,008                           | 2,956                                     | 22%                                      | 66%                                       | 242  | 5%   | 69   |   | 606   | 21%   | 92                   | 38%   |
| Marion               | <u> </u> | 3,779              | 1,143                           | 2,029                                     | 30%                                      | 54%                                       | 369  | 10%  | 49   |   | 305   | 15%   | 167                  | 45%   |
| Osceola              | L L      | 4,076              | 940                             | 2,252                                     | 23%                                      | 55%                                       | 669  | 16%  | 88   |   | 316   | 14%   | 343                  | 51%   |
| Pasco                | L        | 6,859              | 2,479                           | 3,274                                     | 36%                                      | 48%                                       | 661  | 10%  | 189  |   | 765   | 23%   | 386                  | 58%   |
| Polk                 | <u> </u> | 7,123              | 1,688                           | 4,120                                     | 57%                                      | 27%                                       | 879  | 12%<br>10%   | 105  |   | 480   | 12%<br>22%  | 424                  | 48%   |
| Saint Lucie          | +        | 2,761<br>3,938     | 1,106<br>1,121                  | 1,217<br>2,358                            | 40%<br>28%                               | 44%                                       | 283<br>341   | 9%   | 67<br>140  | 6%<br>12%                                       | 268<br>680  | 22%   | 152<br>196           | 54%<br>57%  |
| Sarasota<br>Seminole | L        | 5,594              | 957                             | 3,856                                     | 17%                                      | 69%                                       | 495  | 9%   | 94   |   | 932   | 24%   | 249                  | 50%   |
| Volusia              | L        | 6,718              | 1,601                           | 4,176                                     | 24%                                      | 62%                                       | 564  |  | 115  |   | 666   |   | 304                  | 54%   |
|                      |          |                    |                                 |   |  |   |  |  |  |   |   |   |                      |   |
| Alachua              | M        | 2,280              | 856                             | 1,092                                     | 38%                                      | 48%                                       | 186  |  | 61   |   | 204   | 19%   | 68                   | 37%   |
| Bay                  | M        | 2,738              | 980                             | 1,396                                     | 36%                                      | 51%                                       | 251  | 9%   | 86   |   | 369   | 26%   | 168                  | 67%   |
| Clay                 | M        | 4,293              | 1,257                           | 2,502                                     | 29%                                      | 58%                                       | 370<br>147   | 9%<br>10%  | 179<br>48  |   | 805   | 32%   | 221                  | 60%<br>49%  |
| Hernando             | M<br>M   | 1,468              | 671<br>557                      | 556                                       | 46%<br>21%                               | 38%<br>63%                                | 316  | 10%  | 60   | 11%   | 159<br>417  | 29%<br>26%  | 72<br>159            | 49%<br>50%  |
| Leon<br>Okaloosa     | M        | 2,610<br>2,555     | 789                             | 1,634<br>1,309                            | 31%                                      | 51%                                       | 345  | 14%  | 147  |   | 417   | 33%   | 249                  | 72%   |
| Saint Johns          | M        | 3,299              | 1,301                           | 1,309                                     | 39%                                      | 50%                                       | 242  | 7%   | 188  |   | 740   | 45%   | 122                  | 50%   |
| Santa Rosa           | M        | 1,984              | 438                             | 1,220                                     | 22%                                      | 61%                                       | 273  | 14%  | 55   |   | 343   | 28%   | 195                  | 71%   |
| Charlotte            | MS       | 1,843              | 366                             |   | 20%                                      | 63%                                       | 242  |  | 56   |   | 211   | 18%   | 183                  | 76%   |
| Citrus               | MS       | 1,082              | 576                             | 298                                       | 53%                                      | 28%                                       | 164  | 15%  | 31   |   | 101   | 34%   | 96                   | 59%   |
| Columbia             | MS       | 865                | 202                             | 530                                       | 23%                                      | 61%                                       | 85   | 10%  | 17   |   | 104   | 20%   | 38                   | 45%   |
| Flagler              | MS       | 1,102              | 497                             | 446                                       | 45%                                      | 40%                                       | 91   | 8%   | 34   |   | 79  |   | 31                   | 34%   |
| Hendry               | MS       | 664                | 182                             | 384                                       | 27%                                      | 58%                                       | 65   | 10%  | 10   |   | 64  | 17%   | 18                   | 28%   |
| Highlands            | MS       | 1,055              | 548                             | 327                                       | 52%                                      | 31%                                       | 130  | 12%  | 43   |   | 84  | 26%   | 79                   | 61%   |
| Indian River         | MS       | 1,570              | 487                             | 846                                       | 31%                                      | 54%                                       | 143  | 9%   | 25   |   | 176   | 21%   | 76                   | 53%   |
| Martin               | MS       | 1,762              | 499                             | 1,041                                     | 28%                                      | 59%                                       | 123  | 7%   | 62   |   | 355   | 34%   | 65                   | 53%   |
| Monroe               | MS       | 798                | 437                             | 269                                       | 55%                                      | 34%                                       | 62   | 8%   | 67   |   | 95  |   | 40                   | 65%   |
| Nassau               | MS       | 939                | 339                             | 500                                       | 36%                                      | 53%                                       | 70   | 7%   | 54   |   | 147   | 29%   | 48                   | 69%   |
| Putnam               | MS       | 1,107              | 222                             | 652                                       | 20%                                      | 59%                                       | 184  | 17%  | 13   |   | 88  | 13%   | 138                  | 75%   |
| Sumter               | MS       | 702<br>E10         | 435<br>106                      | 187                                       | 62%                                      | 27%                                       | 49   | 7%<br>11%  | 34<br>12   |   | 89  |   | 32<br>44             | 65%   |
| Walton<br>FLVS       | MS       | 519<br>168         |                                 | 324                                       | 20%                                      | 62%                                       | 56<br>0  | 0%   | 26   |   | 86<br>47  | 27%   | 0                    | 79%<br>0%   |
| Baker                | MS<br>S  | 330                | 76<br>124                       | 75<br>134                                 | 45%<br>38%                               | 45%<br>41%                                | 52   | 16%  | 6  |   | 47  | 63%<br>34%  | 43                   | 83%   |
| Bradford             | S        | 354                | 78                              |   | 22%                                      | 64%                                       | 31   |  | 1  |   | 50  |   | 16                   | 52%   |
| DIAUIUIU             | <u>ა</u> | 304                | /8                              | 220                                       | 22%                                      | 04%                                       | 31   | 9%   |  | 1%  | 50  | 22%   | 10                   | JZ%   |

#### FSA, End of Course, and FSAA 2016 Participation and Performance Grades 3-High School Reading

| District     | Size | Number<br>Enrolled | #<br>Participated<br>in FSA w/<br>Accomm | #<br>Participated<br>in FSA w/o<br>Accomm | %<br>Participated<br>in FSA w/<br>Accomm | %<br>Participated<br>in FSA w/o<br>Accomm | Standards<br>Alternate<br>Assessment<br>(FSAA) | % Participated<br>in Florida<br>Standards<br>Alternate<br>Assessment | w/ Accomm<br>Who Scored<br>at Level 3<br>and Above | Accomm<br>Who Scored<br>at Level 3<br>and Above | w/o Accomm<br>Who Scored at<br>Level 3 and<br>Above | Who Scored at<br>Level 3 and<br>Above | Level 3 and<br>Above | % Taking<br>FSAA Who<br>Scored at<br>Level 3 and<br>Above |
|--------------|------|--------------------|--|---|--|---|--|--|--|---|---|---------------------------------------|----------------------|---|
| Calhoun      | S    | 253                | 157                                      | 57  | 62%                                      | 23%                                       | 35   | 14%  | 25   |   | 26  |                                       | 19                   |   |
| DeSoto       | S    | 358                | 132                                      | 152                                       | 37%                                      | 42%                                       | 60   | 17%  | 9  | 7.70  | 22  |                                       | 37                   |   |
| Dixie        | S    | 238                | 134                                      | 76  | 56%                                      | 32%                                       | 15   | 6%   | 25   |   | 30  |                                       | 15                   |   |
| Franklin     | S    | 148                | 53                                       | 71  | 36%                                      | 48%                                       | 9  |  | 6  |   | 10  |                                       | 6                    |   |
| Gadsden      | S    | 471                | 46                                       | 315                                       | 10%                                      | 67%                                       | 83   |  | 4  | ,,,   | 31  |                                       | 58                   |   |
| Gilchrist    | S    | 241                | 149                                      | 65  | 62%                                      | 27%                                       | 21   | 9%   | 23   |   | 24  |                                       | 12                   |   |
| Glades       | S    | 199                | 120                                      | 50  | 60%                                      | 25%                                       | 21   |  | 21   |   | 18  |                                       | 15                   |   |
| Gulf         | S    | 180                | 99                                       | 61  | 55%                                      | 34%                                       | 14   | 8%   | 5  |   | 20  | 33%                                   | 13                   |   |
| Hamilton     | S    | 109                | 23                                       | 58  | 21%                                      | 53%                                       | 23   | 21%  | 0  | 0%  | 4   |                                       | 12                   | 52%   |
| Hardee       | S    | 454                | 198                                      | 194                                       | 44%                                      | 43%                                       | 52   | 11%  | 8  | 4%  | 47  | 24%                                   | 33                   | 63%   |
| Holmes       | S    | 297                | 90                                       | 167                                       | 30%                                      | 56%                                       | 26   | 9%   | 7  | 8%  | 35  | 21%                                   | 13                   | 50%   |
| Jackson      | S    | 558                | 157                                      | 285                                       | 28%                                      | 51%                                       | 87   | 16%  | 15   | 10%   | 100   | 35%                                   | 46                   | 53%   |
| Jefferson    | S    | 54                 | 15                                       | 26  | 28%                                      | 48%                                       | 8  | 15%  | 0  | 0%  | 3   | 12%                                   | 7                    | 88%   |
| Lafayette    | S    | 116                | 73                                       | 26  | 63%                                      | 22%                                       | 13   | 11%  | 4  | 5%  | 9   | 35%                                   | 7                    | 54%   |
| Levy         | S    | 623                | 282                                      | 251                                       | 45%                                      | 40%                                       | 46   | 7%   | 16   | 6%  | 61  | 24%                                   | 18                   | 39%   |
| Liberty      | S    | 111                | 35                                       | 47  | 32%                                      | 42%                                       | 21   | 19%  | 6  | 17%   | 11  | 23%                                   | 19                   | 90%   |
| Madison      | S    | 225                | 1  | 196                                       | 0%                                       | 87%                                       | 20   | 9%   | 0  | 0%  | 24  | 12%                                   | 15                   | 75%   |
| Okeechobee   | S    | 855                | 226                                      | 531                                       | 26%                                      | 62%                                       | 60   | 7%   | 20   | 9%  | 96  | 18%                                   | 37                   | 62%   |
| Lake Wales   | S    | 210                | 41                                       | 150                                       | 20%                                      | 71%                                       | 15   | 7%   | 4  | 10%   | 17  | 11%                                   | 11                   | 73%   |
| Suwannee     | S    | 432                | 153                                      | 199                                       | 35%                                      | 46%                                       | 53   | 12%  | 7  | 5%  | 32  | 16%                                   | 30                   |   |
| Taylor       | S    | 245                | 41                                       | 143                                       | 17%                                      | 58%                                       | 36   | 15%  | 4  | 10%   | 35  | 24%                                   | 25                   | 69%   |
| Union        | S    | 226                | 123                                      | 77  | 54%                                      | 34%                                       | 23   | 10%  | 13   | 11%   | 32  | 42%                                   | 15                   | 65%   |
| Wakulla      | S    | 446                | 214                                      | 172                                       | 48%                                      | 39%                                       | 43   |  | 31   | 14%   | 83  |                                       | 24                   |   |
| Washington   | S    | 344                | 192                                      | 96  | 56%                                      | 28%                                       | 29   |  | 16   |   | 26  |                                       | 20                   |   |
| FSDB         | S    | 343                | 279                                      | 27  | 81%                                      | 8%  | 32   |  | 46   | 16%   | 5   |                                       | 19                   |   |
| Wash Special | S    | 28                 | 0  | 16  | 0%                                       | 57%                                       | 3  | 11%  | 0  |   | 0   |                                       | 0                    |   |
| FAU          | S    | 131                | 63                                       | 52  | 48%                                      | 40%                                       | 12   | 9%   | 12   |   | 35  |                                       | 8                    | 67%   |
| FSU          | S    | 105                | 22                                       | 83  | 21%                                      | 79%                                       | 0  | 0%   | 9  |   | 42  |                                       | 0                    | 0%  |
| FAMU         | S    | 12                 | 0  | 12  | 0%                                       | 100%                                      | 0  |  | 0  |   | 2   |                                       | 0                    |   |
| UF           | S    | 55                 | 0  | 54  | 0%                                       | 98%                                       | 0  |  | 0  |   | 16  |                                       | 0                    |   |
| State        |      | 222,883            | 58,812                                   | 129,489                                   | 26%                                      | 58%                                       | 22,827   | 10%  | 6,286  | 11%   | 28,571  | 22%                                   | 12,002               | 53%   |

#### FSA, End of Course, and FSAA 2016 Participation and Performance Grade 3 Math

| District     | Size | Number<br>Enrolled | #<br>Participated<br>in FSA w/<br>Accomm | #<br>Participated<br>in FSA w/o<br>Accomm | %<br>Participated<br>in FSA w/<br>Accomm | %<br>Participated<br>in FSA w/o<br>Accomm | # Participated<br>in Florida<br>Standards<br>Alternate<br>Assessment<br>(FSAA) | % Participated<br>in Florida<br>Standards<br>Alternate<br>Assessment | # Taking FSA<br>w/ Accomm<br>Who Scored<br>at Level 3<br>and Above | % Taking<br>FSA w/<br>Accomm<br>Who Scored<br>at Level 3<br>and Above | w/o Accomm<br>Who Scored at<br>Level 3 and<br>Above | Who Scored at<br>Level 3 and<br>Above | Level 3 and<br>Above | % Taking FSAA<br>Who Scored at<br>Level 3 and<br>Above |
|--------------|------|--------------------|--|---|--|---|--|--|--|---|---|---------------------------------------|----------------------|--|
| Broward      | VL   | 2,875              | 5  |   | 0%                                       | 90%                                       | 223  | 8%   | 3  | 60%   | 898   | 35%                                   | 102                  | 46%  |
| Dade         | VL   | 2,893              | 15                                       |   | 1%                                       | 86%                                       | 337  | 12%  | 5  | 33%   | 888   | 36%                                   | 214                  | 64%  |
| Duval        | VL   | 1,708              | 3  | 1,493                                     | 0%                                       | 87%                                       | 179  | 10%  | 1  | 33%   | 574   |                                       | 107                  | 60%  |
| Hillsborough | VL   | 2,534              | 3  | 2,277                                     | 0%                                       | 90%                                       | 227  | 9%   | 1  | 33%   | 695   | 31%                                   | 118                  | 52%  |
| Orange       | VL   | 1,722              | 2  | 1,493                                     | 0%                                       | 87%                                       | 168  | 10%  | 1  | 50%   | 371   | 25%                                   | 65                   | 39%  |
| Palm Beach   | VL   | 2,678              | 8  |   | 0%                                       | 91%                                       | 185  | 7%   | 3  | 38%   | 1,011   | 41%                                   | 85                   | 46%  |
| Pinellas     | VL   | 1,113              | 3  | 984                                       | 0%                                       | 88%                                       | 87   | 8%   | 0  | 0%  | 336   | 34%                                   | 32                   | 37%  |
| Brevard      | L    | 1,082              | 1  | 998                                       | 0%                                       | 92%                                       | 54   | 5%   | 0  | 0%  | 373   | 37%                                   | 20                   | 37%  |
| Collier      | L    | 490                | 0  | 440                                       | 0%                                       | 90%                                       | 42   | 9%   | 0  | 0%  | 156   | 35%                                   | 22                   | 52%  |
| Escambia     | L    | 569                | 1  | 512                                       | 0%                                       | 90%                                       | 51   | 9%   | 0  | 0%  | 137   | 27%                                   | 26                   | 51%  |
| Lake         | L    | 520                | 0  | 470                                       | 0%                                       | 90%                                       | 38   | 7%   | 0  | 0%  | 154   |                                       | 12                   | 32%  |
| Lee          | L    | 1,007              | 2  | 885                                       | 0%                                       | 88%                                       | 86   | 9%   | 1  | 50%   | 285   | 32%                                   | 43                   | 50%  |
| Manatee      | L    | 797                | 1  | 756                                       | 0%                                       | 95%                                       | 24   | 3%   | 1  | 100%  | 212   | 28%                                   | 7                    | 29%  |
| Marion       | L    | 560                | 0  | 511                                       | 0%                                       | 91%                                       | 39   | 7%   | 0  | 0%  | 100   | 20%                                   | 14                   | 36%  |
| Osceola      | L    | 515                | 2  | 402                                       | 0%                                       | 78%                                       | 98   | 19%  | 1  | 50%   | 85  |                                       | 53                   | 54%  |
| Pasco        | L    | 946                | 2  | 855                                       | 0%                                       | 90%                                       | 56   | 6%   | 0  | 0%  | 234   | 27%                                   | 24                   | 43%  |
| Polk         | L    | 898                | 1  | 784                                       | 0%                                       | 87%                                       | 99   | 11%  | 1  | 100%  | 205   |                                       | 41                   | 41%  |
| Saint Lucie  | L    | 438                | 1  | 390                                       | 0%                                       | 89%                                       | 32   | 7%   | 0  | 0%  | 116   | 30%                                   | 9                    | 28%  |
| Sarasota     | L    | 602                | 2  | 557                                       | 0%                                       | 93%                                       | 34   | 6%   | 0  | 0%  | 251   | 45%                                   | 19                   | 56%  |
| Seminole     | L    | 754                | 0  |   | 0%                                       | 90%                                       | 62   | 8%   | 0  | 0%  | 255   | 38%                                   | 35                   | 56%  |
| Volusia      | L    | 943                | 1  | 883                                       | 0%                                       | 94%                                       | 49   | 5%   | 0  | 0%  | 273   | 31%                                   | 20                   | 41%  |
| Alachua      | M    | 291                | 2  | 267                                       | 1%                                       | 92%                                       | 18   | 6%   | 1  | 50%   | 60  | 22%                                   | 8                    | 44%  |
| Bay          | М    | 449                | 1  | 417                                       | 0%                                       | 93%                                       | 24   | 5%   | 1  | 100%  | 165   | 40%                                   | 12                   | 50%  |
| Clay         | М    | 678                | 1  | 629                                       | 0%                                       | 93%                                       | 41   | 6%   | 0  | 0%  | 293   | 47%                                   | 18                   | 44%  |
| Hernando     | M    | 234                | 1  | 199                                       | 0%                                       | 85%                                       | 27   | 12%  | 0  | 0%  | 71  | 36%                                   | 10                   | 37%  |
| Leon         | M    | 391                | 2  | 351                                       | 1%                                       | 90%                                       | 32   | 8%   | 1  | 50%   | 134   | 38%                                   | 14                   | 44%  |
| Okaloosa     | M    | 326                | 1  | 284                                       | 0%                                       | 87%                                       | 34   | 10%  | 1  | 100%  | 156   |                                       | 22                   | 65%  |
| Saint Johns  | M    | 487                | 1  | 452                                       | 0%                                       | 93%                                       | 30   | 6%   | 0  | 0%  | 233   | 52%                                   | 15                   | 50%  |
| Santa Rosa   | M    | 285                | 2  | 249                                       | 1%                                       | 87%                                       | 31   | 11%  | 0  | 0%  | 121   | 49%                                   | 18                   | 58%  |
| Charlotte    | MS   | 260                | 1  | 231                                       | 0%                                       | 89%                                       | 27   | 10%  | 1  | 100%  | 76  | 33%                                   | 21                   | 78%  |
| Citrus       | MS   | 136                | 0  |   | 0%                                       | 88%                                       | 16   | 12%  | 0  |   | 38  |                                       | 8                    | 50%  |
| Columbia     | MS   | 126                | 1  | 108                                       | 1%                                       | 86%                                       | 11   | 9%   | 0  | 0%  | 49  |                                       | 7                    | 64%  |
| Flagler      | MS   | 123                | 0  | 106                                       | 0%                                       | 86%                                       | 15   | 12%  | 0  | 0%  | 35  |                                       | 6                    | 40%  |
| Hendry       | MS   | 96                 | 2  | 78  | 2%                                       | 81%                                       | 13   | 14%  | 0  | 0%  | 21  |                                       | 2                    | 15%  |
| Highlands    | MS   | 136                | 1  | 120                                       | 1%                                       | 88%                                       | 12   | 9%   | 0  | 0%  | 42  |                                       | 11                   | 92%  |
| Indian River | MS   | 220                | 0  |   | 0%                                       | 90%                                       | 13   | 6%   | 0  | 0%  | 52  | 26%                                   | 5                    | 38%  |
| Martin       | MS   | 243                | 2  | 222                                       | 1%                                       | 91%                                       | 11   | 5%   | 1  | 50%   | 91  |                                       | 5                    | 45%  |
| Monroe       | MS   | 134                | 0  | 121                                       | 0%                                       | 90%                                       | 11   | 8%   | 0  | 0%  | 52  |                                       | 8                    | 73%  |
| Nassau       | MS   | 145                | 0  |   | 0%                                       | 94%                                       | 3  | 2%   | 0  | 0%  | 73  |                                       | 1                    | 33%  |
| Putnam       | MS   | 163                | 1  | 136                                       | 1%                                       | 83%                                       | 22   | 13%  | 1  | 100%  | 38  |                                       | 16                   | 73%  |
| Sumter       | MS   | 88                 | 0  | 82  | 0%                                       | 93%                                       | 4  | 5%   | 0  | 0%  | 40  |                                       | 2                    | 50%  |
| Walton       | MS   | 81                 | 0  |   |  | 96%                                       | 3  | 4%   | 0  | 0,0   | 39  |                                       | 2                    | 67%  |
| FLVS         | MS   | 20                 | 0  |   | 0%                                       | 85%                                       | 0  |  | 0  | 0%  | 5   |                                       | 0                    | 0%   |
| Baker        | S    | 68                 | 0  | 57  | 0%                                       | 84%                                       | 8  | 12%  | 0  | 0%  | 32  |                                       | 6                    | 75%  |
| Bradford     | S    | 58                 | 1  | 50  | 2%                                       | 86%                                       | 4  | 7%   | 0  | 0%  | 13  | 26%                                   | 1                    | 25%  |

#### FSA, End of Course, and FSAA 2016 Participation and Performance Grade 3 Math

| District     | Size | Number<br>Enrolled | #<br>Participated<br>in FSA w/<br>Accomm | #<br>Participated<br>in FSA w/o<br>Accomm | %<br>Participated<br>in FSA w/<br>Accomm | %<br>Participated<br>in FSA w/o<br>Accomm | # Participated<br>in Florida<br>Standards<br>Alternate<br>Assessment<br>(FSAA) | % Participated<br>in Florida<br>Standards<br>Alternate<br>Assessment | w/ Accomm<br>Who Scored<br>at Level 3<br>and Above | at Level 3<br>and Above | w/o Accomm<br>Who Scored at<br>Level 3 and<br>Above | Who Scored at<br>Level 3 and<br>Above | Level 3 and<br>Above | % Taking FSAA<br>Who Scored at<br>Level 3 and<br>Above |
|--------------|------|--------------------|--|---|--|---|--|--|--|-------------------------|---|---------------------------------------|----------------------|--|
| Calhoun      | S    | 34                 | 0  | 30  | 0%                                       | 88%                                       | 3  | 9%   | 0  | 0%                      | 13  |                                       | 0                    | 0%   |
| DeSoto       | S    | 60                 | 0  | 51  | 0%                                       | 85%                                       | 9  | 1370   | 0  | 0%                      | 13  | 25%                                   | 4                    | 44%  |
| Dixie        | S    | 33                 | 0  | 32  | 0%                                       | 97%                                       | 1  | 3%   | 0  | 0%                      | 14  |                                       | 1                    | 100%   |
| Franklin     | S    | 31                 | 0  | 26  | 0%                                       | 84%                                       | 1  | 3%   | 0  | 0%                      | 4   | 15%                                   | 1                    | 100%   |
| Gadsden      | S    | 56                 | 0  | 46  | 0%                                       | 82%                                       | 10   |  | 0  | 0%                      |   |                                       | 9                    | 90%  |
| Gilchrist    | S    | 37                 | 0  | 33  | 0%                                       | 89%                                       | 3  | 070  | 0  | 0%                      | 19  |                                       | 1                    | 33%  |
| Glades       | S    | 40                 | 0  | 38  | 0%                                       | 95%                                       | 2  |  | 0  | 0%                      | 20  |                                       | 1                    | 50%  |
| Gulf         | S    | 24                 | 0  | 20  | 0%                                       | 83%                                       | 3  |  | 0  | 0%                      | 8   | 40%                                   | 3                    | 100%   |
| Hamilton     | S    | 23                 | 0  | 17  | 0%                                       | 74%                                       | 5  | 22%  | 0  | 0%                      | 7   | 41%                                   | 3                    | 60%  |
| Hardee       | S    | 70                 | 0  | 65  | 0%                                       | 93%                                       | 5  | 7%   | 0  | 0%                      | 41  | 63%                                   | 4                    | 80%  |
| Holmes       | S    | 47                 | 0  | 43  | 0%                                       | 91%                                       | 2  | 4%   | 0  | 0%                      | 15  | 35%                                   | 2                    | 100%   |
| Jackson      | S    | 102                | 0  | 90  | 0%                                       | 88%                                       | 10   | 10%  | 0  | 0%                      | 48  | 53%                                   | 4                    | 40%  |
| Jefferson    | S    | *                  | *  | *   | *  | *   | *  | *  | *  | *                       | *   | *                                     | *                    | *  |
| Lafayette    | S    | 19                 | 0  | 17  | 0%                                       | 89%                                       | 2  | 11%  | 0  | 0%                      | 7   | 41%                                   | 2                    | 100%   |
| Levy         | S    | 79                 | 0  | 69  | 0%                                       | 87%                                       | 6  | 8%   | 0  | 0%                      | 27  | 39%                                   | 2                    | 33%  |
| Liberty      | S    | 17                 | 0  | 15  | 0%                                       | 88%                                       | 2  | 12%  | 0  | 0%                      | 7   | 47%                                   | 2                    | 100%   |
| Madison      | S    | 37                 | 0  | 34  | 0%                                       | 92%                                       | 1  | 3%   | 0  | 0%                      | 11  | 32%                                   | 1                    | 100%   |
| Okeechobee   | S    | 102                | 0  | 89  | 0%                                       | 87%                                       | 9  | 9%   | 0  | 0%                      | 33  | 37%                                   | 6                    | 67%  |
| Lake Wales   | S    | 32                 | 0  | 29  | 0%                                       | 91%                                       | 3  | 9%   | 0  | 0%                      | 8   | 28%                                   | 3                    | 100%   |
| Suwannee     | S    | 53                 | 0  | 45  | 0%                                       | 85%                                       | 5  | 9%   | 0  | 0%                      | 13  | 29%                                   | 2                    | 40%  |
| Taylor       | S    | 49                 | 0  | 39  | 0%                                       | 80%                                       | 9  | 18%  | 0  | 0%                      | 16  | 41%                                   | 6                    | 67%  |
| Union        | S    | 31                 | 0  | 29  | 0%                                       | 94%                                       | 2  | 6%   | 0  | 0%                      | 22  | 76%                                   | 2                    | 100%   |
| Wakulla      | S    | 55                 | 0  | 52  | 0%                                       | 95%                                       | 2  | 4%   | 0  | 0%                      |   | 48%                                   | 0                    | 0%   |
| Washington   | S    | 49                 | 0  | 41  | 0%                                       | 84%                                       | 4  | 8%   | 0  | 0%                      | 18  | 44%                                   | 3                    | 75%  |
| FSDB         | S    | 30                 | 7  | 21  | 23%                                      | 70%                                       | 2  | 7%   | 0  | 0%                      | 2   | 10%                                   | 1                    | 50%  |
| Wash Special | S    | *                  | *  | *   | *  | *   | *  | *  | *  | *                       | *   | *                                     | *                    | *  |
| FAU          | S    | 21                 | 0  | 18  | 0%                                       | 86%                                       | 3  | 14%  | 0  | 0%                      | 11  | 61%                                   | 3                    | 100%   |
| FSU          | S    | 22                 | 0  | 22  | 0%                                       | 100%                                      | 0  |  | 0  | 0%                      | 14  | 64%                                   | 0                    | 0%   |
| FAMU         | S    | *                  | *  | *   | *  | *   | *  | *  | *  | *                       | *   | *                                     | *                    | *  |
| UF           | S    | 10                 | 0  | 10  | 0%                                       | 100%                                      | 0  | 0%   | 0  | 0%                      | 3   | 30%                                   | 0                    | 0%   |
| State        |      | 32,054             | 80                                       | 28,650                                    | 0%                                       | 89%                                       | 2,684  | 8%   | 24   | 30%                     | 9,980   | 35%                                   | 1,352                | 50%  |

#### FSA, End of Course, and FSAA 2016 Participation and Performance Grade 4 Math

|                       | 1        |                    |  | 1   |  |   | I  | I  | I  | I   | I   |                                       | I                    |   |
|-----------------------|----------|--------------------|--|---|--|---|--|--|--|---|---|---------------------------------------|----------------------|---|
| District              | Size     | Number<br>Enrolled | #<br>Participated<br>in FSA w/<br>Accomm | #<br>Participated<br>in FSA w/o<br>Accomm | %<br>Participated<br>in FSA w/<br>Accomm | %<br>Participated<br>in FSA w/o<br>Accomm | # Participated<br>in Florida<br>Standards<br>Alternate<br>Assessment<br>(FSAA) | % Participated<br>in Florida<br>Standards<br>Alternate<br>Assessment | w/ Accomm<br>Who Scored<br>at Level 3<br>and Above | Accomm<br>Who Scored<br>at Level 3<br>and Above | w/o Accomm<br>Who Scored at<br>Level 3 and<br>Above | Who Scored at<br>Level 3 and<br>Above | Level 3 and<br>Above | % Taking<br>FSAA Who<br>Scored at<br>Level 3 and<br>Above |
| Broward               | VL       | 3,261              | 6  |   | 0%                                       | 91%                                       | 222  | 7%   | 3  |   | 861   | 29%                                   | 97                   | 44%   |
| Dade                  | VL       | 2,884              | 15                                       |   | 1%                                       | 85%                                       | 369  | 13%  | 3  |   | 735   | 30%                                   | 233                  | 63%   |
| Duval<br>Hillsborough | VL<br>VL | 1,557<br>2,439     | <u>5</u>                                 | .,,                                       | 0%<br>0%                                 | 86%<br>90%                                | 188<br>228   | 12%<br>9%  | 0  |   | 512<br>601  | 38%<br>27%                            | 113<br>109           | 60%<br>48%  |
| Orange                | VL<br>VL | 1,862              | 3  |   | 0%                                       | 90%                                       | 149  |  | 3  |   | 340   | 20%                                   | 64                   | 43%   |
| Palm Beach            | VL       | 2,570              | 9  |   | 0%                                       | 90%                                       | 215  | 8%   | 4  |   | 813   | 35%                                   | 109                  | 51%   |
| Pinellas              | VL       | 1,040              | 0  |   | 0%                                       | 88%                                       | 95   |  | 0  |   | 309   | 34%                                   | 45                   | 47%   |
|                       | V L      |                    |  |   |  |   |  |  |  |   |   |                                       |                      |   |
| Brevard               | L        | 1,008              | 2  |   | 0%                                       | 92%                                       | 57<br>E0   | 6%   | 2  |   | 315   | 34%                                   | 26                   | 46%   |
| Collier               | L        | 537<br>549         | 0  |   | 0%<br>0%                                 | 90%<br>89%                                | 50<br>53   | 9%<br>10%  | 0  |   | 166<br>111  | 34%<br>23%                            | 27<br>29             | 54%<br>55%  |
| Escambia<br>Lake      | L        | 549                | 1  | 507                                       | 0%                                       | 89%<br>90%                                | 46   |  | 0  |   | 141   | 23%                                   | 29                   | 43%   |
| Lee                   | 1        | 885                | 3  |   | 0%                                       | 90%<br>89%                                | 66   | 7%   | 2  |   | 232   | 20%                                   | 30                   | 45%   |
| Manatee               | i i      | 733                | 1  | 687                                       | 0%                                       | 94%                                       | 36   | 5%   | 0  |   | 232   | 32%                                   | 12                   | 33%   |
| Marion                | <u> </u> | 447                | 2  |   | 0%                                       | 87%                                       | 45   | 10%  | 0  | • - •   | 95  | 24%                                   | 25                   | 56%   |
| Osceola               | i i      | 510                | 7  |   | 1%                                       | 80%                                       | 91   | 18%  | 3  |   | 91  | 22%                                   | 50                   | 55%   |
| Pasco                 | l        | 1.075              | 2  |   | 0%                                       | 89%                                       | 70   | 7%   | 1  | 50%   | 231   | 24%                                   | 42                   | 60%   |
| Polk                  | Ī        | 1,054              | 0  |   | 0%                                       | 89%                                       | 96   | 9%   | 0  |   | 204   | 22%                                   | 49                   | 51%   |
| Saint Lucie           | L        | 365                | 0  |   | 0%                                       | 89%                                       | 34   | 9%   | 0  | 0%  | 72  | 22%                                   | 14                   | 41%   |
| Sarasota              | L        | 595                | 0  |   | 0%                                       | 91%                                       | 48   | 8%   | 0  | 0%  | 221   | 41%                                   | 29                   | 60%   |
| Seminole              | L        | 890                | 1  | 806                                       | 0%                                       | 91%                                       | 62   | 7%   | 0  | 0%  | 245   | 30%                                   | 29                   | 47%   |
| Volusia               | L        | 924                | 2  | 859                                       | 0%                                       | 93%                                       | 51   | 6%   | 1  | 50%   | 240   | 28%                                   | 32                   | 63%   |
| Alachua               | M        | 328                | 3  | 297                                       | 1%                                       | 91%                                       | 19   | 6%   | 0  | 0%  | 72  | 24%                                   | 6                    | 32%   |
| Bay                   | M        | 435                | 0  |   | 0%                                       | 93%                                       | 20   | 5%   | 0  |   | 108   | 27%                                   | 12                   | 60%   |
| Clav                  | М        | 624                | 1  | 572                                       | 0%                                       | 92%                                       | 40   | 6%   | 0  |   | 222   | 39%                                   | 20                   | 50%   |
| Hernando              | М        | 196                | 0  | 175                                       | 0%                                       | 89%                                       | 14   | 7%   | 0  | 0%  | 45  | 26%                                   | 6                    | 43%   |
| Leon                  | М        | 385                | 3  | 343                                       | 1%                                       | 89%                                       | 31   | 8%   | 1  | 33%   | 112   | 33%                                   | 17                   | 55%   |
| Okaloosa              | М        | 431                | 0  | 384                                       | 0%                                       | 89%                                       | 43   | 10%  | 0  |   | 165   | 43%                                   | 31                   | 72%   |
| Saint Johns           | М        | 489                | 0  |   | 0%                                       | 94%                                       | 25   | 5%   | 0  |   | 246   | 53%                                   | 13                   | 52%   |
| Santa Rosa            | M        | 294                | 1  | 252                                       | 0%                                       | 86%                                       | 38   | 13%  | 1  | 100%  | 98  | 39%                                   | 20                   | 53%   |
| Charlotte             | MS       | 287                | 2  | 246                                       | 1%                                       | 86%                                       | 31   | 11%  | 1  | 50%   | 73  | 30%                                   | 23                   | 74%   |
| Citrus                | MS       | 157                | 0  | 131                                       | 0%                                       | 83%                                       | 23   | 15%  | 0  | 0%  | 55  | 42%                                   | 11                   | 48%   |
| Columbia              | MS       | 119                | 1  | 110                                       | 1%                                       | 92%                                       | 6  |  | 0  |   | 41  | 37%                                   | 1                    | 17%   |
| Flagler               | MS       | 153                | 0  |   | 0%                                       | 88%                                       | 12   | 8%   | 0  |   | 47  | 35%                                   | 7                    | 58%   |
| Hendry                | MS       | 109                | 1  | 71  | 1%                                       | 86%                                       | 12   | 11%  | 0  |   | 26  | 28%                                   | 3                    | 25%   |
| Highlands             | MS       | 110                | 1  | 95  | 1%                                       | 86%                                       | 10   | 9%   | 1  | 100%  | 22  | 23%                                   | 6                    | 60%   |
| Indian River          | MS       | 207                | 0  |   | 0%                                       | 91%                                       | 15   | 7%   | 0  |   | 58  | 31%                                   | 3                    | 20%   |
| Martin                | MS       | 220                | 1  | 199                                       | 0%                                       | 90%                                       | 13   | 6%   | 0  |   | 85  | 43%                                   | 8                    | 62%   |
| Monroe                | MS       | 109                | 0  | 100                                       | 0%                                       | 94%                                       | 6  | 6%   | 0  |   | 33  | 32%                                   | 3                    | 50%   |
| Nassau                | MS       | 134                | 0  |   | 0%                                       | 97%                                       | 4  | 3%   | 0  |   | 59  | 45%                                   | 4                    | 100%  |
| Putnam                | MS       | 161                | 0  |   | 0%                                       | 81%                                       | 27   | 17%  | 0  |   | 30  | 23%                                   | 24                   | 89%   |
| Sumter                | MS       | 80                 | 2  | 66  | 1%                                       | 83%<br>85%                                | 10   | 13%<br>11%   | 0  |   | 25  | 38%<br>37%                            | <u>6</u>             | 60%   |
| Walton<br>FLVS        | MS<br>MS | 88<br>17           | 0  |   | 2%<br>0%                                 | 85%<br>88%                                | 10   | 0%   | 0  |   | 28<br>8   |                                       | 5                    | 50%<br>0%   |
| Baker                 | S        | 43                 | 0  |   | 0%                                       | 88%<br>79%                                | 0  | 19%  | 0  |   | 8<br>7  | 21%                                   | <u>U</u>             | 75%   |
| Bradford              | S        | 50                 | 0  |   |  | 79%<br>96%                                | 8  | 19%  | 0  |   | 18  |                                       | 0                    | 100%  |
| DIAUIUIU              |          | 50                 | U  | 48  | U%                                       | 90%                                       |  | 2%   | U  | U%  | ١٥  | 38%                                   |                      | 100%  |

#### FSA, End of Course, and FSAA 2016 Participation and Performance Grade 4 Math

| District     | Size | Number<br>Enrolled | #<br>Participated<br>in FSA w/<br>Accomm | #<br>Participated<br>in FSA w/o<br>Accomm | %<br>Participated<br>in FSA w/<br>Accomm | %<br>Participated<br>in FSA w/o<br>Accomm | # Participated<br>in Florida<br>Standards<br>Alternate<br>Assessment<br>(FSAA) | % Participated<br>in Florida<br>Standards<br>Alternate<br>Assessment | # Taking FSA<br>w/ Accomm<br>Who Scored<br>at Level 3<br>and Above | Accomm<br>Who Scored<br>at Level 3<br>and Above | w/o Accomm<br>Who Scored at<br>Level 3 and<br>Above | Who Scored at<br>Level 3 and<br>Above | # Taking FSAA<br>Who Scored at<br>Level 3 and<br>Above | % Taking<br>FSAA Who<br>Scored at<br>Level 3 and<br>Above |
|--------------|------|--------------------|--|---|--|---|--|--|--|---|---|---------------------------------------|--|---|
| Calhoun      | S    | 46                 | 0  | 38  | 0%                                       | 83%                                       | 7  | 15%  | 0  | 070   | 13  |                                       | 3  | 43%   |
| DeSoto       | S    | 45                 | 0  | 35  | 0%                                       | 78%                                       | 10   |  | 0  | 0,0   | 10  |                                       | 6  | 60%   |
| Dixie        | S    | 36                 | 0  | 29  |  | 81%                                       | 4  | 1170   | 0  |   | 7   |                                       | 4  | 100%  |
| Franklin     | S    | 31                 | 1  | 25  | 3%                                       | 81%                                       | 3  | 1070   | 1  | 100%  | 5   |                                       | 3  | 100%  |
| Gadsden      | S    | 79                 | 0  | 63  |  | 80%                                       | 16   | 20%  | 0  |   | 16  |                                       | 10   | 63%   |
| Gilchrist    | S    | 28                 | 0  | 26  | 0%                                       | 93%                                       | 1  | 4%   | 0  | 070   | 6   |                                       | 0  | 0%  |
| Glades       | S    | 37                 | 0  | 32  | 0%                                       | 86%                                       | 3  | 8%   | 0  | 0%  | 8   | 25%                                   | 2  | 67%   |
| Gulf         | S    | 19                 | 0  | 16  | 0%                                       | 84%                                       | 2  | 11%  | 0  | 0%  | 4   | 25%                                   | 2  | 100%  |
| Hamilton     | S    | 14                 | 1  | 10  | 7%                                       | 71%                                       | 3  | 21%  | 0  | 0%  | 1   | 10%                                   | 2  | 67%   |
| Hardee       | S    | 57                 | 0  | 52  | 0%                                       | 91%                                       | 4  | 7%   | 0  | 0%  | 15  | 29%                                   | 3  | 75%   |
| Holmes       | S    | 46                 | 0  | 41  | 0%                                       | 89%                                       | 5  | 11%  | 0  | 0%  | 13  | 32%                                   | 3  | 60%   |
| Jackson      | S    | 79                 | 0  | 72  | 0%                                       | 91%                                       | 5  | 6%   | 0  | 0%  | 30  | 42%                                   | 4  | 80%   |
| Jefferson    | S    | *                  | *  | *   | *  | *   | *  | *  | *  | *   | *   | *                                     | *  | *   |
| Lafayette    | S    | 22                 | 0  | 17  | 0%                                       | 77%                                       | 5  | 23%  | 0  | 0%  | 5   | 29%                                   | 2  | 40%   |
| Levy         | S    | 89                 | 0  | 79  | 0%                                       | 89%                                       | 6  | 7%   | 0  | 0%  | 30  | 38%                                   | 4  | 67%   |
| Liberty      | S    | 18                 | 0  | 16  |  | 89%                                       | 1  | 6%   | 0  | 0%  | 8   |                                       | 1  | 100%  |
| Madison      | S    | 38                 | 0  | 34  | 0%                                       | 89%                                       | 3  | 8%   | 0  | 0%  | 10  | 29%                                   | 0  | 0%  |
| Okeechobee   | S    | 114                | 1  | 99  | 1%                                       | 87%                                       | 11   | 10%  | 0  | 0%  | 34  | 34%                                   | 9  | 82%   |
| Lake Wales   | S    | 34                 | 0  | 31  | 0%                                       | 91%                                       | 2  | 6%   | 0  | 0%  | 8   | 26%                                   | 2  | 100%  |
| Suwannee     | S    | 64                 | 0  | 50  | 0%                                       | 78%                                       | 12   | 19%  | 0  | 0%  | 7   | 14%                                   | 7  | 58%   |
| Taylor       | S    | 34                 | 0  | 26  |  | 76%                                       | 5  | 15%  | 0  | 0%  | 15  | 58%                                   | 3  | 60%   |
| Union        | S    | 33                 | 0  | 32  |  | 97%                                       | 1  | 3%   | 0  |   | 15  |                                       | 1  | 100%  |
| Wakulla      | S    | 60                 | 0  | 53  | 0%                                       | 88%                                       | 6  | 10%  | 0  |   | 22  |                                       | 4  | 67%   |
| Washington   | S    | 31                 | 0  | 28  | 0%                                       | 90%                                       | 3  | 10%  | 0  |   | 11  | 39%                                   | 1  | 33%   |
| FSDB         | S    | 33                 | 17                                       |   | 52%                                      | 30%                                       | 5  | 15%  | 1  | 6%  | 0   | 0%                                    | 1  | 20%   |
| Wash Special | S    | *                  | *  | *   | *  | *   | *  | *  | *  | *   | *   | *                                     | *  | *   |
| FAU          | S    | 22                 | 0  | 18  | 0%                                       | 82%                                       | 0  | 0%   | 0  | 0%  | 7   | 39%                                   | 0  | 0%  |
| FSU          | S    | 19                 | 0  | 19  |  | 100%                                      | 0  | 0%   | 0  |   | 12  |                                       | 0  | 0%  |
| FAMU         | S    | *                  | *  | *   | *  | *   | *  | *  | *  | *   | *   | *                                     | *  | *   |
| UF           | S    | *                  | *  | *   | *  | *   | *  | *  | *  | *   | *   | *                                     | *  | *   |
| State        |      | 32,117             | 99                                       | 28,617                                    | 0%                                       | 89%                                       | 2,812  | 9%   | 34   | 34%   | 8,754   | 31%                                   | 1,497  | 53%   |

#### FSA, End of Course, and FSAA 2016 Participation and Performance Grade 5 Math

|                      | 1        |                    | 1  |   | I  |   | 1  | 1  | I  | I   | I   |   | I                    |   |
|----------------------|----------|--------------------|--|---|--|---|--|--|--|---|---|---|----------------------|---|
| District             | Size     | Number<br>Enrolled | #<br>Participated<br>in FSA w/<br>Accomm | #<br>Participated<br>in FSA w/o<br>Accomm | %<br>Participated<br>in FSA w/<br>Accomm | %<br>Participated<br>in FSA w/o<br>Accomm | # Participated<br>in Florida<br>Standards<br>Alternate<br>Assessment<br>(FSAA) | % Participated<br>in Florida<br>Standards<br>Alternate<br>Assessment | w/ Accomm<br>Who Scored<br>at Level 3<br>and Above | Accomm<br>Who Scored<br>at Level 3<br>and Above | w/o Accomm<br>Who Scored at<br>Level 3 and<br>Above | % Taking FSA<br>w/o Accomm<br>Who Scored at<br>Level 3 and<br>Above | Level 3 and<br>Above | % Taking<br>FSAA Who<br>Scored at<br>Level 3 and<br>Above |
| Broward              | VL       | 3,012              | 1,055                                    | 1,617                                     | 35%                                      | 54%                                       | 242  | 8%   | 190  | 18%   | 498   | 31%   | 98                   | 40%   |
| Dade                 | VL       | 2,750              | 1,188                                    | 1,127                                     | 43%                                      | 41%                                       | 367  | 13%  | 253  | 21%   | 367   | 33%   | 216                  | 59%   |
| Duval                | VL       | 1,481              | 682                                      | 565                                       | 46%                                      | 38%                                       | 202  | 14%  | 134  |   | 198   | 35%   | 132                  | 65%   |
| Hillsborough         | VL       | 2,420              | 612                                      | 1,543                                     | 25%                                      | 64%                                       | 240  | 10%  | 79   |   | 356   | 23%   | 129                  | 54%<br>31%  |
| Orange<br>Palm Beach | VL<br>VL | 1,587<br>2,422     | 1,077<br>1,332                           | 312<br>851                                | 68%<br>55%                               | 20%<br>35%                                | 152<br>196   | 10%<br>8%  | 159<br>344   |   | 93<br>352   | 30%<br>41%  | 47<br>90             | 46%   |
| Pinellas             | VL<br>VL | 890                | 325                                      | 426                                       | 37%                                      | 48%                                       | 118  |  | 58   |   | 163   | 38%   | 56                   |   |
|                      | V L      |                    |  |   |  |   |  |  |  |   |   |   |                      |   |
| Brevard              | <u>L</u> | 955                | 432                                      | 429                                       | 45%                                      | 45%                                       | 66   |  | 50   |   | 186   |   | 33                   | 50%   |
| Collier              | L L      | 554                | 225                                      | 252                                       | 41%                                      | 45%                                       | 54   |  | 53   |   | 89  |   | 35                   | 65%   |
| Escambia             | L L      | 473                | 312                                      | 101                                       | 66%                                      | 21%                                       | 55   |  | 44   |   | 40  |   | 33                   | 60%   |
| Lake                 | <u> </u> | 490                | 297                                      | 132                                       | 61%                                      | 27%                                       | 53   |  | 23   |   | 41  | 31%   | 21                   | 40%<br>47%  |
| Lee<br>Manatee       | L        | 929<br>547         | 534<br>234                               | 295<br>269                                | 57%<br>43%                               | 32%<br>49%                                | 72<br>30   |  | 109<br>28  |   | 91<br>96  | 31%<br>36%  | 34                   | 23%   |
| Marion               | <u> </u> | 422                | 268                                      | 107                                       | 64%                                      | 25%                                       | 38   |  | 11   |   | 32  |   | 15                   | 39%   |
| Osceola              | <u> </u> | 523                | 200                                      | 141                                       | 53%                                      | 27%                                       | 92   |  | 38   |   | 33  |   | 50                   | 54%   |
| Pasco                | <u> </u> | 847                | 559                                      | 222                                       | 66%                                      | 26%                                       | 52   |  | 65   |   | 74  | 33%   | 28                   | 54%   |
| Polk                 | <u> </u> | 970                | 516                                      | 336                                       | 53%                                      | 35%                                       | 102  |  | 18   |   | 59  |   | 38                   | 37%   |
| Saint Lucie          | <u> </u> | 341                | 198                                      | 105                                       | 58%                                      | 31%                                       | 32   |  | 15   |   | 35  | 33%   | 13                   | 41%   |
| Sarasota             | i i      | 546                | 245                                      | 267                                       | 45%                                      | 49%                                       | 31   |  | 55   |   | 104   | 39%   | 12                   | 39%   |
| Seminole             | Ī        | 712                | 275                                      | 358                                       | 39%                                      | 50%                                       | 57   |  | 28   |   | 116   |   | 18                   | 32%   |
| Volusia              | L        | 911                | 617                                      | 224                                       |  | 25%                                       | 57   | 6%   | 112  | 18%   | 60  | 27%   | 24                   |   |
| Alachua              | M        | 300                | 180                                      | 75  | 60%                                      | 25%                                       | 23   | 8%   | 15   | 8%  | 31  | 41%   | 7                    | 30%   |
| Bay                  | M        | 391                | 225                                      | 133                                       | 58%                                      | 34%                                       | 26   |  | 28   |   | 58  |   | 17                   | 65%   |
| Clav                 | M        | 613                | 256                                      | 297                                       | 42%                                      | 48%                                       | 52   |  | 52   |   | 97  | 33%   | 28                   | 54%   |
| Hernando             | M        | 173                | 114                                      | 41  | 66%                                      | 24%                                       | 12   |  | 13   |   | 18  |   | 5                    | 42%   |
| Leon                 | M        | 361                | 144                                      | 164                                       | 40%                                      | 45%                                       | 49   | 14%  | 23   |   | 57  | 35%   | 24                   | 49%   |
| Okaloosa             | M        | 356                | 176                                      | 121                                       | 49%                                      | 34%                                       | 49   | 14%  | 48   | 27%   | 62  | 51%   | 39                   | 80%   |
| Saint Johns          | M        | 443                | 265                                      | 143                                       | 60%                                      | 32%                                       | 30   |  | 68   |   | 85  |   | 11                   | 37%   |
| Santa Rosa           | M        | 275                | 87                                       | 158                                       | 32%                                      | 57%                                       | 26   | 9%   | 23   | 26%   | 68  | 43%   | 14                   | 54%   |
| Charlotte            | MS       | 222                | 109                                      | 81  |  | 36%                                       | 31   |  | 22   |   | 23  |   | 24                   | 77%   |
| Citrus               | MS       | 151                | 100                                      | 36  |  | 24%                                       | 14   |  | 18   |   | 22  |   | 5                    | 36%   |
| Columbia             | MS       | 108                | 58                                       |   |  | 40%                                       | 5  |  | 9  |   | 17  |   | 2                    | 40%   |
| Flagler              | MS       | 159                | 110                                      | 40  |  | 25%                                       | 6  | 4%   | 13   |   | 9   |   | 4                    | 67%   |
| Hendry               | MS       | 65                 | 23                                       | 34  | 35%                                      | 52%                                       | 8  |  | 2  |   | 10  |   | 1                    | 13%   |
| Highlands            | MS       | 166                | 114                                      | 30  |  | 18%                                       | 17   |  | 12   |   | 16  |   | 8                    | 47%   |
| Indian River         | MS       | 228                | 68                                       | 135                                       | 30%                                      | 59%                                       | 20   |  | 10   |   | 35  |   | 10                   | 50%   |
| Martin               | MS       | 228                | 144                                      | 67  | 63%                                      | 29%                                       | 12   |  | 35<br>9  |   | 44  | 66%   | 9                    | 75%   |
| Monroe               | MS<br>MS | 98<br>126          | 61<br>98                                 | 25<br>23                                  |  | 26%<br>18%                                | 4  | 9%<br>3%   | 31   |   | 14<br>14  |   | 3                    | 33%<br>50%  |
| Nassau<br>Putnam     | MS       | 150                | 103                                      | 23  |  | 18%                                       | 19   |  | 18   |   | 9   |   | 11                   | 50%   |
| Sumter               | MS       | 104                | 79                                       | 17  |  | 16%                                       | 8  | 8%   | 13   |   | 12  |   | 11                   | 38%   |
| Walton               | MS       | 81                 | 41                                       | 36  |  | 44%                                       | 4  |  | 13   |   | 12  |   | 2                    | 50%   |
| FLVS                 | MS       | 13                 | 8  |   |  | 38%                                       | 0  | 0%   | 2  |   | 12  | 20%   | 0                    | 0%  |
| Baker                | S        | 46                 |  |   |  | 26%                                       | 6  | 13%  | 9  |   | 8   |   | 3                    | 50%   |
| Bradford             | S        | 63                 |  |   |  | 60%                                       | 5  |  | 3  | 0270  | 13  |   | 3                    | 60%   |
|                      |          | . 50               |  | - 00                                      | . 5570                                   | 5570                                      |  | 370  |  |   | . 10  | 5 170   |                      | 5570  |

#### FSA, End of Course, and FSAA 2016 Participation and Performance Grade 5 Math

| District     | Size | Number<br>Enrolled | #<br>Participated<br>in FSA w/<br>Accomm | #<br>Participated<br>in FSA w/o<br>Accomm | %<br>Participated<br>in FSA w/<br>Accomm | %<br>Participated<br>in FSA w/o<br>Accomm | # Participated<br>in Florida<br>Standards<br>Alternate<br>Assessment<br>(FSAA) | % Participated<br>in Florida<br>Standards<br>Alternate<br>Assessment | # Taking FSA<br>w/ Accomm<br>Who Scored<br>at Level 3<br>and Above | % Taking<br>FSA w/<br>Accomm<br>Who Scored<br>at Level 3<br>and Above | w/o Accomm | % Taking FSA<br>w/o Accomm<br>Who Scored at<br>Level 3 and<br>Above | # Taking FSAA<br>Who Scored at<br>Level 3 and<br>Above | % Taking<br>FSAA Who<br>Scored at<br>Level 3 and<br>Above |
|--------------|------|--------------------|--|---|--|---|--|--|--|---|------------|---|--|---|
| Calhoun      | S    | 34                 | 20                                       | 10  | 59%                                      | 29%                                       | 3  | 9%   | 5  | 25%   | 6          | 60%   | 1  | 33%   |
| DeSoto       | S    | 40                 | 9  | 26  | 23%                                      | 65%                                       | 5  | 13%  | 0  | 0%  | 4          | 15%   | 3  | 60%   |
| Dixie        | S    | 29                 | 16                                       | 11  | 55%                                      | 38%                                       | 1  | 3%   | 5  | 31%   | 4          | 36%   | 1  | 100%  |
| Franklin     | S    | 12                 | 4  | 5   | 33%                                      | 42%                                       | 0  | 0%   | 0  | 0%  | 0          | 0%  | 0  | 070   |
| Gadsden      | S    | 76                 | 21                                       | 45  | 28%                                      | 59%                                       | 9  | 12%  | 8  | 38%   | 7          | 16%   | 3  | 33%   |
| Gilchrist    | S    | 26                 | 19                                       | 5   | 73%                                      | 19%                                       | 2  | 8%   | 8  | 42%   | 2          | 40%   | 1  | 50%   |
| Glades       | S    | 27                 | 18                                       | 3   | 67%                                      | 11%                                       | 6  | 22%  | 3  | 17%   | 0          | 0%  | 4  | 67%   |
| Gulf         | S    | 29                 | 18                                       | 8   | 62%                                      | 28%                                       | 2  | 7%   | 0  | 0%  | 4          | 50%   | 2  | 100%  |
| Hamilton     | S    | 11                 | 6  | 3   | 55%                                      | 27%                                       | 0  | 0%   | 0  | 0%  | 1          | 33%   | 0  | 0%  |
| Hardee       | S    | 76                 | 53                                       | 14  | 70%                                      | 18%                                       | 8  | 11%  | 9  | 17%   | 8          | 57%   | 4  | 50%   |
| Holmes       | S    | 49                 | 22                                       | 23  | 45%                                      | 47%                                       | 3  | 6%   | 4  | 18%   | 3          | 13%   | 3  | 100%  |
| Jackson      | S    | 81                 | 23                                       | 41  | 28%                                      | 51%                                       | 14   | 17%  | 0  | 0%  | 13         | 32%   | 7  | 50%   |
| Jefferson    | S    | *                  | *  | *   | *  | *   | *  | *  | *  | *   | *          | *   | *  | *   |
| Lafayette    | S    | 17                 | 13                                       | 1   | 76%                                      | 6%  | 3  | 18%  | 3  | 23%   | 0          | 0%  | 0  | 0%  |
| Levy         | S    | 72                 | 32                                       | 30  | 44%                                      | 42%                                       | 5  | 7%   | 3  | 9%  | 6          | 20%   | 2  | 40%   |
| Liberty      | S    | *                  | *  | *   | *  | *   | *  | *  | *  | *   | *          | *   | *  | *   |
| Madison      | S    | 38                 | 0  | 37  | 0%                                       | 97%                                       | 1  | 3%   | 0  | 0%  | 5          | 14%   | 0  |   |
| Okeechobee   | S    | 141                | 28                                       | 104                                       | 20%                                      | 74%                                       | 7  | 5%   | 5  | 18%   | 22         | 21%   | 2  | 29%   |
| Lake Wales   | S    | 41                 | 23                                       | 17  | 56%                                      | 41%                                       | 0  | 0%   | 2  |   | 4          | 24%   | 0  |   |
| Suwannee     | S    | 53                 | 38                                       | 7   | 72%                                      | 13%                                       | 5  | 9%   | 4  | 11%   | 1          | 14%   | 4  | 80%   |
| Taylor       | S    | 36                 | 0  | 32  | 0%                                       | 89%                                       | 4  | 11%  | 0  | 0%  | 14         | 44%   | 4  | 100%  |
| Union        | S    | 31                 | 24                                       | 5   | 77%                                      | 16%                                       | 2  | 6%   | 8  | 33%   | 3          | 60%   | 2  | 100%  |
| Wakulla      | S    | 62                 | 38                                       | 21  | 61%                                      | 34%                                       | 2  | 3%   | 11   | 29%   | 12         | 57%   | 2  | 100%  |
| Washington   | S    | 49                 | 33                                       | 12  | 67%                                      | 24%                                       | 4  | 8%   | 4  | 12%   | 3          | 25%   | 3  | 75%   |
| FSDB         | S    | 35                 | 13                                       | 19  | 37%                                      | 54%                                       | 3  | 9%   | 0  | 0%  | 4          | 21%   | 1  | 33%   |
| Wash Special | S    | *                  | *  | *   | *  | *   | *  | *  | *  | *   | *          | *   | *  | *   |
| FAU          | S    | 20                 | 13                                       | 6   | 65%                                      | 30%                                       | 1  | 5%   | 5  | 38%   | 5          | 83%   | 1  | 100%  |
| FSU          | S    | 17                 | 3  | 14  | 18%                                      | 82%                                       | 0  | 0%   | 0  | 0%  | 6          | 43%   | 0  | 0%  |
| FAMU         | S    | *                  | *  | *   | *  | *   | *  | *  | *  | *   | *          | *   | *  | *   |
| UF           | S    | *                  | *  | *   | *  | *   | *  | *  | *  | *   | *          | *   | *  | *   |
| State        |      | 29,832             | 14,365                                   | 11,977                                    | 48%                                      | 40%                                       | 2,833  | 9%   | 2,482  | 17%   | 3,960      | 33%   | 1,414  | 50%   |

#### FSA, End of Course, and FSAA 2016 Participation and Performance Grade 6 Math

|                      | 1        |                    |  | 1   |  |   | I  | I  |  | 1   | 1   |                                       |                      |   |
|----------------------|----------|--------------------|--|---|--|---|--|--|--|---|---|---------------------------------------|----------------------|---|
| District             | Size     | Number<br>Enrolled | #<br>Participated<br>in FSA w/<br>Accomm | #<br>Participated<br>in FSA w/o<br>Accomm | %<br>Participated<br>in FSA w/<br>Accomm | %<br>Participated<br>in FSA w/o<br>Accomm | # Participated<br>in Florida<br>Standards<br>Alternate<br>Assessment<br>(FSAA) | % Participated<br>in Florida<br>Standards<br>Alternate<br>Assessment | w/ Accomm<br>Who Scored<br>at Level 3<br>and Above | Accomm<br>Who Scored<br>at Level 3<br>and Above | w/o Accomm<br>Who Scored at<br>Level 3 and<br>Above | Who Scored at<br>Level 3 and<br>Above | Level 3 and<br>Above | % Taking<br>FSAA Who<br>Scored at<br>Level 3 and<br>Above |
| Broward              | VL       | 2,592              | 520                                      | 1,748                                     | 20%                                      | 67%                                       | 224  | 9%   | 70   | 13%   | 394   | 23%                                   | 103                  | 46%   |
| Dade                 | VL       | 2,692              | 876                                      | 1,313                                     | 33%                                      | 49%                                       | 325  | 12%  | 113  | 13%   | 282   | 21%                                   | 169                  | 52%   |
| Duval                | VL       | 1,210              | 136                                      | 840                                       | 11%                                      | 69%                                       | 169  | 14%  | 18   |   | 154   | 18%                                   | 98                   | 58%   |
| Hillsborough         | VL       | 2,168              | 475                                      | 1,406                                     | 22%                                      | 65%                                       | 215  | 10%  | 47   |   | 209   | 15%                                   | 101                  | 47%   |
| Orange<br>Palm Beach | VL<br>VL | 1,564<br>2,271     | 607<br>1,192                             | 709<br>818                                | 39%<br>52%                               | 45%<br>36%                                | 164<br>200   | 10%<br>9%  | 67<br>207  | 11%<br>17%                                      | 88<br>206   | 12%<br>25%                            | 66<br>93             | 40%<br>47%  |
| Pinellas             | VL<br>VL | 801                | 255                                      | 404                                       | 32%                                      | 50%                                       | 88   |  | 12   |   | 62  |                                       | 49                   |   |
|                      | V L      |                    |  |   |  |   |  |  |  |   |   |                                       |                      |   |
| Brevard              | <u> </u> | 914                | 413                                      | 388                                       | 45%                                      | 42%                                       | 84   | 9%   | 63   |   | 156   |                                       | 30                   | 36%   |
| Collier              | <u>L</u> | 465                | 251                                      | 148                                       | 54%                                      | 32%                                       | 54   |  | 51   |   | 37  |                                       | 29                   | 54%   |
| Escambia             | L L      | 426                | 192                                      | 166                                       | 45%                                      | 39%                                       | 53   | 12%  | 13   |   | 28  |                                       | 19                   | 36%   |
| Lake                 | <u> </u> | 466<br>800         | 187                                      | 205                                       | 40%                                      | 44%<br>42%                                | 49   | 11%<br>9%  | 12   |   | 26  |                                       | 24                   | 49%   |
| Lee<br>Manatee       | L<br>I   | 473                | 335<br>178                               | 338<br>230                                | 42%<br>38%                               | 42%                                       | 69<br>27   | 6%   | 32<br>20   |   | 53<br>37  |                                       | 29<br>11             | 42%<br>41%  |
| Marion               | -        | 473                | 178                                      | 167                                       | 46%                                      | 39%                                       | 50   | 12%  | 7  | 4%  | 22  |                                       | 25                   | 50%   |
| Osceola              | <u> </u> | 491                | 196                                      | 284                                       | 21%                                      | 58%                                       | 76   | 15%  | 5  |   | 28  |                                       | 27                   | 36%   |
| Pasco                | <u> </u> | 795                | 402                                      | 259                                       | 51%                                      | 33%                                       | 91   | 11%  | 26   |   | 60  |                                       | 46                   | 51%   |
| Polk                 | <u> </u> | 968                | 308                                      | 529                                       | 32%                                      | 55%                                       | 95   | 10%  | 20   | 1%  | 46  |                                       | 43                   | 45%   |
| Saint Lucie          | <u> </u> | 326                | 191                                      | 79  | 59%                                      | 24%                                       | 33   | 10%  | 13   |   | 29  |                                       | 14                   | 42%   |
| Sarasota             | Ī        | 473                | 230                                      | 193                                       | 49%                                      | 41%                                       | 40   |  | 43   |   | 68  |                                       | 22                   | 55%   |
| Seminole             | Ī        | 683                | 101                                      | 498                                       | 15%                                      | 73%                                       | 60   |  | 9  |   | 95  |                                       | 31                   | 52%   |
| Volusia              | L        | 855                | 215                                      | 538                                       | 25%                                      | 63%                                       | 71   | 8%   | 16   | 7%  | 77  | 14%                                   | 53                   |   |
| Alachua              | М        | 253                | 127                                      | 88  | 50%                                      | 35%                                       | 22   | 9%   | 4  | 3%  | 12  | 14%                                   | 7                    | 32%   |
| Bay                  | M        | 328                | 186                                      | 109                                       | 57%                                      | 33%                                       | 29   |  | 7  |   | 34  |                                       | 20                   | 69%   |
| Clav                 | M        | 503                | 253                                      | 202                                       | 50%                                      | 40%                                       | 40   | 8%   | 53   |   | 90  |                                       | 24                   | 60%   |
| Hernando             | M        | 168                | 124                                      | 23  | 74%                                      | 14%                                       | 15   | 9%   | 19   |   | 7   |                                       | 9                    | 60%   |
| Leon                 | М        | 338                | 94                                       | 203                                       | 28%                                      | 60%                                       | 30   | 9%   | 11   | 12%   | 38  | 19%                                   | 13                   | 43%   |
| Okaloosa             | M        | 346                | 154                                      | 122                                       | 45%                                      | 35%                                       | 52   | 15%  | 44   | 29%   | 36  | 30%                                   | 37                   | 71%   |
| Saint Johns          | M        | 446                | 243                                      | 156                                       | 54%                                      | 35%                                       | 34   | 8%   | 46   |   | 60  |                                       | 15                   | 44%   |
| Santa Rosa           | M        | 270                | 82                                       | 143                                       | 30%                                      | 53%                                       | 42   | 16%  | 15   | 18%   | 37  | 26%                                   | 32                   | 76%   |
| Charlotte            | MS       | 233                | 36                                       | 160                                       | 15%                                      | 69%                                       | 32   |  | 4  |   | 12  |                                       | 26                   | 81%   |
| Citrus               | MS       | 127                | 88                                       | 14  | 69%                                      | 11%                                       | 18   |  | 8  |   | 5   |                                       | 9                    | 0070  |
| Columbia             | MS       | 119                | 28                                       | 68  | 24%                                      | 57%                                       | 14   | 12%  | 0  |   | 15  |                                       | 6                    | 43%   |
| Flagler              | MS       | 138                | 71                                       | 54  | 51%                                      | 39%                                       | 6  |  | 5  |   | 13  |                                       | 1                    | 17%   |
| Hendry               | MS       | 84                 | 14                                       | 55  | 17%                                      | 65%                                       | 5  |  | 3  |   | 9   |                                       | 1                    | 20%   |
| Highlands            | MS       | 135                | 94                                       | 25  | 70%                                      | 19%                                       | 12   | 9%   | 6  |   | 9   |                                       | 7                    | 58%   |
| Indian River         | MS       | 193                | 102                                      | 63  | 53%                                      | 33%                                       | 16   | 8%   | 6  |   | 17  |                                       | 12                   | 75%   |
| Martin               | MS       | 224                | 85                                       | 100                                       | 38%                                      | 45%                                       | 23   | 10%  | 13   |   | 23  | 23%                                   | 13                   | 57%   |
| Monroe               | MS<br>MS | 106<br>122         | 74<br>66                                 | 24<br>38                                  | 70%<br>54%                               | 23%<br>31%                                | 6<br>15  | 6%<br>12%  | 12<br>10   |   | 10<br>12  |                                       | 6                    | 100%<br>47%   |
| Nassau               | MS       | 130                | 26                                       | 38<br>81                                  | 20%                                      | 62%                                       | 15   | 15%  | 10   | 8%  | 13  |                                       | 14                   | 74%   |
| Putnam<br>Sumter     | MS       | 130                | 75                                       | 29  | 65%                                      | 25%                                       | 19   | 4%   |  | 9%  | 16  |                                       | 14                   | 80%   |
| Walton               | MS       | 52                 | 12                                       | 34  | 23%                                      | 25%<br>65%                                | 3  | 8%   | 0  |   | 8   |                                       | 4                    | 75%   |
| FLVS                 | MS       | 16                 | 9  | 6   |  | 38%                                       | 0  | 0%   | 2  | 22%   | 6   |                                       | 0                    | 0%  |
| Baker                | S        | 38                 | 25                                       | 3   | 66%                                      | 8%  | 5  | 13%  | 7  | 28%   | 1   | 33%                                   | <u> </u>             | 100%  |
| Bradford             | S        | 38                 |  | 10  |  | 26%                                       | 6  |  | 2  |   | 2   |                                       | 5                    |   |
|                      |          |                    |  | 10  |  | 2070                                      |  | . 370  |  |   |   | 2370                                  | V                    | 5570  |

#### FSA, End of Course, and FSAA 2016 Participation and Performance Grade 6 Math

| District     | Size | Number<br>Enrolled | # Participated in FSA w/ Accomm | #<br>Participated<br>in FSA w/o<br>Accomm | %<br>Participated<br>in FSA w/<br>Accomm | %<br>Participated<br>in FSA w/o<br>Accomm | # Participated<br>in Florida<br>Standards<br>Alternate<br>Assessment<br>(FSAA) | % Participated<br>in Florida<br>Standards<br>Alternate<br>Assessment | # Taking FSA<br>w/ Accomm<br>Who Scored<br>at Level 3<br>and Above | % Taking<br>FSA w/<br>Accomm<br>Who Scored<br>at Level 3<br>and Above | w/o Accomm | % Taking FSA<br>w/o Accomm<br>Who Scored at<br>Level 3 and<br>Above | # Taking FSAA<br>Who Scored at<br>Level 3 and<br>Above | % Taking<br>FSAA Who<br>Scored at<br>Level 3 and<br>Above |
|--------------|------|--------------------|---------------------------------|---|--|---|--|--|--|---|------------|---|--|---|
| Calhoun      | S    | 37                 | 25                              | 3   | 68%                                      | 8%  | 7  | 19%  | 3  | 12%   | 2          | 67%   | 4  | 57%   |
| DeSoto       | S    | 53                 | 47                              | 1   | 89%                                      | 2%  | 5  | 9%   | 2  | 4%  | 0          | 0%  | 2  | 40%   |
| Dixie        | S    | 40                 | 32                              | 3   | 80%                                      | 8%  | 4  | 10%  | 6  | 19%   | 0          | 0%  | 4  | 100%  |
| Franklin     | S    | 24                 | 13                              | 8   | 54%                                      | 33%                                       | 3  | 13%  | 4  | 31%   | 1          | 13%   | 1  | 33%   |
| Gadsden      | S    | 67                 | 0                               | 54  | 0%                                       | 81%                                       | 12   | 18%  | 0  | 0%  | 8          | 15%   | 10   | 83%   |
| Gilchrist    | S    | 20                 | 13                              | 4   | 65%                                      | 20%                                       | 3  | 15%  | 2  | 15%   | 3          | 75%   | 0  |   |
| Glades       | S    | 29                 | 26                              | 1   | 90%                                      | 3%  | 0  | 0%   | 9  | 35%   | 1          | 100%  | 0  | 0%  |
| Gulf         | S    | 20                 | 17                              | 2   | 85%                                      | 10%                                       | 1  | 5%   | 3  | 18%   | 1          | 50%   | 1  | 100%  |
| Hamilton     | S    | 16                 | 9                               | 3   | 56%                                      | 19%                                       | 3  | 19%  | 1  | 11%   | 2          | 67%   | 1  | 33%   |
| Hardee       | S    | 61                 | 44                              | 8   | 72%                                      | 13%                                       | 7  | 11%  | 1  | 2%  | 3          | 38%   | 5  | 71%   |
| Holmes       | S    | 42                 | 16                              | 21  | 38%                                      | 50%                                       | 3  | 7%   | 1  | 6%  | 2          | 10%   | 0  | 0%  |
| Jackson      | S    | 75                 | 41                              | 15  | 55%                                      | 20%                                       | 14   | 19%  | 2  | 5%  | 10         | 67%   | 7  | 50%   |
| Jefferson    | S    | *                  | *                               | *   | *  | *   | *  | *  | *  | *   | *          | *   | *  | *   |
| Lafayette    | S    | 14                 | 12                              | 0   | 86%                                      | 0%  | 2  | 14%  | 3  | 25%   | 0          | 0%  | 1  | 50%   |
| Levy         | S    | 78                 | 53                              | 17  | 68%                                      | 22%                                       | 4  | 5%   | 1  | 2%  | 7          | 41%   | 3  | 75%   |
| Liberty      | S    | 19                 | 9                               | 4   | 47%                                      | 21%                                       | 5  | 26%  | 0  | 0%  | 1          | 25%   | 4  | 80%   |
| Madison      | S    | 21                 | 0                               | 19  | 0%                                       | 90%                                       | 2  | 10%  | 0  | 0%  | 4          | 21%   | 2  | 100%  |
| Okeechobee   | S    | 115                | 85                              | 26  | 74%                                      | 23%                                       | 3  | 3%   | 9  | 11%   | 9          | 35%   | 0  | 0%  |
| Lake Wales   | S    | 10                 | 0                               | 10  | 0%                                       | 100%                                      | 0  | 0%   | 0  | 0%  | 10         | 100%  | 0  | 0%  |
| Suwannee     | S    | 65                 | 34                              | 22  | 52%                                      | 34%                                       | 6  | 9%   | 2  | 6%  | 2          | 9%  | 3  | 50%   |
| Taylor       | S    | 37                 | 18                              | 6   | 49%                                      | 16%                                       | 8  | 22%  | 1  | 6%  | 3          | 50%   | 4  | 50%   |
| Union        | S    | 30                 | 25                              | 2   | 83%                                      | 7%  | 3  | 10%  | 2  |   | 0          |   | 2  | 67%   |
| Wakulla      | S    | 49                 | 33                              | 7   | 67%                                      | 14%                                       | 8  | 16%  | 6  |   | 5          |   | 5  | 63%   |
| Washington   | S    | 56                 | 37                              | 12  | 66%                                      | 21%                                       | 4  | 7%   | 7  | 19%   | 2          | 17%   | 2  | 50%   |
| FSDB         | S    | 41                 | 13                              | 24  | 32%                                      | 59%                                       | 4  | 10%  | 2  | 15%   | 0          | 0%  | 1  | 25%   |
| Wash Special | S    | *                  | *                               | *   | *  | *   | *  | *  | *  | *   | *          | *   | *  | *   |
| FAU          | S    | 22                 | 11                              | 7   | 50%                                      | 32%                                       | 3  | 14%  | 5  |   | 5          |   | 2  | 67%   |
| FSU          | S    | 12                 | 6                               | 6   | 50%                                      | 50%                                       | 0  | 0%   | 1  | 17%   | 4          | 67%   | 0  | 0%  |
| FAMU         | S    | *                  | *                               | *   | *  | *   | *  | *  | *  | *   | *          | *   | *  | *   |
| UF           | S    | *                  | *                               | *   | *  | *   | *  | *  | *  | *   | *          | *   | *  | *   |
| State        |      | 27,455             | 10,079                          | 13,387                                    | 37%                                      | 49%                                       | 2,802  | 10%  | 1,222  | 12%   | 2,729      | 20%   | 1,423  | 51%   |

#### FSA, End of Course, and FSAA 2016 Participation and Performance Grade 7 Math

|                      | 1        |                    | 1  |   | I  |   | 1  | 1  | I  | I   | I   |   | I                    |   |
|----------------------|----------|--------------------|--|---|--|---|--|--|--|---|---|---|----------------------|---|
| District             | Size     | Number<br>Enrolled | #<br>Participated<br>in FSA w/<br>Accomm | #<br>Participated<br>in FSA w/o<br>Accomm | %<br>Participated<br>in FSA w/<br>Accomm | %<br>Participated<br>in FSA w/o<br>Accomm | # Participated<br>in Florida<br>Standards<br>Alternate<br>Assessment<br>(FSAA) | % Participated<br>in Florida<br>Standards<br>Alternate<br>Assessment | w/ Accomm<br>Who Scored<br>at Level 3<br>and Above | Accomm<br>Who Scored<br>at Level 3<br>and Above | w/o Accomm<br>Who Scored at<br>Level 3 and<br>Above | % Taking FSA<br>w/o Accomm<br>Who Scored at<br>Level 3 and<br>Above | Level 3 and<br>Above | % Taking<br>FSAA Who<br>Scored at<br>Level 3 and<br>Above |
| Broward              | VL       | 2,344              | 411                                      | 1,588                                     | 18%                                      | 68%                                       | 192  |  | 67   | 16%   | 387   | 24%   | 83                   | 43%   |
| Dade                 | VL       | 2,689              | 565                                      | 1,619                                     | 21%                                      | 60%                                       | 331  | 12%  | 102  | 18%   | 324   | 20%   | 201                  | 61%   |
| Duval                | VL       | 1,100              | 113                                      | 748                                       | 10%                                      | 68%                                       | 174  |  | 13   |   | 177   | 24%   | 92                   | 53%   |
| Hillsborough         | VL       | 1,613              | 299                                      | 1,021                                     | 19%                                      | 63%                                       | 236  | 15%  | 33   |   | 220   | 22%   | 111                  | 47%   |
| Orange<br>Palm Beach | VL<br>VL | 1,569<br>2,028     | 439<br>1.050                             | 875<br>699                                | 28%<br>52%                               | 56%<br>34%                                | 186<br>220   |  | 46<br>170  |   | 181<br>188  | 21%<br>27%  | 66<br>90             | 35%<br>41%  |
| Pinellas             | VL<br>VL | 791                | 205                                      | 392                                       | 26%                                      | 50%                                       | 99   |  | 170  |   | 83  | 21%   | 45                   | 41%   |
|                      | V L      |                    |  |   |  |   |  |  |  |   |   |   |                      |   |
| Brevard              | <u> </u> | 727                | 203                                      | 404                                       | 28%                                      | 56%                                       | 55   |  | 21   |   | 122   | 30%   | 23                   | 42%   |
| Collier              | <u>L</u> | 477                | 242                                      | 173                                       | 51%                                      | 36%                                       | 50   |  | 48   |   | 46  | 27%   | 26                   | 52%   |
| Escambia             | L        | 416                | 152                                      | 196                                       | 37%                                      | 47%                                       | 51   |  | 12   |   | 39  | 20%<br>17%  | 24                   | 47%<br>47%  |
| Lake<br>Lee          | <u> </u> | 466<br>846         | 195<br>356                               | 203<br>375                                | 42%                                      | 44%<br>44%                                | 47   |  | 15<br>41   |   | 34  |   | 22                   | 35%   |
| Manatee              | <u> </u> | 481                | 140                                      | 279                                       | 42%<br>29%                               | 58%                                       | 80<br>34   |  | 22   |   | 89<br>55  | 24%<br>20%  | 28                   | 26%   |
| Marion               | -        | 448                | 189                                      | 189                                       | 42%                                      | 42%                                       | 47   |  | 11   |   | 29  | 15%   | 19                   | 40%   |
| Osceola              | <u> </u> | 418                | 78                                       | 238                                       | 19%                                      | 57%                                       | 74   |  | 1  |   | 25  | 11%   | 32                   | 43%   |
| Pasco                | <u> </u> | 771                | 361                                      | 272                                       | 47%                                      | 35%                                       | 81   |  | 52   |   | 63  | 23%   | 49                   | 60%   |
| Polk                 | i        | 836                | 210                                      | 493                                       | 25%                                      | 59%                                       | 93   |  | 1  |   | 76  | 15%   | 38                   | 41%   |
| Saint Lucie          | <u> </u> | 320                | 161                                      | 105                                       | 50%                                      | 33%                                       | 41   |  | 18   |   | 31  | 30%   | 25                   | 61%   |
| Sarasota             | Ī        | 526                | 170                                      | 286                                       | 32%                                      | 54%                                       | 53   |  | 25   |   | 90  | 31%   | 32                   | 60%   |
| Seminole             | Ī        | 609                | 94                                       | 424                                       | 15%                                      | 70%                                       | 67   |  | 18   |   | 102   | 24%   | 30                   | 45%   |
| Volusia              | L        | 764                | 190                                      | 465                                       | 25%                                      | 61%                                       | 71   | 9%   | 18   | 9%  | 63  | 14%   | 39                   | 55%   |
| Alachua              | М        | 300                | 125                                      | 122                                       | 42%                                      | 41%                                       | 32   | 11%  | 5  | 4%  | 17  | 14%   | 13                   | 41%   |
| Bay                  | M        | 327                | 150                                      | 123                                       | 46%                                      | 38%                                       | 39   |  | 24   |   | 42  |   | 31                   | 79%   |
| Clav                 | M        | 532                | 219                                      | 233                                       | 41%                                      | 44%                                       | 51   |  | 42   |   | 76  | 33%   | 31                   | 61%   |
| Hernando             | M        | 149                | 78                                       | 40  | 52%                                      | 27%                                       | 20   |  | 15   |   | 8   |   | 5                    | 25%   |
| Leon                 | М        | 305                | 70                                       | 181                                       | 23%                                      | 59%                                       | 42   |  | 11   | 16%   | 46  | 25%   | 21                   | 50%   |
| Okaloosa             | М        | 303                | 81                                       | 169                                       | 27%                                      | 56%                                       | 39   |  | 27   |   | 75  | 44%   | 30                   | 77%   |
| Saint Johns          | M        | 375                | 183                                      | 161                                       | 49%                                      | 43%                                       | 23   | 6%   | 40   | 22%   | 77  | 48%   | 9                    | 39%   |
| Santa Rosa           | М        | 228                | 58                                       | 130                                       | 25%                                      | 57%                                       | 35   | 15%  | 10   | 17%   | 39  | 30%   | 21                   | 60%   |
| Charlotte            | MS       | 207                | 36                                       | 142                                       | 17%                                      | 69%                                       | 25   | 12%  | 7  | 19%   | 23  | 16%   | 20                   | 80%   |
| Citrus               | MS       | 132                | 83                                       | 22  | 63%                                      | 17%                                       | 20   | 15%  | 13   | 16%   | 12  | 55%   | 15                   | 75%   |
| Columbia             | MS       | 105                | 22                                       |   |  | 64%                                       | 10   |  | 0  |   | 9   |   | 3                    | 30%   |
| Flagler              | MS       | 150                | 51                                       | 73  |  | 49%                                       | 15   |  | 5  |   | 6   |   | 3                    | 20%   |
| Hendry               | MS       | 77                 | 0  |   |  | 87%                                       | 6  |  | 0  |   | 8   |   | 1                    | 17%   |
| Highlands            | MS       | 110                | 70                                       |   |  | 15%                                       | 15   | 14%  | 15   |   | 9   |   | 10                   | 67%   |
| Indian River         | MS       | 186                | 102                                      | 53  | 55%                                      | 28%                                       | 17   |  | 15   |   | 15  | 28%   | 11                   | 65%   |
| Martin               | MS       | 174                | 41                                       | 107                                       | 24%                                      | 61%                                       | 12   |  | 11   | 27%   | 37  | 35%   | 5                    | 42%   |
| Monroe               | MS       | 101                | 71                                       | 16  |  | 16%                                       | 1 1  | 7%   | 25   |   | 7   | 44%   | 3                    | 43%   |
| Nassau               | MS       | 121                | 50                                       | 54<br>79                                  | 41%<br>14%                               | 45%<br>60%                                | 15<br>34   |  | 10   |   | 15<br>9   | 28%<br>11%  | ,                    | 60%<br>74%  |
| Putnam               | MS<br>MS | 132<br>78          | 18<br>58                                 |   | 74%                                      | 14%                                       | 34   |  | 9  | 6%<br>16%                                       | 6   |   | 25<br>5              | 74%<br>56%  |
| Sumter<br>Walton     | MS       | 64                 | 58<br>8                                  |   |  | 64%                                       | 12   | 1270   | 3  |   | 5   |   | 5                    | 75%   |
| FLVS                 | MS       | 45                 | 27                                       | 17  |  | 38%                                       | 0  |  | 8  |   | 10  |   | 9                    | 0%  |
| Baker                | S        | 35                 | 15                                       |   |  | 40%                                       | 2  | 9%   | 2  |   | 6   |   | 2                    | 67%   |
| Bradford             | S        | 34                 |  |   |  | 40%                                       | 2  |  | 0  |   | 0   |   | 2                    |   |
| Diddioid             | J        | 1 34               | IZ                                       | 13  | 3370                                     | 74 /0                                     |  | 070  | U  | 070   | U   | 070   |                      | 10070   |

#### FSA, End of Course, and FSAA 2016 Participation and Performance Grade 7 Math

|              |            |                    |                           |                         |                        |                      | # Participated in Florida | % Participated | # Taking FSA            | % Taking<br>FSA w/      | # Taking FSA                 | % Taking FSA                 |                      | % Taking                 |
|--------------|------------|--------------------|---------------------------|-------------------------|------------------------|----------------------|---------------------------|----------------|-------------------------|-------------------------|------------------------------|------------------------------|----------------------|--------------------------|
|              |            |                    | #                         | #                       | %                      | %                    | Standards                 | in Florida     | w/ Accomm               | Accomm                  | w/o Accomm                   | w/o Accomm                   | # Taking FSAA        | FSAA Who                 |
|              |            | Number             | Participated<br>in FSA w/ | Participated in FSA w/o | Participated in FSA w/ | Participated         | Alternate                 | Standards      | Who Scored              | Who Scored              | Who Scored at<br>Level 3 and | Who Scored at<br>Level 3 and |                      | Scored at<br>Level 3 and |
| B            | <b>C</b> : | Number<br>Enrolled | Accomm                    | Accomm                  |                        | in FSA w/o<br>Accomm | Assessment<br>(FSAA)      | Alternate      | at Level 3<br>and Above | at Level 3<br>and Above | Above                        | Above                        | Level 3 and<br>Above | Above                    |
| District     | Size       |                    |                           | ACCOMM                  | Accomm                 |                      | ` ,                       | Assessment     |                         |                         |                              |                              | Above                |                          |
| Calhoun      | S          | 18                 | 14                        | 2                       | 78%                    | 11%                  | 2                         |                | 4                       | 29%                     | 1                            | 50%                          | ]                    | 50%                      |
| DeSoto       | S          | 42                 | 32                        | 1                       | 76%                    | 2%                   | 8                         | 19%            | 3                       |                         | 0                            |                              | 5                    | 63%                      |
| Dixie        | S          | 38                 | 30                        | 6                       | 79%                    | 16%                  | 1                         | 3%             | 7                       | 23%                     | 3                            |                              | 1                    | 100%                     |
| Franklin     | S          | 12                 | 4                         | 5                       | 33%                    | 42%                  | 1                         | 8%             | 0                       |                         | 1                            | 20%                          | 1                    | 100%                     |
| Gadsden      | S          | 50                 | 0                         | 39                      |                        | 78%                  | 6                         | 1270           | 0                       |                         | 2                            |                              | 5                    | 83%                      |
| Gilchrist    | S          | 22                 | 19                        | 1                       | 86%                    | 5%                   | 2                         | 770            | 3                       |                         | 1                            | 100%                         | 1                    | 50%                      |
| Glades       | S          | 22                 | 17                        | 1                       | 77%                    | 5%                   | 3                         | 14%            | 3                       |                         | 1                            | 100%                         | 2                    | 67%                      |
| Gulf         | S          | 22                 | 18                        | 1                       | 82%                    | 5%                   | 2                         | 9%             | 3                       | 17%                     | 1                            | 100%                         | 2                    | 100%                     |
| Hamilton     | S          |                    | ^                         |                         | , , , , ,              | 2001                 |                           |                | _                       | 201                     |                              |                              | ,                    | -                        |
| Hardee       | S          | 50                 | 31                        | 10                      | 62%                    | 20%                  | /                         | 14%            | 1                       | 3%                      | 1                            | 10%                          | 4                    | 57%                      |
| Holmes       | S          | 31                 | 14                        | 15                      | 45%                    | 48%                  | 1                         | 3%             | 1                       | 7%                      | 4                            | 2170                         | 1                    | 100%                     |
| Jackson      | S          | 53                 | 37                        | 10                      | 70%                    | 19%                  | 5                         | 9%             | 1                       | 3%                      | 1                            | 10%                          | 2                    | 40%                      |
| Jefferson    | S          | *                  | *                         | *                       | *                      | *                    | *                         | *              | *                       | *                       | *                            | *                            | *                    | *                        |
| Lafayette    | S          | 16                 | 15                        | 1                       | 94%                    | 6%                   | 0                         | 0%             | 1                       | 7%                      | 1                            | 100%                         | 0                    | 0%                       |
| Levy         | S          | 96                 | 61                        | 22                      | 64%                    | 23%                  | 8                         | 8%             | 4                       | 7%                      | 8                            |                              | 3                    | 38%                      |
| Liberty      | S          | 15                 | 10                        | 2                       | 67%                    | 13%                  | 3                         | 2070           | 3                       |                         | 0                            |                              | 3                    | 100%                     |
| Madison      | S          | 23                 | 0                         | 19                      |                        | 83%                  | 4                         | 17%            | 0                       | 070                     | 2                            |                              | 3                    | 75%                      |
| Okeechobee   | S          | 86                 | 57                        | 25                      | 66%                    | 29%                  | 3                         | 3%             | 4                       | 7%                      | 9                            | 36%                          | 2                    | 67%                      |
| Lake Wales   | S          | *                  | *                         | *                       | *                      | *                    | *                         | *              | *                       | *                       | *                            | *                            | *                    | *                        |
| Suwannee     | S          | 51                 | 18                        | 20                      |                        | 39%                  | 10                        |                | 0                       | 070                     | 6                            |                              | 5                    | 50%                      |
| Taylor       | S          | 31                 | 20                        | 3                       | 65%                    | 10%                  | 3                         | 10%            | 2                       |                         | 3                            |                              | 2                    | 67%                      |
| Union        | S          | 22                 | 14                        | 4                       | 64%                    | 18%                  | 4                         | 18%            | 1                       | 7%                      | 2                            |                              | 2                    | 50%                      |
| Wakulla      | S          | 64                 | 37                        | 16                      |                        | 25%                  | 10                        |                | 6                       |                         | 11                           |                              | 8                    | 80%                      |
| Washington   | S          | 43                 | 27                        | 6                       | 63%                    | 14%                  | 6                         | 14%            | 2                       | 7.70                    | 0                            |                              | 4                    | 67%                      |
| FSDB         | S          | 51                 | 18                        | 29                      | 35%                    | 57%                  | 4                         | 8%             | 4                       | 22%                     | 3                            | 10%                          | 1                    | 25%                      |
| Wash Special | S          | *                  | *                         | *                       | *                      | *                    | *                         | *              | *                       | *                       | *                            | *                            | *                    | *                        |
| FAU          | S          | 19                 | 12                        | 5                       | 63%                    | 26%                  | 2                         | 11%            | 1                       | 8%                      | 3                            | 60%                          | 1                    | 50%                      |
| FSU          | S          | *                  | *                         | *                       | *                      | *                    | *                         | *              | *                       | *                       | *                            | *                            | *                    | *                        |
| FAMU         | S          | *                  | *                         | *                       | *                      | *                    | *                         | *              | *                       | *                       | *                            | *                            | *                    | *                        |
| UF           | S          | *                  | *                         | *                       | *                      | *                    | *                         | *              | *                       | *                       | *                            | *                            | *                    | *                        |
| State        |            | 25,519             | 7,962                     | 13,319                  | 31%                    | 52%                  | 2,861                     | 11%            | 1,115                   | 14%                     | 3,055                        | 23%                          | 1,428                | 50%                      |

#### FSA, End of Course, and FSAA 2016 Participation and Performance Grade 8 Math

|                      | 1        |                    |  |   |  |   | ı  | I  |  | ı   | I   |   |                      |   |
|----------------------|----------|--------------------|--|---|--|---|--|--|--|---|---|---|----------------------|---|
| District             | Size     | Number<br>Enrolled | #<br>Participated<br>in FSA w/<br>Accomm | #<br>Participated<br>in FSA w/o<br>Accomm | %<br>Participated<br>in FSA w/<br>Accomm | %<br>Participated<br>in FSA w/o<br>Accomm | # Participated<br>in Florida<br>Standards<br>Alternate<br>Assessment<br>(FSAA) | % Participated<br>in Florida<br>Standards<br>Alternate<br>Assessment | w/ Accomm<br>Who Scored<br>at Level 3<br>and Above | Accomm<br>Who Scored<br>at Level 3<br>and Above | w/o Accomm<br>Who Scored at<br>Level 3 and<br>Above | % Taking FSA<br>w/o Accomm<br>Who Scored at<br>Level 3 and<br>Above | Level 3 and<br>Above | % Taking<br>FSAA Who<br>Scored at<br>Level 3 and<br>Above |
| Broward              | VL       | 2,170              | 304                                      | 1,458                                     | 14%                                      | 67%                                       | 262  | 12%  | 79   | 26%   | 496   | 34%   | 131                  | 50%   |
| Dade                 | VL       | 2,599              | 476                                      | 1,650                                     | 18%                                      | 63%                                       | 289  | 11%  | 100  | 21%   | 425   | 26%   | 164                  | 57%   |
| Duval                | VL       | 971                | 83                                       | 657                                       | 9%                                       | 68%                                       | 177  | 18%  | 14   |   | 184   | 28%   | 111                  | 63%   |
| Hillsborough         | VL       | 2,136              | 335                                      | 1,434                                     | 16%                                      | 67%                                       | 252  | 12%  | 42   |   | 346   | 24%   | 123                  | 49%   |
| Orange<br>Palm Beach | VL<br>VL | 1,465<br>2,034     | 361<br>968                               | 856<br>785                                | 25%<br>48%                               | 58%<br>39%                                | 164<br>198   | 11%<br>10%   | 56<br>321  | 16%<br>33%                                      | 231<br>322  | 27%<br>41%  | 64<br>112            | 39%<br>57%  |
| Pinellas             | VL<br>VL | 743                | 164                                      | 401                                       | 22%                                      | 54%                                       | 94   |  | 18   |   | 86  |   | 46                   |   |
|                      | V L      |                    |  |   |  |   |  |  |  |   |   |   |                      |   |
| Brevard              | <u>L</u> | 764                | 106                                      | 525                                       | 14%                                      | 69%                                       | 62   |  | 19   |   | 155   |   | 31                   | 50%   |
| Collier              | L L      | 379                | 167                                      | 153                                       | 44%                                      | 40%                                       | 45   |  | 67   |   | 67  |   | 18                   | 40%   |
| Escambia             | L L      | 347                | 119                                      | 167                                       | 34%                                      | 48%                                       | 47   | 14%  | 17   |   | 37  | 22%   | 25                   | 53%   |
| Lake                 | L        | 396                | 136<br>309                               | 186<br>427                                | 34%                                      | 47%<br>51%                                | 47   | 12%  | 17   | 13%<br>19%                                      | 52  |   | 21                   | 45%   |
| Lee<br>Manatee       | L        | 836<br>486         | 121                                      | 284                                       | 37%<br>25%                               | 58%                                       | 60<br>34   | 7%<br>7%   | 59<br>18   |   | 131<br>95   | 31%<br>33%  | 26<br>14             | 43%<br>41%  |
| Marion               | <u> </u> | 507                | 201                                      | 230                                       | 40%                                      | 45%                                       | 37   | 7%   | 25   |   | 41  | 18%   | 18                   | 41%   |
| Osceola              | <u> </u> | 538                | 115                                      | 327                                       | 21%                                      | 61%                                       | 77   |  | 22   |   | 70  | 21%   | 41                   | 53%   |
| Pasco                | <u> </u> | 815                | 250                                      | 373                                       | 31%                                      | 46%                                       | 93   | 11%  | 44   |   | 124   | 33%   | 62                   | 67%   |
| Polk                 | <u> </u> | 803                | 171                                      | 459                                       | 21%                                      | 57%                                       | 120  | 15%  | 0  |   | 54  | 12%   | 65                   | 54%   |
| Saint Lucie          | <u> </u> | 310                | 134                                      | 114                                       | 43%                                      | 37%                                       | 43   | 14%  | 20   |   | 42  |   | 29                   | 67%   |
| Sarasota             | i i      | 386                | 87                                       | 251                                       | 23%                                      | 65%                                       | 32   |  | 27   |   | 103   | 41%   | 20                   | 63%   |
| Seminole             | Ī        | 576                | 90                                       | 397                                       | 16%                                      | 69%                                       | 59   |  | 23   |   | 139   |   | 28                   | 47%   |
| Volusia              | L        | 765                | 173                                      | 476                                       | 23%                                      | 62%                                       | 74   |  | 32   |   | 99  | 21%   | 46                   | 62%   |
| Alachua              | M        | 274                | 104                                      | 119                                       | 38%                                      | 43%                                       | 27   | 10%  | 12   | 12%   | 34  | 29%   | 12                   | 44%   |
| Bay                  | M        | 285                | 122                                      | 114                                       | 43%                                      | 40%                                       | 37   |  | 29   |   | 39  |   | 29                   | 78%   |
| Clav                 | M        | 451                | 124                                      | 249                                       | 27%                                      | 55%                                       | 50   | 11%  | 24   |   | 105   | 42%   | 30                   | 60%   |
| Hernando             | M        | 157                | 99                                       | 38  | 63%                                      | 24%                                       | 12   | 8%   | 20   |   | 16  |   | 8                    | 67%   |
| Leon                 | M        | 265                | 47                                       | 171                                       | 18%                                      | 65%                                       | 37   | 14%  | 16   |   | 65  | 38%   | 22                   | 59%   |
| Okaloosa             | M        | 304                | 85                                       | 145                                       | 28%                                      | 48%                                       | 56   | 18%  | 44   |   | 65  |   | 43                   | 77%   |
| Saint Johns          | M        | 368                | 170                                      | 138                                       | 46%                                      | 38%                                       | 35   | 10%  | 66   | 39%   | 77  |   | 22                   | 63%   |
| Santa Rosa           | M        | 233                | 55                                       | 126                                       | 24%                                      | 54%                                       | 40   | 17%  | 17   | 31%   | 56  | 44%   | 31                   | 78%   |
| Charlotte            | MS       | 232                | 34                                       | 154                                       | 15%                                      | 66%                                       | 35   | 15%  | 14   | 41%   | 32  | 21%   | 23                   | 66%   |
| Citrus               | MS       | 110                | 66                                       | 20  |  | 18%                                       | 20   | 18%  | 14   |   | 9   |   | 13                   | 65%   |
| Columbia             | MS       | 107                | 27                                       | 60  |  | 56%                                       | 14   | 13%  | 4  |   | 16  |   | 8                    |   |
| Flagler              | MS       | 133                | 43                                       | 65  | 32%                                      | 49%                                       | 8  | 6%   | 4  | 9%  | 10  |   | 1                    | 13%   |
| Hendry               | MS       | 75                 | 21                                       | 45  | 28%                                      | 60%                                       | 9  |  | 2  |   | 7   |   | 2                    | 22%   |
| Highlands            | MS       | 114                | 72                                       | 21  | 63%                                      | 18%                                       | 20   | 18%  | 15   |   | 11  | 52%   | 17                   | 85%   |
| Indian River         | MS       | 208                | 94                                       | 74  | 45%                                      | 36%                                       | 22   | 11%  | 9  | 1070  | 17  |   | 12                   | 55%   |
| Martin               | MS       | 218                | 70                                       | 119                                       | 32%                                      | 55%                                       | 14   | 6%   | 20   |   | 45  | 38%   | 9                    | 64%   |
| Monroe               | MS       | 89                 | 59                                       | 24<br>47                                  | 66%                                      | 27%                                       | 4  | 4%<br>9%   | 13   |   | 15  |   | 3                    | 75%   |
| Nassau               | MS<br>MS | 103                | 40                                       | 47<br>95                                  | 39%<br>3%                                | 46%<br>78%                                | 19   | 16%  | 0  | 18%<br>0%                                       | 13<br>20  |   | 12                   | 67%<br>63%  |
| Putnam               | MS       | 122<br>98          | 76                                       | 95<br>10                                  | 78%                                      | 10%                                       | 19   | 8%   | 13   |   | 5   |   | 5                    | 63%   |
| Sumter<br>Walton     | MS       | 49                 | /6<br>8                                  | 27  | 16%                                      | 55%                                       | 9  |  | 3  |   | 5   |   | 6                    | 63%   |
| FLVS                 | MS       | 21                 | 15                                       | 3   | 0%                                       | 0%  | 9  | 0%   | 2  | 13%   | 0   |   | 0                    | 0%  |
| Baker                | S        | 33                 | 8  | 16  |  | 48%                                       | Ω  | 24%  | 1  | 13%   | 5   |   | 3                    | 38%   |
| Bradford             | S        | 44                 | 15                                       | 14  |  | 32%                                       | 6  |  | 2  |   | 4   |   | 6                    |   |
| D. Galora            |          | 77                 | 10                                       | 17  | 5 7 70                                   | JZ /0                                     |  | 1470   |  | 1070  | , T   | 2770  | U                    | 10070   |

#### FSA, End of Course, and FSAA 2016 Participation and Performance Grade 8 Math

| District     | Size | Number<br>Enrolled | #<br>Participated<br>in FSA w/<br>Accomm | #<br>Participated<br>in FSA w/o<br>Accomm | %<br>Participated<br>in FSA w/<br>Accomm | %<br>Participated<br>in FSA w/o<br>Accomm | # Participated<br>in Florida<br>Standards<br>Alternate<br>Assessment<br>(FSAA) | % Participated<br>in Florida<br>Standards<br>Alternate<br>Assessment | # Taking FSA<br>w/ Accomm<br>Who Scored<br>at Level 3<br>and Above | Accomm | w/o Accomm | % Taking FSA<br>w/o Accomm<br>Who Scored at<br>Level 3 and<br>Above | # Taking FSAA<br>Who Scored at<br>Level 3 and<br>Above | % Taking<br>FSAA Who<br>Scored at<br>Level 3 and<br>Above |
|--------------|------|--------------------|--|---|--|---|--|--|--|--------|------------|---|--|---|
| Calhoun      | S    | 23                 | 16                                       | 2   | 70%                                      | 9%  | 5  | 22%  | 4  | 25%    | 0          | 0%  | 2  | 40%   |
| DeSoto       | S    | 43                 | 33                                       | 2   | 77%                                      | 5%  | 7  | 16%  | 3  | 9%     | 0          | 0%  | 6  | 86%   |
| Dixie        | S    | 21                 | 15                                       | 3   | 71%                                      | 14%                                       | 1  | 5%   | 4  | 27%    | 1          | 33%   | 1  | 100%  |
| Franklin     | S    | 21                 | 11                                       | 7   | 52%                                      | 33%                                       | 1  | 5%   | 1  | 9%     | 1          | 14%   | 0  | 0%  |
| Gadsden      | S    | 66                 | 0  | 51  | 0%                                       | 77%                                       | 10   | 15%  | 0  | 0%     | 5          | 10%   | 8  | 80%   |
| Gilchrist    | S    | 30                 | 20                                       | 4   | 67%                                      | 13%                                       | 6  | 20%  | 7  | 35%    | 2          | 50%   | 5  | 83%   |
| Glades       | S    | 27                 | 15                                       | 5   | 56%                                      | 19%                                       | 4  | 15%  | 5  | 33%    | 2          | 40%   | 2  | 50%   |
| Gulf         | S    | 20                 | 13                                       | 3   | 65%                                      | 15%                                       | 1  | 5%   | 2  | 15%    | 1          | 33%   | 0  | 0%  |
| Hamilton     | S    | 17                 | 0  | 10  | 0%                                       | 59%                                       | 4  | 24%  | 0  | 0%     | 0          | 0%  | 2  | 50%   |
| Hardee       | S    | 42                 | 28                                       | 8   | 67%                                      | 19%                                       | 6  | 14%  | 1  | 4%     | 2          | 25%   | 5  | 83%   |
| Holmes       | S    | 33                 | 16                                       | 13  | 48%                                      | 39%                                       | 2  | 6%   | 2  | 13%    | 1          | 8%  | 0  | 0%  |
| Jackson      | S    | 45                 | 21                                       | 12  | 47%                                      | 27%                                       | 9  | 20%  | 4  | 19%    | 3          | 25%   | 2  | 22%   |
| Jefferson    | S    | 10                 | 3  | 3   | 30%                                      | 30%                                       | 3  | 30%  | 0  | 0%     | 0          | 0%  | 3  | 100%  |
| Lafayette    | S    | 14                 | 7  | 4   | 50%                                      | 29%                                       | 0  | 0%   | 1  | 14%    | 2          | 50%   | 0  | 0%  |
| Levy         | S    | 73                 | 46                                       | 17  | 63%                                      | 23%                                       | 7  | 10%  | 7  | 15%    | 5          | 29%   | 4  | 57%   |
| Liberty      | S    | *                  | *  | *   | *  | *   | *  | *  | *  | *      | *          | *   | 3  | 100%  |
| Madison      | S    | 15                 | 0  | 13  | 0%                                       | 87%                                       | 2  | 13%  | 0  | 0%     | 0          | 0%  | 2  | 100%  |
| Okeechobee   | S    | 103                | 59                                       | 25  | 57%                                      | 24%                                       | 10   | 10%  | 8  | 14%    | 11         | 44%   | 5  | 50%   |
| Lake Wales   | S    | *                  | *  | *   | *  | *   | *  | *  | *  | *      | *          | *   | *  | *   |
| Suwannee     | S    | 51                 | 14                                       | 21  | 27%                                      | 41%                                       | 9  | 18%  | 1  | 7%     | 6          | 29%   | 6  | 67%   |
| Taylor       | S    | *                  | *  | *   | *  | *   | *  | *  | *  | *      | *          | *   | *  | *   |
| Union        | S    | 37                 | 25                                       | 7   | 68%                                      | 19%                                       | 5  | 14%  | 8  | 32%    | 4          | 57%   | 3  | 60%   |
| Wakulla      | S    | 56                 | 35                                       | 16  | 63%                                      | 29%                                       | 3  | 5%   | 9  |        | 8          | 50%   | 1  | 33%   |
| Washington   | S    | 43                 | 28                                       | 9   | 65%                                      | 21%                                       | 3  | 7%   | 9  |        | 3          | 33%   | 3  | 100%  |
| FSDB         | S    | 50                 | 19                                       | 26  | 38%                                      | 52%                                       | 3  | 6%   | 4  | 21%    | 8          |   | 1  | 33%   |
| Wash Special | S    | *                  | *  | *   | *  | *   | *  | *  | *  | *      | *          | *   | *  | *   |
| FAU          | S    | 22                 | 10                                       | 9   | 45%                                      | 41%                                       | 3  | 14%  | 4  | 40%    | 7          | 78%   | 1  | 33%   |
| FSU          | S    | *                  | *  | *   | *  | *   | *  | *  | *  | *      | *          | *   | *  | *   |
| FAMU         | S    | *                  | *  | *   | *  | *   | *  | *  | *  | *      | *          | *   | *  | *   |
| UF           | S    | *                  | *  | *   | *  | *   | *  | *  | *  | *      | *          | *   | *  | *   |
| State        |      | 25,194             | 6,778                                    | 13,891                                    | 27%                                      | 55%                                       | 2,876  | 11%  | 1,467  | 22%    | 4,060      | 29%   | 1,586  | 55%   |

#### FSA, End of Course, and FSAA 2016 Participation and Performance High School Math

|              | •    |                    |  |                                  |  |   |  |  |  |   |   |   | ,                    |   |
|--------------|------|--------------------|--|----------------------------------|--|---|--|--|--|---|---|---|----------------------|---|
| District     | Size | Number<br>Enrolled | #<br>Participated<br>in FSA w/<br>Accomm | # Participated in FSA w/o Accomm | %<br>Participated<br>in FSA w/<br>Accomm | %<br>Participated<br>in FSA w/o<br>Accomm | # Participated<br>in Florida<br>Standards<br>Alternate<br>Assessment<br>(FSAA) | % Participated<br>in Florida<br>Standards<br>Alternate<br>Assessment | w/ Accomm<br>Who Scored<br>at Level 3<br>and Above | Accomm<br>Who Scored<br>at Level 3<br>and Above | w/o Accomm<br>Who Scored at<br>Level 3 and<br>Above | % Taking FSA<br>W/o Accomm<br>Who Scored at<br>Level 3 and<br>Above | Level 3 and<br>Above | % Taking<br>FSAA Who<br>Scored at<br>Level 3 and<br>Above |
| Broward      | VL   | 3,704              | 145                                      | 3,019                            | 4%                                       | 82%                                       | 222  | 6%   | 17   |   | 722   | 24%   | 91                   | 41%   |
| Dade         | VL   | 5,602              | 368                                      | 4,396                            | 7%                                       | 78%                                       | 403  | 7%   | 60   |   | 676   | 15%   | 185                  | 46%   |
| Duval        | VL   | 2,248              | 16                                       | 1,744                            | 1%                                       | 78%                                       | 169  | 8%   | 2  |   | 209   | 12%   | 67                   | 40%   |
| Hillsborough | VL   | 4,043              | 381                                      | 2,865                            | 9%                                       | 71%                                       | 433  | 11%  | 48   |   | 506   | 18%   | 210                  | 48%   |
| Orange       | VL   | 3,766              | 31                                       | 3,161                            | 1%                                       | 84%                                       | 174  | 5%   | 3  |   | 435   | 14%   | 59                   | 34%   |
| Palm Beach   | VL   | 4,215              | 673                                      | 2,843                            | 16%                                      | 67%                                       | 302  | 7%   | 99   |   | 608   | 21%   | 149                  | 49%   |
| Pinellas     | VL   | 1,535              | 30                                       | 1,188                            | 2%                                       | 77%                                       | 119  | 8%   | 1  | 3%  | 178   | 15%   | 32                   | 27%   |
| Brevard      | L    | 1,443              | 69                                       | 1,131                            | 5%                                       | 78%                                       | 152  | 11%  | 8  |   | 221   | 20%   | 74                   | 49%   |
| Collier      | L    | 779                | 83                                       | 540                              | 11%                                      | 69%                                       | 107  | 14%  | 17   |   | 167   | 31%   | 60                   | 56%   |
| Escambia     | L    | 732                | 4  | 523                              | 1%                                       | 71%                                       | 135  | 18%  | 0  |   | 56  | 11%   | 92                   | 68%   |
| Lake         | L    | 768                | 41                                       | 594                              | 5%                                       | 77%                                       | 36   | 5%   | 0  |   | 71  | 12%   | 11                   | 31%   |
| Lee          | L    | 1,705              | 64                                       | 1,462                            | 4%                                       | 86%                                       | 0  |  | 2  |   | 187   | 13%   | 0                    | 0%  |
| Manatee      | L    | 719                | 2  | 591                              | 0%                                       | 82%                                       | 24   | 3%   | 0  |   | 117   | 20%   | 5                    | 21%   |
| Marion       | L    | 740                | 36                                       | 543                              | 5%                                       | 73%                                       | 80   | 11%  | 2  |   | 68  | 13%   | 63                   | 79%   |
| Osceola      | L    | 721                | 50                                       | 592                              | 7%                                       | 82%                                       | 0  |  | 6  |   | 95  | 16%   | 0                    | 0%  |
| Pasco        | L    | 1,670              | 206                                      | 1,085                            | 12%                                      | 65%                                       | 210  | 13%  | 30   |   | 204   | 19%   | 137                  | 65%   |
| Polk         | L    | 1,624              | 41                                       | 1,250                            | 3%                                       | 77%                                       | 161  | 10%  | 0  |   | 104   | 8%  | 96                   | 60%   |
| Saint Lucie  | L    | 709                | 209                                      | 395                              | 29%                                      | 56%                                       | 17   | 2%   | 10   |   | 58  | 15%   | 10                   | 59%   |
| Sarasota     | L    | 723                | 91                                       | 533                              | 13%                                      | 74%                                       | 69   |  | 15   |   | 128   | 24%   | 49                   | 71%   |
| Seminole     | L    | 1,496              | 13                                       | 1,170                            | 1%                                       | 78%                                       | 168  | 11%  | 3  |   | 316   | 27%   | 91                   | 54%   |
| Volusia      | L    | 1,229              | 33                                       | 920                              | 3%                                       | 75%                                       | 115  | 9%   | 5  | 15%   | 209   | 23%   | 59                   |   |
| Alachua      | M    | 603                | 116                                      | 378                              | 19%                                      | 63%                                       | 13   | 2%   | 23   | 20%   | 59  | 16%   | 7                    | 54%   |
| Bay          | M    | 473                | 40                                       | 311                              | 8%                                       | 66%                                       | 87   | 18%  | 13   | 33%   | 61  | 20%   | 64                   | 74%   |
| Clay         | M    | 884                | 64                                       | 697                              | 7%                                       | 79%                                       | 36   | 4%   | 13   | 20%   | 215   | 31%   | 23                   | 64%   |
| Hernando     | M    | 426                | 123                                      | 217                              | 29%                                      | 51%                                       | 48   | 11%  | 17   |   | 55  | 25%   | 22                   | 46%   |
| Leon         | M    | 435                | 17                                       | 389                              | 4%                                       | 89%                                       | 0  | 0%   | 4  | 24%   | 95  | 24%   | 0                    | 0%  |
| Okaloosa     | M    | 494                | 47                                       | 344                              | 10%                                      | 70%                                       | 59   |  | 16   |   | 137   | 40%   | 46                   | 78%   |
| Saint Johns  | M    | 727                | 109                                      | 546                              | 15%                                      | 75%                                       | 26   | 4%   | 30   |   | 200   | 37%   | 10                   | 38%   |
| Santa Rosa   | M    | 404                | 52                                       | 283                              | 13%                                      | 70%                                       | 52   | 13%  | 13   | 25%   | 69  | 24%   | 36                   | 69%   |
| Charlotte    | MS   | 474                | 2  | 373                              | 0%                                       | 79%                                       | 52   | 11%  | 1  | 50%   | 57  | 15%   | 39                   | 75%   |
| Citrus       | MS   | 239                | 102                                      | 99                               | 43%                                      | 41%                                       | 18   | 8%   | 11   | 11%   | 19  | 19%   | 14                   | 78%   |
| Columbia     | MS   | 207                | 40                                       | 137                              | 19%                                      | 66%                                       | 16   | 8%   | 6  | 15%   | 20  | 15%   | 11                   | 69%   |
| Flagler      | MS   | 171                | 54                                       | 109                              | 32%                                      | 64%                                       | 1  | 1%   | 9  | 1170  | 18  | 17%   | 0                    | 0%  |
| Hendry       | MS   | 118                | 25                                       | 73                               | 21%                                      | 62%                                       | 6  |  | 4  |   | 11  | 15%   | 5                    | 83%   |
| Highlands    | MS   | 259                | 0  | 208                              | 0%                                       | 80%                                       | 19   | 7%   | 0  |   | 23  | 11%   | 4                    | 21%   |
| Indian River | MS   | 245                | 0  | 203                              | 0%                                       | 83%                                       | 11   | 4%   | 0  |   | 19  | 9%  | 11                   | 100%  |
| Martin       | MS   | 415                | 7  | 341                              | 2%                                       | 82%                                       | 52   | 13%  | 1  | 14%   | 73  | 21%   | 21                   | 40%   |
| Monroe       | MS   | 151                | 96                                       | 43                               | 64%                                      | 28%                                       | 3  | 2%   | 21   |   | 15  | 35%   | 2                    | 67%   |
| Nassau       | MS   | 207                | 1  | 179                              | 0%                                       | 86%                                       | 16   | 8%   | 0  |   | 33  | 18%   | 14                   | 88%   |
| Putnam       | MS   | 190                | 0  | 149                              | 0%                                       | 78%                                       | 26   | 14%  | 0  |   | 13  | 9%  | 26                   | 100%  |
| Sumter       | MS   | 132                | 96                                       | 21                               | 73%                                      | 16%                                       | 3  | 2%   | 14   |   | 8   |   | 3                    | 100%  |
| Walton       | MS   | 103                | 7  | 75                               | 7%                                       | 73%                                       | 11   | 11%  | 1  | 1170  | 26  |   | 10                   | 91%   |
| FLVS         | MS   | 47                 | 12                                       | 28                               | 0%                                       | 0%  | 0  | 0%   | 3  | 2070  | 12  | 43%   | 0                    | 0%  |
| Baker        | S    | 61                 | 16                                       | 22                               | 26%                                      | 36%                                       | 17   | 28%  | 0  | 0,0   | 6   |   | 13                   | 76%   |
| Bradford     | S    | 59                 | 0  | 49                               | 0%                                       | 83%                                       | 0  | 0%   | 0  | 0%  | 1   | 2%  | 0                    | 0%  |

#### FSA, End of Course, and FSAA 2016 Participation and Performance High School Math

|              |      |                    |                                 |   |  |   |  | I  |  | 1   |            |   |  |   |
|--------------|------|--------------------|---------------------------------|---|--|---|--|--|--|---|------------|---|--|---|
| District     | Size | Number<br>Enrolled | # Participated in FSA w/ Accomm | #<br>Participated<br>in FSA w/o<br>Accomm | %<br>Participated<br>in FSA w/<br>Accomm | %<br>Participated<br>in FSA w/o<br>Accomm | # Participated<br>in Florida<br>Standards<br>Alternate<br>Assessment<br>(FSAA) | % Participated<br>in Florida<br>Standards<br>Alternate<br>Assessment | # Taking FSA<br>w/ Accomm<br>Who Scored<br>at Level 3<br>and Above | % Taking<br>FSA w/<br>Accomm<br>Who Scored<br>at Level 3<br>and Above | w/o Accomm | % Taking FSA<br>w/o Accomm<br>Who Scored at<br>Level 3 and<br>Above | # Taking FSAA<br>Who Scored at<br>Level 3 and<br>Above | % Taking<br>FSAA Who<br>Scored at<br>Level 3 and<br>Above |
| Calhoun      | S    | 55                 | 45                              | 2   | 82%                                      | 4%  | 5  | 9%   | 9  | 2070  | 1          | 50%   | 5  | 100%  |
| DeSoto       | S    | 40                 | 0                               | 30  | 0%                                       | 75%                                       | 4  | 10%  | 0  | 0%  | 3          | 10%   | 1  | 25%   |
| Dixie        | S    | 31                 | 28                              | 0   | 90%                                      | 0%  | 0  | 0%   | 5  | 18%   | 0          | 0%  | 0  | 0%  |
| Franklin     | S    | 20                 | 2                               | 13  | 10%                                      | 65%                                       | 0  |  | 1  | 50%   | 2          | 15%   | 0  | 070   |
| Gadsden      | S    | 77                 | 0                               | 47  | 0%                                       | 61%                                       | 14   |  | 0  | 0%  | 1          | 2%  | 7  | 50%   |
| Gilchrist    | S    | 82                 | 52                              | 23  | 63%                                      | 28%                                       | 2  | 2%   | 7  | 13%   | 14         | 61%   | 1  | 50%   |
| Glades       | S    | 22                 | 0                               | 20  | 0%                                       | 91%                                       | 0  | 0%   | 0  | 0%  | 1          | 5%  | 0  | 0%  |
| Gulf         | S    | 42                 | 22                              | 14  | 52%                                      | 33%                                       | 2  | 5%   | 2  | 9%  | 7          | 50%   | 1  | 50%   |
| Hamilton     | S    | *                  | *                               | *   | *  | *   | *  | *  | *  | *   | *          | *   | *  | *   |
| Hardee       | S    | 92                 | 1                               | 85  | 1%                                       | 92%                                       | 5  | 5%   | 0  | 0%  | 14         | 16%   | 3  | 60%   |
| Holmes       | S    | 37                 | 7                               | 28  | 19%                                      | 76%                                       | 1  | 3%   | 1  | 14%   | 3          | 11%   | 1  | 100%  |
| Jackson      | S    | 92                 | 10                              | 46  | 11%                                      | 50%                                       | 22   | 24%  | 0  | 0%  | 6          | 13%   | 12   | 55%   |
| Jefferson    | S    | 10                 | 5                               | 4   | 50%                                      | 40%                                       | 0  | 0%   | 0  | 070   | 0          | 0%  | 0  | 070   |
| Lafayette    | S    | 10                 | 7                               | 3   | 70%                                      | 30%                                       | 0  | 0%   | 2  | 29%   | 0          | 0%  | 0  |   |
| Levy         | S    | 129                | 55                              | 61  | 43%                                      | 47%                                       | 3  | 2%   | 9  | 16%   | 10         | 16%   | 0  | 0%  |
| Liberty      | S    | 15                 | 0                               | 9   | 0%                                       | 60%                                       | 4  | 27%  | 0  | 0%  | 1          | 11%   | 4  | 100%  |
| Madison      | S    | 49                 | 0                               | 45  | 0%                                       | 92%                                       | 0  | 0%   | 0  | 0%  | 6          | 13%   | 0  |   |
| Okeechobee   | S    | 228                | 12                              | 194                                       | 5%                                       | 85%                                       | 10   | 4%   | 0  | 0%  | 11         | 6%  | 1  | 10%   |
| Lake Wales   | S    | 100                | 0                               | 78  | 0%                                       | 78%                                       | 12   | 12%  | 0  | 0%  | 13         | 17%   | 5  | 42%   |
| Suwannee     | S    | 98                 | 2                               | 85  | 2%                                       | 87%                                       | 3  | 3%   | 0  | 0%  | 10         | 12%   | 1  | 33%   |
| Taylor       | S    | 28                 | 0                               | 24  | 0%                                       | 86%                                       | 0  | 0%   | 0  | 0%  | 3          | 13%   | 0  | 0%  |
| Union        | S    | 34                 | 2                               | 24  | 6%                                       | 71%                                       | 6  | 18%  | 0  | 0%  | 7          | 29%   | 2  | 33%   |
| Wakulla      | S    | 85                 | 35                              | 38  | 41%                                      | 45%                                       | 1  | 1%   | 4  | 11%   | 12         | 32%   | 1  | 100%  |
| Washington   | S    | 65                 | 47                              | 12  | 72%                                      | 18%                                       | 0  | 0%   | 1  | 2%  | 2          | 17%   | 0  | 0%  |
| FSDB         | S    | 126                | 24                              | 99  | 19%                                      | 79%                                       | 0  | 0%   | 5  | 21%   | 14         | 14%   | 0  | 070   |
| Wash Special | S    | 11                 | 0                               | 0   | 0%                                       | 0%  | 0  | 0%   | 0  | 0%  | 0          | 0%  | 0  | 0%  |
| FAU          | S    | *                  | *                               | *   | *  | *   | *  | *  | *  | *   | *          | *   | *  | *   |
| FSU          | S    | 30                 | 6                               | 24  | 20%                                      | 80%                                       | 0  | 0%   | 4  | 67%   | 13         | 54%   | 0  | 0%  |
| FAMU         | S    | *                  | *                               | *   | *  | *   | *  | *  | *  | *   | *          | *   | *  | *   |
| UF           | S    | 19                 | 0                               | 17  | 0%                                       | 89%                                       | 0  | 0%   | 0  | 0%  | 7          | 41%   | 0  | 0%  |
| State        |      | 49,613             | 3,976                           | 37,019                                    | 8%                                       | 75%                                       | 3,765  | 8%   | 580  | 15%   | 6,754      | 18%   | 1,968  | 52%   |

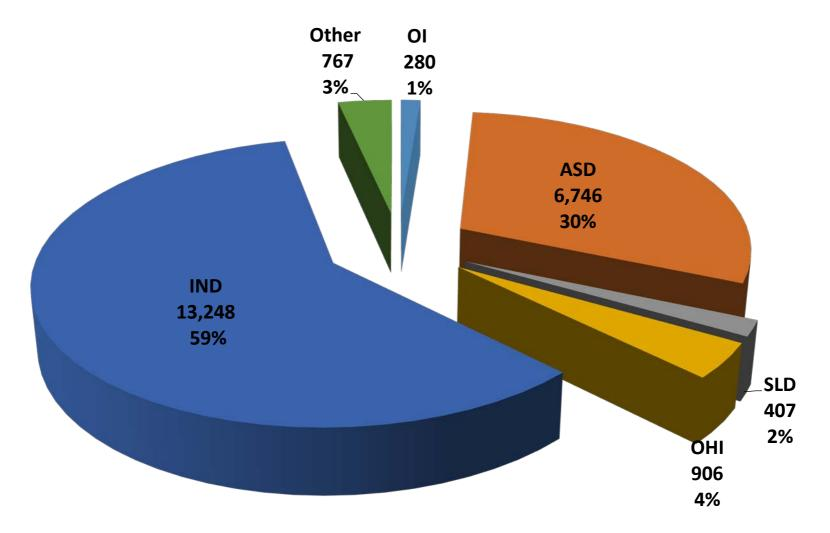
#### FSA, End of Course, and FSAA 2016 Participation and Performance Grade 3-High School Math

|                   | 1        | ,                  | 1  |   |  |   | ,  |  | ,  |   | 1          |   | 1  | 1   |
|-------------------|----------|--------------------|--|---|--|---|--|--|--|---|------------|---|--|---|
| District          | Size     | Number<br>Enrolled | #<br>Participated<br>in FSA w/<br>Accomm | #<br>Participated<br>in FSA w/o<br>Accomm | %<br>Participated<br>in FSA w/<br>Accomm | %<br>Participated<br>in FSA w/o<br>Accomm | # Participated<br>in Florida<br>Standards<br>Alternate<br>Assessment<br>(FSAA) | % Participated in Florida Standards Alternate Assessment | # Taking FSA<br>w/ Accomm<br>Who Scored<br>at Level 3<br>and Above | % Taking<br>FSA w/<br>Accomm<br>Who Scored<br>at Level 3<br>and Above | w/o Accomm | % Taking FSA<br>w/o Accomm<br>Who Scored at<br>Level 3 and<br>Above | # Taking FSAA<br>Who Scored at<br>Level 3 and<br>Above | % Taking<br>FSAA Who<br>Scored at<br>Level 3 and<br>Above |
| Broward           | VL       | 19,958             | 2,446                                    | 14,998                                    | 12%                                      | 75%                                       | 1,587  | 8%   | 429  | 18%   | 4,256      | 28%   | 705  | 44%   |
| Dade              | VL       | 22,109             | 3,503                                    | 15,066                                    | 16%                                      | 68%                                       | 2,421  | 11%  | 637  | 18%   | 3,697      | 25%   | 1382   | 57%   |
| Duval             | VL       | 10,275             | 1,038                                    | 7,380                                     | 10%                                      | 72%                                       | 1,258  | 12%  | 185  |   | 2,008      | 27%   | 720  | 57%   |
| Hillsborough      | VL       | 17,353             | 2,108                                    | 12,734                                    | 12%                                      | 73%                                       | 1,831  | 11%  | 250  |   | 2,933      | 23%   | 901  | 49%   |
| Orange            | VL       | 13,535             | 2,520                                    | 9,075                                     | 19%                                      | 67%                                       | 1,157  | 9%   | 335  |   | 1,739      | 19%   | 431  | 37%   |
| Palm Beach        | VL       | 18,218             | 5,232                                    | 10,757                                    | 29%                                      | 59%                                       | 1,516  | 8%   | 1,148  |   | 3,500      | 33%   | 728  | 48%   |
| Pinellas          | VL       | 6,913              | 982                                      | 4,714                                     | 14%                                      | 68%                                       | 700  | 10%  | 107  | 11%   | 1,217      | 26%   | 305  | 44%   |
| Brevard           | L        | 6,893              | 1,226                                    |   | 18%                                      | 70%                                       | 530  | 8%   | 163  |   | 1,528      | 32%   | 237  | 45%   |
| Collier           | <u> </u> | 3,681              | 968                                      | 2,190                                     | 26%                                      | 59%                                       | 402  | 11%  | 236  |   | 728        | 33%   | 217  | 54%   |
| Escambia          | <u>L</u> | 3,512              | 780                                      | 2,155                                     | 22%                                      | 61%                                       | 445  | 13%  | 86   |   | 448        | 21%   | 248  | 56%   |
| Lake              | L L      | 3,672              | 857                                      | 2,297                                     | 23%                                      | 63%                                       | 316  | 9%   | 67   |   | 519        | 23%   | 131  | 41%   |
| Lee               | L        | 7,008              | 1,603                                    | 4,573                                     | 23%                                      | 65%                                       | 433  | 6%   | 246  |   | 1,068      | 23%   | 190  | 44%   |
| Manatee<br>Marion | L L      | 4,236<br>3,556     | 677<br>894                               | 3,096<br>2,138                            | 16%<br>25%                               | 73%<br>60%                                | 209<br>336   | 5%<br>9%   | 89<br>56   |   | 833<br>387 | 27%<br>18%  | 65<br>179  | 31%<br>53%  |
| Osceola           | <u> </u> | 3,716              | 634                                      | 2,130                                     | 17%                                      | 64%                                       | 508  | 14%  | 76   |   | 427        | 18%   | 253  | 50%   |
| Pasco             | <u> </u> | 6,919              | 1,782                                    | 4,019                                     | 26%                                      | 58%                                       | 653  | 9%   | 218  |   | 990        | 25%   | 388  | 59%   |
| Polk              | i i      | 7,153              | 1,762                                    | 4,790                                     | 17%                                      | 67%                                       | 766  | 11%  | 22   |   | 748        | 16%   | 380  | 50%   |
| Saint Lucie       | Ī        | 2,809              | 894                                      | 1,514                                     | 32%                                      | 54%                                       | 232  | 8%   | 76   |   | 383        | 25%   | 114  | 49%   |
| Sarasota          | i        | 3,851              | 825                                      | 2,630                                     | 21%                                      | 68%                                       | 307  | 8%   | 165  |   | 965        | 37%   | 183  | 60%   |
| Seminole          | i        | 5,720              | 574                                      | 4,328                                     | 10%                                      | 76%                                       | 535  | 9%   | 81   |   | 1,268      | 29%   | 262  | 49%   |
| Volusia           | Ĺ        | 6,391              | 1,231                                    | 4,365                                     | 19%                                      | 68%                                       | 488  | 8%   | 184  |   | 1,021      | 23%   | 273  | 56%   |
| Alachua           | M        | 2,349              | 657                                      | 1,346                                     | 28%                                      | 57%                                       | 154  | 7%   | 60   | 9%  | 285        | 21%   | 60   | 39%   |
| Bay               | M        | 2,688              | 724                                      | 1,613                                     | 27%                                      | 60%                                       | 262  | 10%  | 102  |   | 507        | 31%   | 185  | 71%   |
| Clay              | M        | 4,285              | 918                                      | 2,879                                     | 21%                                      | 67%                                       | 310  | 7%   | 184  |   | 1,098      | 38%   | 174  | 56%   |
| Hernando          | M        | 1,503              | 539                                      | 733                                       | 36%                                      | 49%                                       | 148  | 10%  | 84   |   | 220        | 30%   | 65   | 44%   |
| Leon              | М        | 2,480              | 377                                      | 1,802                                     | 15%                                      | 73%                                       | 221  | 9%   | 67   |   | 547        | 30%   | 111  | 50%   |
| Okaloosa          | M        | 2,560              | 544                                      | 1,569                                     | 21%                                      | 61%                                       | 332  | 13%  | 180  | 33%   | 696        | 44%   | 248  | 75%   |
| Saint Johns       | M        | 3,335              | 971                                      | 2,058                                     | 29%                                      | 62%                                       | 203  | 6%   | 250  | 26%   | 978        | 48%   | 95   | 47%   |
| Santa Rosa        | M        | 1,989              | 337                                      | 1,341                                     | 17%                                      | 67%                                       | 264  | 13%  | 79   | 23%   | 488        | 36%   | 172  | 65%   |
| Charlotte         | MS       | 1,915              | 220                                      | 1,387                                     | 11%                                      | 72%                                       | 233  | 12%  | 50   | 23%   | 296        | 21%   | 176  | 76%   |
| Citrus            | MS       | 1,052              | 439                                      | 441                                       | 42%                                      | 42%                                       | 129  | 12%  | 64   |   | 160        | 36%   | 75   | 58%   |
| Columbia          | MS       | 891                | 177                                      | 593                                       | 20%                                      | 67%                                       | 76   | 9%   | 19   |   | 167        | 28%   | 38   | 50%   |
| Flagler           | MS       | 1,027              | 329                                      | 582                                       | 32%                                      | 57%                                       | 63   | 6%   | 36   |   | 138        | 24%   | 22   | 35%   |
| Hendry            | MS       | 624                | 86                                       | 446                                       | 14%                                      | 71%                                       | 59   | 9%   | 11   | 13%   | 92         | 21%   | 15   | 25%   |
| Highlands         | MS       | 1,030              | 352                                      | 515                                       | 34%                                      | 50%                                       | 105  | 10%  | 49   |   | 132        | 26%   | 63   | 60%   |
| Indian River      | MS       | 1,487              | 366                                      | 914                                       | 25%                                      | 61%                                       | 114  | 8%   | 40   |   | 213        | 23%   | 64   | 56%   |
| Martin            | MS       | 1,722              | 350                                      | 1,155                                     | 20%                                      | 67%                                       | 137  | 8%   | 81   |   | 398        | 34%   | 70   | 51%   |
| Monroe            | MS       | 788                | 361                                      | 356                                       | 46%                                      | 45%                                       | 46   | 6%   | 80   |   | 146        |   | 28   | 61%   |
| Nassau            | MS       | 958                | 255                                      | 608                                       | 27%                                      | 63%                                       | 66   | 7%   | 58   |   | 219        |   | 43   | 65%   |
| Putnam            | MS       | 1,048              | 152                                      | 698                                       | 15%                                      | 67%                                       | 166  | 16%  | 22   |   | 132        | 19%   | 128  | 77%   |
| Sumter            | MS       | 695                | 385                                      | 236                                       | 55%<br>15%                               | 34%                                       | 47   | 7%<br>10%  | 56   |   | 112        |   | 28   | 60%   |
| Walton<br>FLVS    | MS<br>MS | 518<br>179         | 78<br>71                                 | 366<br>91                                 | 15%<br>40%                               | 71%<br>51%                                | 53   | 10%  | 10<br>17   |   | 129<br>42  | 35%<br>46%  | 37   | 70%<br>0%   |
| Baker             | S        | 324                | 92                                       | 158                                       | 28%                                      | 49%                                       | 55   | 17%  | 17   |   | 65         | 40%   | 38   | 69%   |
| Bradford          | S        | 346                | 65                                       |   | 19%                                      | 49%<br>65%                                | 24   | 7%   | 19   | 11%   | 51         | 23%   | 18   | 75%   |
| Calhoun           | S        | 247                | 120                                      | 87  | 49%                                      | 35%                                       | 32   | 13%  | 25   |   | 36         |   | 16   | 50%   |
| Guillouit         | J        | 247                | 120                                      | 07  | 77/0                                     | 3370                                      | JZ   | 1370   | 23   | 2170  | 30         | +170  | 10   | 5070  |

#### FSA, End of Course, and FSAA 2016 Participation and Performance Grade 3-High School Math

| District     | Size | Number<br>Enrolled | # Participated in FSA w/ Accomm | # Participated in FSA w/o Accomm | % Participated in FSA w/ Accomm | %<br>Participated<br>in FSA w/o<br>Accomm | # Participated<br>in Florida<br>Standards<br>Alternate<br>Assessment<br>(FSAA) | % Participated in Florida Standards Alternate Assessment | # Taking FSA<br>w/ Accomm<br>Who Scored<br>at Level 3<br>and Above | % Taking<br>FSA w/<br>Accomm<br>Who Scored<br>at Level 3<br>and Above | w/o Accomm | % Taking FSA<br>w/o Accomm<br>Who Scored at<br>Level 3 and<br>Above | # Taking FSAA<br>Who Scored at<br>Level 3 and<br>Above | % Taking<br>FSAA Who<br>Scored at<br>Level 3 and<br>Above |
|--------------|------|--------------------|---------------------------------|----------------------------------|---------------------------------|---|--|--|--|---|------------|---|--|---|
| DeSoto       | S    | 323                | 121                             | 146                              | 37%                             | 45%                                       | 48   | 15%  | 8  | 7%  | 30         | 21%   | 27   | 56%   |
| Dixie        | S    | 228                | 121                             | 84                               | 53%                             | 37%                                       | 12   | 5%   | 27   |   | 29         |   | 12   | 100%  |
| Franklin     | S    | 151                | 35                              | 89                               | 23%                             | 59%                                       | 9  | 6%   | 7  | 20%   | 14         |   | 6  | 67%   |
| Gadsden      | S    | 471                | 21                              | 345                              | 4%                              | 73%                                       | 77   | 16%  | 8  |   | 61         | 18%   | 52   | 68%   |
| Gilchrist    | S    | 245                | 123                             | 96                               | 50%                             | 39%                                       | 19   | 8%   | 27   |   | 47         | 49%   | 9  |   |
| Glades       | S    | 204                | 76                              | 100                              | 37%                             | 49%                                       | 18   | 9%   | 20   | 26%   | 33         | 33%   | 11   | 61%   |
| Gulf         | S    | 176                | 88                              | 64                               | 50%                             | 36%                                       | 13   | 7%   | 10   |   | 26         |   | 11   | 85%   |
| Hamilton     | S    | 97                 | 16                              | 56                               | 16%                             | 58%                                       | 18   | 19%  | 1  | 6%  | 13         | 23%   | 11   | 61%   |
| Hardee       | S    | 448                | 157                             | 242                              | 35%                             | 54%                                       | 42   | 9%   | 12   | 8%  | 84         | 35%   | 28   | 67%   |
| Holmes       | S    | 285                | 75                              | 184                              | 26%                             | 65%                                       | 17   | 6%   | 9  | 12%   | 41         | 22%   | 10   | 59%   |
| Jackson      | S    | 527                | 132                             | 286                              | 25%                             | 54%                                       | 79   | 15%  | 7  | 5%  | 111        | 39%   | 38   | 48%   |
| Jefferson    | S    | 49                 | 16                              | 26                               | 33%                             | 53%                                       | 4  | 8%   | 0  | 0%  | 6          | 23%   | 4  | 100%  |
| Lafayette    | S    | 112                | 54                              | 43                               | 48%                             | 38%                                       | 12   | 11%  | 10   | 19%   | 15         | 35%   | 5  | 42%   |
| Levy         | S    | 616                | 247                             | 295                              | 40%                             | 48%                                       | 39   | 6%   | 24   | 10%   | 93         | 32%   | 18   | 46%   |
| Liberty      | S    | 102                | 29                              | 50                               | 28%                             | 49%                                       | 18   | 18%  | 4  | 14%   | 18         | 36%   | 17   | 94%   |
| Madison      | S    | 221                | 0                               | 201                              | 0%                              | 91%                                       | 13   | 6%   | 0  | 0%  | 38         | 19%   | 8  | 62%   |
| Okeechobee   | S    | 889                | 242                             | 562                              | 27%                             | 63%                                       | 53   | 6%   | 26   |   | 129        |   | 25   | 47%   |
| Lake Wales   | S    | 231                | 23                              | 179                              | 10%                             | 77%                                       | 17   | 7%   | 2  |   | 46         |   | 10   |   |
| Suwannee     | S    | 435                | 106                             | 250                              | 24%                             | 57%                                       | 50   | 11%  | 7  | 7%  | 45         | 18%   | 28   | 56%   |
| Taylor       | S    | 224                | 41                              | 133                              | 18%                             | 59%                                       | 32   | 14%  | 3  |   | 56         |   | 22   | 69%   |
| Union        | S    | 218                | 90                              | 103                              | 41%                             | 47%                                       | 23   | 11%  | 19   |   | 53         |   | 14   | 61%   |
| Wakulla      | S    | 431                | 178                             | 203                              | 41%                             | 47%                                       | 32   | 7%   | 36   |   | 95         |   | 21   | 66%   |
| Washington   | S    | 336                | 172                             | 120                              | 51%                             | 36%                                       | 24   | 7%   | 23   |   | 39         |   | 16   | 67%   |
| FSDB         | S    | 366                | 111                             | 228                              | 30%                             | 62%                                       | 21   | 6%   | 16   |   | 31         |   | 6  |   |
| Wash Special | S    | 13                 | 0                               | 2                                | 0%                              | 15%                                       | 0  | 0%   | 0  |   | 0          |   | 0  |   |
| FAU          | S    | 129                | 46                              | 66                               | 36%                             | 51%                                       | 12   | 9%   | 15   |   | 41         | 62%   | 8  | 67%   |
| FSU          | S    | 115                | 19                              | 96                               | 17%                             | 83%                                       | 0  | 0%   | 7  | 37%   | 54         |   | 0  | 0%  |
| FAMU         | S    | 13                 | 0                               | 12                               | 0%                              | 92%                                       | 0  | 0%   | 0  |   | 2          | 17%   | 0  | 0%  |
| UF           | S    | 60                 | 0                               | 58                               | 0%                              | 97%                                       | 0  | 0%   | 0  | 0%  | 18         | 31%   | 0  | 0%  |
| State        |      | 221,784            | 43,339                          | 146,860                          | 20%                             | 66%                                       | 20,633   | 9%   | 6,924  | 16%   | 39,292     | 27%   | 10,669   | 52%   |

# Primary Exceptionality of Students with Disabilities Taking Florida Standards Alternate Assessment 2015-16



# Students with Disabilities Taking the Florida Standards Alternate Assessment by Primary Exceptionality

## 2015-16 All Grades

|    | DISTRICT     | OI | SI | LI | DHH | VI | EBD | SLD | H/H |
|----|--------------|----|----|----|-----|----|-----|-----|-----|
| 1  | Alachua      | *  | *  | *  | *   | *  | *   | *   | *   |
| 2  | Baker        | *  | *  | *  | *   | *  | *   | *   | *   |
| 3  | Bay          | *  | *  | 12 | *   | *  | *   | 22  | *   |
| 4  | Bradford     | *  | *  | *  | *   | *  | *   | *   | *   |
| 5  | Brevard      | *  | *  | *  | *   | *  | *   | *   | *   |
| 6  | Broward      | 15 | *  | 26 | 11  | *  | *   | *   | *   |
| 7  | Calhoun      | *  | *  | *  | *   | *  | *   | *   | *   |
| 8  | Charlotte    | *  | *  | 17 | *   | *  | *   | *   | *   |
| 9  | Citrus       | *  | *  | *  | *   | *  | *   | 10  | *   |
| 10 | Clay         | *  | *  | *  | *   | *  | *   | *   | *   |
| 11 | Collier      | *  | *  | *  | *   | *  | *   | *   | *   |
| 12 | Columbia     | *  | *  | *  | *   | *  | *   | *   | *   |
| 13 | Dade         | 38 | *  | *  | 13  | *  | 27  | 26  | *   |
| 14 | DeSoto       | *  | *  | *  | *   | *  | *   | *   | *   |
| 15 | Dixie        | *  | *  | *  | *   | *  | *   | *   | *   |
| 16 | Duval        | 12 | *  | 15 | *   | *  | 13  | 33  | *   |
| 17 | Escambia     | *  | *  | *  | *   | *  | *   | 38  | *   |
| 18 | Flagler      | *  | *  | *  | *   | *  | *   | *   | *   |
| 19 | Franklin     | *  | *  | *  | *   | *  | *   | *   | *   |
| 20 | Gadsden      | *  | *  | *  | *   | *  | *   | *   | *   |
| 21 | Gilchrist    | *  | *  | *  | *   | *  | *   | *   | *   |
| 22 | Glades       | *  | *  | *  | *   | *  | *   | *   | *   |
| 23 | Gulf         | *  | *  | *  | *   | *  | *   | *   | *   |
| 24 | Hamilton     | *  | *  | *  | *   | *  | *   | *   | *   |
| 25 | Hardee       | *  | *  | *  | *   | *  | *   | *   | *   |
| 26 | Hendry       | *  | *  | *  | *   | *  | *   | *   | *   |
| 27 | Hernando     | *  | *  | *  | *   | *  | *   | *   | *   |
| 28 | Highlands    | *  | *  | *  | *   | *  | *   | *   | *   |
| 29 | Hillsborough | 17 | *  | *  | *   | *  | *   | 16  | *   |
| 30 | Holmes       | *  | *  | *  | *   | *  | *   | *   | *   |
| 31 | Indian River | *  | *  | *  | *   | *  | *   | *   | *   |
| 32 | Jackson      | *  | *  | *  | *   | *  | *   | *   | *   |
| 33 | Jefferson    | *  | *  | *  | *   | *  | *   | *   | *   |
| 34 | Lafayette    | *  | *  | *  | *   | *  | *   | *   | *   |
| 35 | Lake         | *  | *  | *  | *   | *  | *   | *   | *   |
| 36 | Lee          | 23 | *  | 20 | 18  | *  | *   | *   | *   |
| 37 | Leon         | *  | *  | *  | *   | *  | *   | *   | *   |
| 38 | Levy         | *  | *  | *  | *   | *  | *   | *   | *   |
| 39 | Liberty      | *  | *  | *  | *   | *  | *   | *   | *   |
| 40 | Madison      | *  | *  | *  | *   | *  | *   | *   | *   |

# Students with Disabilities Taking the Florida Standards Alternate Assessment by Primary Exceptionality

## 2015-16 All Grades

|    | DISTRICT   | OI  | SI | LI  | DHH | VI | EBD | SLD | H/H |
|----|------------|-----|----|-----|-----|----|-----|-----|-----|
| 41 | Manatee    | *   | *  | *   | *   | *  | *   | *   | *   |
| 42 | Marion     | *   | *  | *   | *   | *  | *   | *   | *   |
| 43 | Martin     | *   | *  | *   | *   | *  | *   | *   | *   |
| 44 | Monroe     | *   | *  | *   | *   | *  | *   | *   | *   |
| 45 | Nassau     | *   | *  | *   | *   | *  | *   | *   | *   |
| 46 | Okaloosa   | *   | *  | 24  | *   | *  | *   | 16  | *   |
| 47 | Okeechobee | *   | *  | *   | *   | *  | *   | *   | *   |
| 48 | Orange     | 36  | *  | 16  | *   | *  | *   | 16  | *   |
| 49 | Osceola    | *   | *  | *   | *   | *  | *   | *   | *   |
| 50 | Palm Beach | 11  | *  | 17  | 11  | *  | 22  | 65  | *   |
| 51 | Pasco      | *   | *  | *   | *   | *  | *   | 11  | *   |
| 52 | Pinellas   | *   | *  | *   | *   | *  | *   | *   | *   |
| 53 | Polk       | 11  | *  | *   | *   | *  | *   | 15  | *   |
| 54 | Putnam     | *   | *  | *   | *   | *  | *   | *   | *   |
| 55 | St. Johns  | *   | *  | *   | *   | *  | *   | *   | *   |
| 56 | St. Lucie  | *   | *  | *   | *   | *  | *   | *   | *   |
| 57 | Santa Rosa | *   | *  | 17  | *   | *  | *   | 21  | *   |
| 58 | Sarasota   | *   | *  | 23  | *   | *  | *   | *   | *   |
| 59 | Seminole   | *   | *  | *   | *   | *  | *   | *   | *   |
| 60 | Sumter     | *   | *  | *   | *   | *  | *   | *   | *   |
| 61 | Suwannee   | *   | *  | *   | *   | *  | *   | *   | *   |
| 62 | Taylor     | *   | *  | *   | *   | *  | *   | *   | *   |
| 63 | Union      | *   | *  | *   | *   | *  | *   | *   | *   |
| 64 | Volusia    | *   | *  | *   | *   | *  | *   | 30  | *   |
| 65 | Wakulla    | *   | *  | *   | *   | *  | *   | *   | *   |
| 66 | Walton     | *   | *  | *   | *   | *  | *   | *   | *   |
| 67 | Washington | *   | *  | *   | *   | *  | *   | *   | *   |
| 68 | FSBD       | *   | *  | *   | *   | 14 | *   | *   | *   |
| 69 | Doz/Okee   | *   | *  | *   | *   | *  | *   | *   | *   |
| 72 | FAU Lab    | *   | *  | *   | *   | *  | *   | *   | *   |
| 73 | FSU Lab    | *   | *  | *   | *   | *  | *   | *   | *   |
| 74 | FAMU Lab   | *   | *  | *   | *   | *  | *   | *   | *   |
| 75 | UF Lab     | *   | *  | *   | *   | *  | *   | *   | *   |
|    | STATE      | 280 | 12 | 275 | 101 | 37 | 158 | 407 | 70  |

# Students with Disabilities Taking the Florida Standards Alternate Assessment by Primary Exceptionality

# **2015-16** All Grades

|    | DISTRICT     | DSI | ASD | ТВІ | ОНІ | IND   | Unknown | TOTAL |
|----|--------------|-----|-----|-----|-----|-------|---------|-------|
| 1  | Alachua      | *   | 47  | *   | 26  | 86    | *       | 184   |
| 2  | Baker        | *   | *   | *   | *   | 46    | *       | 51    |
| 3  | Bay          | *   | 62  | *   | 13  | 124   | *       | 249   |
| 4  | Bradford     | *   | *   | *   | *   | 22    | *       | 30    |
| 5  | Brevard      | *   | 129 | *   | *   | 359   | *       | 511   |
| 6  | Broward      | *   | 706 | 12  | 45  | 964   | *       | 1,800 |
| 7  | Calhoun      | *   | *   | *   | *   | 21    | *       | 35    |
| 8  | Charlotte    | *   | 63  | *   | 29  | 131   | *       | 247   |
| 9  | Citrus       | *   | 31  | *   | *   | 106   | *       | 163   |
| 10 | Clay         | *   | 104 | *   | 14  | 235   | *       | 367   |
| 11 | Collier      | *   | 95  | *   | 35  | 252   | *       | 385   |
| 12 | Columbia     | *   | 16  | *   | *   | 61    | *       | 84    |
| 13 | Dade         | *   | 962 | *   | 21  | 1,410 | *       | 2,520 |
| 14 | DeSoto       | *   | *   | *   | *   | 47    | *       | 62    |
| 15 | Dixie        | *   | *   | *   | *   | 10    | *       | 15    |
| 16 | Duval        | *   | 348 | *   | 43  | 849   | *       | 1,332 |
| 17 | Escambia     | *   | 113 | *   | 39  | 224   | *       | 428   |
| 18 | Flagler      | *   | 36  | *   | *   | 46    | *       | 92    |
| 19 | Franklin     | *   | *   | *   | *   | *     | *       | *     |
| 20 | Gadsden      | *   | 11  | *   | *   | 68    | *       | 82    |
| 21 | Gilchrist    | *   | *   | *   | *   | 18    | *       | 21    |
| 22 | Glades       | *   | *   | *   | *   | 15    | *       | 20    |
| 23 | Gulf         | *   | *   | *   | *   | *     | *       | 14    |
| 24 | Hamilton     | *   | *   | *   | *   | 20    | *       | 21    |
| 25 | Hardee       | *   | 16  | *   | *   | 35    | *       | 52    |
| 26 | Hendry       | *   | *   | *   | *   | 44    | *       | 55    |
| 27 | Hernando     | *   | 43  | *   | 10  | 79    | *       | 145   |
| 28 | Highlands    | *   | 21  | *   | *   | 63    | *       | 109   |
| 29 | Hillsborough | *   | 547 | *   | 63  | 1,190 | *       | 1,856 |
| 30 | Holmes       | *   | *   | *   | *   | 18    | *       | 26    |
| 31 | Indian River | *   | 35  | *   | *   | 80    | *       | 140   |
| 32 | Jackson      | *   | 26  | *   | *   | 55    | *       | 87    |
| 33 | Jefferson    | *   | *   | *   | *   | *     | *       | *     |
| 34 | Lafayette    | *   | *   | *   | *   | 10    | *       | 13    |
| 35 | Lake         | *   | 99  | *   | 26  | 194   | *       | 340   |
| 36 | Lee          | *   | 191 | *   | 44  | 248   | *       | 568   |
| 37 | Leon         | *   | 57  | *   | *   | 246   | *       | 314   |
| 38 | Levy         | *   | *   | *   | *   | 26    | *       | 40    |
| 39 | Liberty      | *   | *   | *   | *   | 23    | *       | 24    |
| 40 | Madison      | *   | *   | *   | *   | 16    | *       | 21    |

# Students with Disabilities Taking the Florida Standards Alternate Assessment by Primary Exceptionality

## 2015-16 All Grades

|    | DISTRICT   | DSI | ASD   | TBI | OHI | IND    | Unknown | TOTAL  |
|----|------------|-----|-------|-----|-----|--------|---------|--------|
| 41 | Manatee    | *   | 78    | *   | 16  | 114    | *       | 228    |
| 42 | Marion     | *   | 84    | *   | *   | 251    | *       | 359    |
| 43 | Martin     | *   | 37    | *   | *   | 59     | *       | 115    |
| 44 | Monroe     | *   | 11    | *   | *   | 45     | *       | 62     |
| 45 | Nassau     | *   | 10    | *   | *   | 51     | *       | 69     |
| 46 | Okaloosa   | *   | 58    | *   | 17  | 215    | *       | 346    |
| 47 | Okeechobee | *   | 12    | *   | *   | 41     | *       | 57     |
| 48 | Orange     | *   | 455   | *   | 106 | 709    | *       | 1,349  |
| 49 | Osceola    | *   | 292   | *   | 18  | 340    | *       | 661    |
| 50 | Palm Beach | *   | 661   | *   | 27  | 837    | *       | 1,659  |
| 51 | Pasco      | *   | 173   | *   | 34  | 376    | *       | 624    |
| 52 | Pinellas   | *   | 146   | *   | 18  | 585    | *       | 757    |
| 53 | Polk       | *   | 170   | *   | 24  | 610    | *       | 849    |
| 54 | Putnam     | *   | 29    | *   | 10  | 141    | *       | 193    |
| 55 | St. Johns  | *   | 100   | *   | 27  | 95     | *       | 239    |
| 56 | St. Lucie  | *   | 92    | *   | *   | 156    | *       | 285    |
| 57 | Santa Rosa | *   | 63    | *   | 20  | 147    | *       | 275    |
| 58 | Sarasota   | *   | 104   | *   | 14  | 181    | *       | 338    |
| 59 | Seminole   | *   | 171   | *   | 27  | 278    | *       | 491    |
| 60 | Sumter     | *   | *     | *   | *   | 30     | *       | 49     |
| 61 | Suwannee   | *   | 14    | *   | *   | 28     | *       | 53     |
| 62 | Taylor     | *   | *     | *   | *   | 30     | *       | 36     |
| 63 | Union      | *   | *     | *   | *   | 14     | *       | 23     |
| 64 | Volusia    | *   | 118   | *   | 26  | 352    | *       | 547    |
| 65 | Wakulla    | *   | *     | *   | *   | 38     | *       | 45     |
| 66 | Walton     | *   | *     | *   | *   | 39     | *       | 56     |
| 67 | Washington | *   | *     | *   | *   | 11     | *       | 26     |
| 68 | FSBD       | *   | *     | *   | *   | 11     | *       | 32     |
| 69 | Doz/Okee   | *   | *     | *   | *   | *      | *       | *      |
| 72 | FAU Lab    | *   | 11    | *   | *   | *      | *       | 11     |
| 73 | FSU Lab    | *   | *     | *   | *   | *      | *       | *      |
| 74 | FAMU Lab   | *   | *     | *   | *   | *      | *       | *      |
| 75 | UF Lab     | *   | *     | *   | *   | *      | *       | *      |
|    | STATE      | 12  | 6,746 | 71  | 906 | 13,248 | 31      | 22,354 |

# Percent of PK Children Substantially Increasing Their Rate of Growth by Time of Exit from PK 2015-16

|    | District     | Total #<br>Students | Personal Social<br>Domain | Communication<br>Domain | Adaptive<br>Domain |
|----|--------------|---------------------|---------------------------|-------------------------|--------------------|
| 1  | Alachua      | 97                  | 80.4%                     | 50.0%                   | 75.0%              |
|    | Baker        | 15                  | 100.0%                    | 66.7%                   | 0.0%               |
|    | Bay          | 122                 | 51.5%                     | 71.3%                   | 53.6%              |
|    | Bradford     | 10                  | 100.0%                    | 100.0%                  | 100.0%             |
| 5  | Brevard      | 556                 | 54.1%                     | 61.2%                   | 51.9%              |
| 6  | Broward      | 1,052               | 65.2%                     | 56.7%                   | 49.5%              |
| 7  | Calhoun      | 19                  | 100.0%                    | 76.9%                   | 0.0%               |
| 8  | Charlotte    | 44                  | 75.0%                     | 56.0%                   | 70.0%              |
| 9  | Citrus       | 20                  | 36.4%                     | 61.5%                   | 33.3%              |
| 10 | Clay         | 224                 | 63.9%                     | 69.6%                   | 60.5%              |
| 11 | Collier      | 111                 | 67.8%                     | 58.2%                   | 65.5%              |
| 12 | Columbia     | 41                  | 60.0%                     | 68.2%                   | 57.1%              |
| 13 | Dade         | 1,088               | 64.9%                     | 58.6%                   | 52.3%              |
| 14 | DeSoto       | 31                  | 35.7%                     | 52.2%                   | 8.3%               |
| 15 | Dixie        | 14                  | 100.0%                    | 100.0%                  | 100.0%             |
| 16 | Duval        | 626                 | 66.9%                     | 61.8%                   | 59.4%              |
| 17 | Escambia     | 146                 | 63.5%                     | 58.5%                   | 53.8%              |
| 18 | Flagler      | *                   | *                         | *                       | *                  |
| 19 | Franklin     | *                   | *                         | *                       | *                  |
| 20 | Gadsden      | *                   | *                         | *                       | *                  |
| 21 | Gilchrist    | 26                  | 50.0%                     | 73.3%                   | 69.2%              |
| 22 | Glades       | 10                  | 100.0%                    | 100.0%                  | N/A                |
| 23 | Gulf         | 15                  | 66.7%                     | 85.7%                   | 0.0%               |
| 24 | Hamilton     | *                   | *                         | *                       | *                  |
|    | Hardee       | 14                  | 75.0%                     | 66.7%                   | 66.7%              |
| 26 | Hendry       | 21                  | 100.0%                    | 55.6%                   | 75.0%              |
|    | Hernando     | 141                 | 63.9%                     | 66.3%                   | 71.0%              |
|    | Highlands    | 60                  | 86.7%                     | 81.8%                   | 90.0%              |
|    | Hillsborough | 793                 | 53.0%                     | 67.6%                   | 52.5%              |
|    | Holmes       | 13                  | 100.0%                    | 88.9%                   | 60.0%              |
|    | Indian River | 45                  | 78.9%                     | 75.0%                   | 72.2%              |
|    | Jackson      | *                   | *                         | *                       | *                  |
|    | Jefferson    | *                   | *                         | *                       | *                  |
|    | Lafayette    | *                   | *                         | *                       | *                  |
|    | Lake         | 122                 | 57.9%                     | 59.0%                   | 46.7%              |
|    | Lee          | 382                 | 63.1%                     | 56.0%                   | 49.3%              |
|    | Leon         | 434                 | 82.8%                     | 76.5%                   | 76.2%              |
|    | Levy         | 26                  | 70.0%                     | 58.3%                   | 61.5%              |
|    | Liberty      | *                   | *                         | *                       | *                  |
| -  | Madison      | 31                  | 100.0%                    | 78.6%                   | 88.9%              |
|    | Manatee      | 273                 | 54.7%                     | 62.0%                   | 37.3%              |
| 42 | Marion       | 168                 | 67.9%                     | 62.3%                   | 60.3%              |

# Percent of PK Children Substantially Increasing Their Rate of Growth by Time of Exit from PK 2015-16

|    | District   | Total #<br>Students | Personal Social<br>Domain | Communication Domain | Adaptive<br>Domain |
|----|------------|---------------------|---------------------------|----------------------|--------------------|
| 43 | Martin     | 46                  | 75.0%                     | 60.0%                | 57.1%              |
| 44 | Monroe     | 46                  | 81.0%                     | 69.0%                | 53.8%              |
| 45 | Nassau     | 61                  | 33.3%                     | 68.4%                | 36.4%              |
| 46 | Okaloosa   | 119                 | 75.5%                     | 75.9%                | 66.1%              |
| 47 | Okeechobee | *                   | *                         | *                    | *                  |
| 48 | Orange     | 595                 | 79.4%                     | 68.2%                | 66.0%              |
| 49 | Osceola    | 146                 | 56.0%                     | 54.7%                | 52.6%              |
| 50 | Palm Beach | 795                 | 58.8%                     | 61.8%                | 52.9%              |
| 51 | Pasco      | 267                 | 58.8%                     | 59.5%                | 52.0%              |
| 52 | Pinellas   | 480                 | 75.3%                     | 73.1%                | 62.7%              |
| 53 | Polk       | 243                 | 69.2%                     | 61.9%                | 61.8%              |
| 54 | Putnam     | 64                  | 71.9%                     | 66.7%                | 58.6%              |
| 55 | St. Johns  | 153                 | 37.3%                     | 51.4%                | 33.9%              |
| 56 | St. Lucie  | 119                 | 78.7%                     | 52.6%                | 56.1%              |
| 57 | Santa Rosa | 21                  | 42.9%                     | 53.3%                | 14.3%              |
| 58 | Sarasota   | 143                 | 57.4%                     | 71.0%                | 48.1%              |
| 59 | Seminole   | 201                 | 74.6%                     | 82.6%                | 68.8%              |
| 60 | Sumter     | 29                  | 60.0%                     | 55.6%                | 77.8%              |
| 61 | Suwannee   | 28                  | 38.5%                     | 45.5%                | 42.1%              |
| 62 | Taylor     | 29                  | 60.0%                     | 78.6%                | 62.5%              |
| 63 | Union      | *                   | *                         | *                    | *                  |
| 64 | Volusia    | 178                 | 75.6%                     | 51.4%                | 63.1%              |
| 65 | Wakulla    | 146                 | 94.3%                     | 86.0%                | 89.2%              |
| 66 | Walton     | 29                  | 46.7%                     | 72.0%                | 63.2%              |
| 67 | Washington | *                   | *                         | *                    | *                  |
|    | Unmatched  | 112                 | 77.1%                     | 60.5%                | 57.1%              |
|    | State      | 10,867              | 66.5%                     | 63.2%                | 56.8%              |

Data Source: BDI2 Data Manager Database and Preschool Outcomes Database, University of Miami

Unmatched = Child's entry and exit assessments conducted by different districts. Results are included in statewide calculations but not in individual district calculation.

N/A = there were no numerical values in the categories necessary to perform the computation. For example, if results for an outcome area were available for 3 children, and all 3 children were in category E, it is not possible to compute a value for Summary Statement #1 (c+d/a+b+c+d).

<sup>\*</sup>Number of students is less than 10 (including 0).

# Percent of PK Children Functioning Within Age Expectations by Time of Exit from PK 2015-16

|    | District     | Total #<br>Students | Personal Social<br>Domain | Communication Domain | Adaptive<br>Domain |
|----|--------------|---------------------|---------------------------|----------------------|--------------------|
| 1  | Alachua      | 97                  | 84.5%                     | 68.0%                | 77.3%              |
|    | Baker        | 15                  | 100.0%                    | 93.3%                | 86.7%              |
| 3  | Bay          | 122                 | 85.2%                     | 53.3%                | 87.7%              |
|    | Bradford     | 10                  | 100.0%                    | 90.0%                | 90.0%              |
| 5  | Brevard      | 556                 | 85.3%                     | 75.5%                | 83.5%              |
| 6  | Broward      | 1,052               | 73.7%                     | 51.6%                | 66.1%              |
| 7  | Calhoun      | 19                  | 94.7%                     | 84.2%                | 84.2%              |
| 8  | Charlotte    | 44                  | 81.8%                     | 68.2%                | 81.8%              |
| 9  | Citrus       | 20                  | 60.0%                     | 65.0%                | 65.0%              |
| 10 | Clay         | 224                 | 85.7%                     | 71.9%                | 82.6%              |
| 11 | Collier      | 111                 | 76.6%                     | 54.1%                | 80.2%              |
| 12 | Columbia     | 41                  | 82.9%                     | 73.2%                | 73.2%              |
| 13 | Dade         | 1,088               | 73.4%                     | 48.0%                | 65.6%              |
| 14 | DeSoto       | 31                  | 71.0%                     | 54.8%                | 64.5%              |
| 15 | Dixie        | 14                  | 100.0%                    | 100.0%               | 100.0%             |
|    | Duval        | 626                 | 83.1%                     | 61.5%                | 76.0%              |
| 17 | Escambia     | 146                 | 82.9%                     | 71.2%                | 81.5%              |
| 18 | Flagler      | *                   | *                         | *                    | *                  |
| 19 | Franklin     | *                   | *                         | *                    | *                  |
| 20 | Gadsden      | *                   | *                         | *                    | *                  |
|    | Gilchrist    | 26                  | 76.9%                     | 84.6%                | 80.8%              |
|    | Glades       | 10                  | 100.0%                    | 100.0%               | 100.0%             |
|    | Gulf         | 15                  | 93.3%                     | 93.3%                | 86.7%              |
|    | Hamilton     | *                   | *                         | *                    | *                  |
|    | Hardee       | 14                  | 85.7%                     | 78.6%                | 92.9%              |
|    | Hendry       | 21                  | 100.0%                    | 81.0%                | 95.2%              |
|    | Hernando     | 141                 | 78.0%                     | 74.5%                | 76.6%              |
|    | Highlands    | 60                  | 96.7%                     | 90.0%                | 98.3%              |
|    | Hillsborough | 793                 | 80.1%                     | 74.1%                | 80.7%              |
|    | Holmes       | 13                  | 92.3%                     | 92.3%                | 84.6%              |
|    | Indian River | 45                  | 91.1%                     | 73.3%                | 86.7%              |
|    | Jackson      | *                   | *                         | *                    | *                  |
|    | Jefferson    | *                   | *                         | *                    | *                  |
|    | Lafayette    | *                   | *                         | *                    | *                  |
|    | Lake         | 122                 | 75.4%                     | 45.9%                | 59.8%              |
|    | Lee          | 382                 | 73.8%                     | 48.7%                | 63.9%              |
|    | Leon         | 434                 | 86.4%                     | 72.1%                | 83.6%              |
|    | Levy         | 26                  | 84.6%                     | 69.2%                | 69.2%              |
|    | Liberty      | *                   | *                         | *                    | *                  |
|    | Madison      | 31                  | 93.5%                     | 87.1%                | 96.8%              |
|    | Manatee      | 273                 | 89.4%                     | 82.8%                | 85.7%              |
| 42 | Marion       | 168                 | 79.8%                     | 64.3%                | 77.4%              |

# Percent of PK Children Functioning Within Age Expectations by Time of Exit from PK 2015-16

|    | District   | Total #<br>Students | Personal Social<br>Domain | Communication<br>Domain | Adaptive<br>Domain |
|----|------------|---------------------|---------------------------|-------------------------|--------------------|
| 43 | Martin     | 46                  | 84.8%                     | 73.9%                   | 80.4%              |
| 44 | Monroe     | 46                  | 89.1%                     | 71.7%                   | 87.0%              |
| 45 | Nassau     | 61                  | 78.7%                     | 70.5%                   | 75.4%              |
| 46 | Okaloosa   | 119                 | 84.0%                     | 75.6%                   | 80.7%              |
| 47 | Okeechobee | *                   | *                         | *                       | *                  |
| 48 | Orange     | 595                 | 81.3%                     | 66.1%                   | 78.3%              |
| 49 | Osceola    | 146                 | 71.9%                     | 51.4%                   | 63.7%              |
| 50 | Palm Beach | 795                 | 86.0%                     | 78.2%                   | 85.9%              |
| 51 | Pasco      | 267                 | 80.1%                     | 76.8%                   | 80.1%              |
| 52 | Pinellas   | 480                 | 87.9%                     | 80.6%                   | 86.5%              |
| 53 | Polk       | 243                 | 81.5%                     | 59.3%                   | 76.5%              |
| 54 | Putnam     | 64                  | 81.3%                     | 64.1%                   | 75.0%              |
| 55 | St. Johns  | 153                 | 77.8%                     | 69.9%                   | 71.2%              |
| 56 | St. Lucie  | 119                 | 74.8%                     | 61.3%                   | 74.8%              |
| 57 | Santa Rosa | 21                  | 76.2%                     | 66.7%                   | 71.4%              |
| 58 | Sarasota   | 143                 | 79.7%                     | 75.5%                   | 79.0%              |
| 59 | Seminole   | 201                 | 89.1%                     | 84.1%                   | 88.1%              |
| 60 | Sumter     | 29                  | 86.2%                     | 82.8%                   | 93.1%              |
| 61 | Suwannee   | 28                  | 64.3%                     | 32.1%                   | 50.0%              |
| 62 | Taylor     | 29                  | 93.1%                     | 89.7%                   | 89.7%              |
| 63 | Union      | *                   | *                         | *                       | *                  |
| 64 | Volusia    | 178                 | 78.7%                     | 62.4%                   | 74.7%              |
| 65 | Wakulla    | 146                 | 95.9%                     | 94.5%                   | 93.8%              |
| 66 | Walton     | 29                  | 65.5%                     | 62.1%                   | 62.1%              |
| 67 | Washington | *                   | *                         | *                       | *                  |
|    | Unmatched  | 112                 | 83.9%                     | 64.3%                   | 78.6%              |
|    | State      | 10,867              | 81.1%                     | 66.5%                   | 77.2%              |

Data Source: BDI2 Data Manager Database and Preschool Outcomes Database, University of Miami

Unmatched = Child's entry and exit assessments conducted by different districts. Results are included in statewide calculations but not in individual district calculation.

N/A = there were no numerical values in the categories necessary to perform the computation. For example, if results for an outcome area were available for 3 children, and all 3 children were in category E, it is not possible to compute a value for Summary Statement #1 (c+d/a+b+c+d).

<sup>\*</sup>Number of students is less than 10 (including 0).

#### FTE Data

Exceptional Student Education Programs, FTE Distribution, 2015-16
The tables on pages 44-47 display the number and percent of ESE UFTE reported for all exceptional students in 2015-16. The table on pages 44-46 shows the raw UFTE while the table on pages 47-48 shows the percent of UFTE in each cost factor program.

Exceptional Students in DJJ Education Programs, FTE Distribution, 2015-16 The tables on pages 48-51 display the number and percent of ESE UFTE reported for all exceptional students served in Department of Juvenile Justice educational programs for 2015-16. The table on pages 48-49 shows the raw UFTE while the table on pages 50-54 shows the percent of UFTE in each cost factor program.

Exceptional Students in Charter Schools, FTE Distribution, 2015-16
The tables on pages 52-55 display the number and percent of ESE UFTE reported for all exceptional students served in charter schools for 2015-16. The table on pages 52-53 shows the raw UFTE while the table on pages 54-55 shows the percent of UFTE in each cost factor program.

#### 2015-16 FEFP - Final Calculation Unweighted FTE by ESE Program PK-12 Total

|    | District     | 111       | 112       | 113       | 254      | 255    | Total     |
|----|--------------|-----------|-----------|-----------|----------|--------|-----------|
|    | Alachua      | 2,188.40  | 3,502.99  | 1,205.82  | 65.40    | 10.76  | 6,973.37  |
|    | Baker        | 252.63    | 243.18    | 129.72    | 8.00     | 0.96   | 634.49    |
| 3  | Bay          | 1,742.77  | 2,006.68  | 918.11    | 577.34   | 73.91  | 5,318.81  |
|    | Bradford     | 280.27    | 305.34    | 200.04    | 15.93    | 2.06   | 803.64    |
|    | Brevard      | 4,748.07  | 7,398.23  | 4,637.40  | 894.29   | 133.57 | 17,811.56 |
| 6  | Broward      | 13,226.96 | 19,912.12 | 12,981.63 | 1,714.13 | 370.38 | 48,205.22 |
| 7  | Calhoun      | 172.04    | 154.76    | 110.35    | 18.65    | 1.32   | 457.12    |
|    | Charlotte    | 962.62    | 1,447.46  | 767.90    | 191.24   | 8.60   | 3,377.82  |
|    | Citrus       | 685.48    | 1,117.85  | 545.66    | 111.51   | 2.34   | 2,462.84  |
| 10 | Clay         | 3,138.06  | 4,248.32  | 1,824.25  | 355.39   | 38.91  | 9,604.93  |
| 11 | Collier      | 1,853.60  | 3,917.46  | 2,550.30  | 346.05   | 122.67 | 8,790.08  |
| 12 | Columbia     | 587.77    | 740.00    | 404.76    | 24.49    | 2.69   | 1,759.71  |
| 13 | Miami-Dade   | 18,724.60 | 32,959.74 | 23,899.38 | 2,096.19 | 276.08 | 77,955.99 |
|    | DeSoto       | 304.68    | 298.17    | 182.48    | 5.54     | 0.75   | 791.62    |
|    | Dixie        | 206.11    | 201.90    | 117.18    | 16.59    | 2.18   | 543.96    |
|    | Duval        | 7,760.00  | 9,773.36  | 5,317.92  | 760.02   | 235.33 | 23,846.63 |
|    | Escambia     | 2,480.89  | 3,641.83  | 2,136.84  | 200.10   | 175.46 | 8,635.12  |
|    | Flagler      | 487.82    | 889.49    | 504.77    | 42.71    | 4.76   | 1,929.55  |
|    | Franklin     | 80.42     | 94.79     | 42.51     | 9.00     | 3.72   | 230.44    |
|    | Gadsden      | 256.21    | 407.44    | 173.53    | 25.17    | 4.20   | 866.55    |
|    | Gilchrist    | 198.94    | 202.20    | 184.19    | 48.06    | 3.77   | 637.16    |
|    | Glades       | 138.13    | 140.16    | 29.94     | 10.03    | 0.00   | 318.26    |
|    | Gulf         | 115.63    | 122.13    | 112.65    | 25.12    | 7.90   | 383.43    |
|    | Hamilton     | 80.59     | 67.28     | 38.41     | 12.39    | 5.70   | 204.37    |
|    | Hardee       | 228.24    | 331.44    | 216.09    | 13.53    | 3.31   | 792.61    |
|    | Hendry       | 369.37    | 499.77    | 309.30    | 13.87    | 4.51   | 1,196.82  |
|    | Hernando     | 1,185.85  | 1,246.60  | 961.39    | 171.79   | 30.15  | 3,595.78  |
|    | Highlands    | 733.58    | 863.79    | 572.35    | 30.86    | 14.73  | 2,215.31  |
|    | Hillsborough | 13,307.88 | 18,516.12 | 7,646.79  | 1,248.20 | 224.54 | 40,943.53 |
|    | Holmes       | 181.93    | 198.58    | 89.03     | 7.00     | 0.00   | 476.54    |
|    | Indian River | 806.78    | 1,343.05  | 869.09    | 121.85   | 40.61  | 3,181.38  |
|    | Jackson      | 453.35    | 372.49    | 194.08    | 82.94    | 5.27   | 1,108.13  |
|    | Jefferson    | 76.51     | 39.66     | 35.46     | 0.50     | 0.16   | 152.29    |
|    | Lafayette    | 81.90     | 106.50    | 43.19     | 4.00     | 0.00   | 235.59    |
|    | Lake         | 1,864.52  | 2,721.21  | 1,807.00  | 456.10   | 41.14  | 6,889.97  |
|    | Lee          | 4,641.15  | 7,493.38  | 5,250.83  | 325.19   | 49.90  | 17,760.45 |
|    | Leon         | 2,472.09  | 2,389.66  | 1,482.91  | 301.60   | 46.06  | 6,692.32  |
|    | Levy         | 373.35    | 580.49    | 387.42    | 21.47    | 1.99   | 1,364.72  |
|    | Liberty      | 102.43    | 74.82     | 49.30     | 46.04    | 4.75   | 277.34    |
|    | Madison      | 217.84    | 178.15    | 153.65    | 4.33     | 0.05   | 554.02    |
|    | Manatee      | 3,222.38  | 4,397.93  | 2,743.21  | 248.83   | 41.49  | 10,653.84 |
|    | Marion       | 2,480.86  | 3,713.89  | 2,523.51  | 138.06   | 17.31  | 8,873.63  |
| -  | Martin       | 983.24    | 1,633.59  | 779.21    | 182.82   | 47.77  | 3,626.63  |
|    | Monroe       | 522.97    | 658.77    | 383.21    | 46.05    | 3.83   | 1,614.83  |
|    | Nassau       | 607.26    | 843.11    | 525.79    | 41.81    | 6.80   | 2,024.77  |
|    | Okaloosa     | 1,597.00  | 2,352.97  | 1,261.05  | 189.91   | 64.48  | 5,465.41  |
| -  | Okeechobee   | 374.65    | 696.88    | 452.30    | 3.00     | 2.38   | 1,529.21  |
| 48 | Orange       | 7,267.87  | 15,114.97 | 10,488.29 | 2,639.89 | 410.99 | 35,922.01 |

#### 2015-16 FEFP - Final Calculation Unweighted FTE by ESE Program PK-12 Total

|    | District           | 111        | 112        | 113        | 254       | 255      | Total      |
|----|--------------------|------------|------------|------------|-----------|----------|------------|
| 49 | Osceola            | 2,028.45   | 3,731.69   | 2,975.19   | 399.22    | 84.38    | 9,218.93   |
| 50 | Palm Beach         | 13,035.24  | 17,623.39  | 7,769.36   | 955.11    | 324.70   | 39,707.80  |
| 51 | Pasco              | 3,348.27   | 6,102.38   | 3,779.65   | 757.86    | 179.61   | 14,167.77  |
| 52 | Pinellas           | 7,098.44   | 8,865.58   | 3,285.30   | 881.95    | 132.16   | 20,263.43  |
| 53 | Polk               | 4,696.01   | 7,654.71   | 4,554.66   | 335.86    | 191.26   | 17,432.50  |
| 54 | Putnam             | 743.68     | 960.52     | 614.41     | 17.62     | 6.14     | 2,342.37   |
| 55 | St. Johns          | 2,355.13   | 3,798.85   | 1,989.07   | 205.19    | 55.55    | 8,403.79   |
| 56 | St. Lucie          | 1,496.98   | 2,187.58   | 1,677.08   | 84.98     | 25.81    | 5,472.43   |
| 57 | Santa Rosa         | 1,374.07   | 1,868.31   | 737.57     | 278.60    | 40.97    | 4,299.52   |
| 58 | Sarasota           | 2,639.21   | 5,281.19   | 2,410.24   | 502.52    | 61.18    | 10,894.34  |
| 59 | Seminole           | 3,645.46   | 6,476.93   | 3,699.60   | 334.50    | 38.62    | 14,195.11  |
| 60 | Sumter             | 441.55     | 609.33     | 321.17     | 22.16     | 3.17     | 1,397.38   |
| 61 | Suwannee           | 277.80     | 431.88     | 272.24     | 2.00      | 0.58     | 984.50     |
| 62 | Taylor             | 199.15     | 163.32     | 104.03     | 6.76      | 0.63     | 473.89     |
| 63 | Union              | 125.69     | 208.00     | 121.48     | 10.86     | 1.08     | 467.11     |
| 64 | Volusia            | 3,447.18   | 5,711.57   | 3,752.76   | 758.96    | 68.48    | 13,738.95  |
| 65 | Wakulla            | 573.43     | 329.81     | 218.19     | 18.49     | 5.93     | 1,145.85   |
| 66 | Walton             | 376.07     | 458.73     | 221.07     | 2.65      | 0.46     | 1,058.98   |
| 67 | Washington         | 185.31     | 311.56     | 181.49     | 22.50     | 6.40     | 707.26     |
| 68 | Washington Special | 0.00       | 6.26       | 44.92      | 0.00      | 0.00     | 51.18      |
| 69 | FAMU Lab School    | 7.03       | 8.50       | 3.77       | 0.00      | 0.00     | 19.30      |
| 70 | FAU Lab School     | 19.00      | 30.38      | 6.76       | 0.00      | 0.00     | 56.14      |
|    | FAU St. Lucie      | 48.16      | 74.44      | 0.00       | 6.62      | 1.00     | 130.22     |
|    | FSU Lab - Broward  | 72.23      | 60.00      | 0.00       | 0.00      | 0.00     | 132.23     |
|    | FSU Lab - Leon     | 29.00      | 73.57      | 69.38      | 0.00      | 0.00     | 171.95     |
|    | UF Lab School      | 22.11      | 38.27      | 57.89      | 0.00      | 0.00     | 118.27     |
| 75 | Virtual School     | 86.36      | 201.01     | 71.06      | 0.00      | 0.00     | 358.43     |
|    | State              | 153,196.70 | 233,428.46 | 137,178.53 | 19,517.39 | 3,778.35 | 547,099.43 |

#### 2015-16 FEFP - Final Calculation Percent Unweighted FTE by ESE Program PK-12 Total

|    | District     | 111   | 112   | 113   | 254   | 255  |
|----|--------------|-------|-------|-------|-------|------|
| 1  | Alachua      | 31.4% | 50.2% | 17.3% | 0.9%  | 0.2% |
| 2  | Baker        | 39.8% | 38.3% | 20.4% | 1.3%  | 0.2% |
| 3  | Bay          | 32.8% | 37.7% | 17.3% | 10.9% | 1.4% |
| 4  | Bradford     | 34.9% | 38.0% | 24.9% | 2.0%  | 0.3% |
| 5  | Brevard      | 26.7% | 41.5% | 26.0% | 5.0%  | 0.7% |
| 6  | Broward      | 27.4% | 41.3% | 26.9% | 3.6%  | 0.8% |
| 7  | Calhoun      | 37.6% | 33.9% | 24.1% | 4.1%  | 0.3% |
|    | Charlotte    | 28.5% | 42.9% | 22.7% | 5.7%  | 0.3% |
| 9  | Citrus       | 27.8% | 45.4% | 22.2% | 4.5%  | 0.1% |
|    | Clay         | 32.7% | 44.2% | 19.0% | 3.7%  | 0.4% |
|    | Collier      | 21.1% | 44.6% | 29.0% | 3.9%  | 1.4% |
| 12 | Columbia     | 33.4% | 42.1% | 23.0% | 1.4%  | 0.2% |
| 13 | Miami-Dade   | 24.0% | 42.3% | 30.7% | 2.7%  | 0.4% |
| 14 | DeSoto       | 38.5% | 37.7% | 23.1% | 0.7%  | 0.1% |
| 15 | Dixie        | 37.9% | 37.1% | 21.5% | 3.0%  | 0.4% |
| 16 | Duval        | 32.5% | 41.0% | 22.3% | 3.2%  | 1.0% |
| 17 | Escambia     | 28.7% | 42.2% | 24.7% | 2.3%  | 2.0% |
| 18 | Flagler      | 25.3% | 46.1% | 26.2% | 2.2%  | 0.2% |
|    | Franklin     | 34.9% | 41.1% | 18.4% | 3.9%  | 1.6% |
| 20 | Gadsden      | 29.6% | 47.0% | 20.0% | 2.9%  | 0.5% |
| 21 | Gilchrist    | 31.2% | 31.7% | 28.9% | 7.5%  | 0.6% |
| 22 | Glades       | 43.4% | 44.0% | 9.4%  | 3.2%  | 0.0% |
| 23 | Gulf         | 30.2% | 31.9% | 29.4% | 6.6%  | 2.1% |
| 24 | Hamilton     | 39.4% | 32.9% | 18.8% | 6.1%  | 2.8% |
| 25 | Hardee       | 28.8% | 41.8% | 27.3% | 1.7%  | 0.4% |
| 26 | Hendry       | 30.9% | 41.8% | 25.8% | 1.2%  | 0.4% |
| 27 | Hernando     | 33.0% | 34.7% | 26.7% | 4.8%  | 0.8% |
| 28 | Highlands    | 33.1% | 39.0% | 25.8% | 1.4%  | 0.7% |
| 29 | Hillsborough | 32.5% | 45.2% | 18.7% | 3.0%  | 0.5% |
| 30 | Holmes       | 38.2% | 41.7% | 18.7% | 1.5%  | 0.0% |
| 31 | Indian River | 25.4% | 42.2% | 27.3% | 3.8%  | 1.3% |
| 32 | Jackson      | 40.9% | 33.6% | 17.5% | 7.5%  | 0.5% |
| 33 | Jefferson    | 50.2% | 26.0% | 23.3% | 0.3%  | 0.1% |
|    | Lafayette    | 34.8% | 45.2% | 18.3% | 1.7%  | 0.0% |
|    | Lake         | 27.1% | 39.5% | 26.2% | 6.6%  | 0.6% |
|    | Lee          | 26.1% | 42.2% | 29.6% | 1.8%  | 0.3% |
| 37 | Leon         | 36.9% | 35.7% | 22.2% | 4.5%  | 0.7% |
| 38 | Levy         | 27.4% | 42.5% | 28.4% | 1.6%  | 0.1% |
| 39 | Liberty      | 36.9% | 27.0% | 17.8% | 16.6% | 1.7% |
| 40 | Madison      | 39.3% | 32.2% | 27.7% | 0.8%  | 0.0% |
| 41 | Manatee      | 30.2% | 41.3% | 25.7% | 2.3%  | 0.4% |
| 42 | Marion       | 28.0% | 41.9% | 28.4% | 1.6%  | 0.2% |
| 43 | Martin       | 27.1% | 45.0% | 21.5% | 5.0%  | 1.3% |
| 44 | Monroe       | 32.4% | 40.8% | 23.7% | 2.9%  | 0.2% |
| 45 | Nassau       | 30.0% | 41.6% | 26.0% | 2.1%  | 0.3% |
|    | Okaloosa     | 29.2% | 43.1% | 23.1% | 3.5%  | 1.2% |
| 47 | Okeechobee   | 24.5% | 45.6% | 29.6% | 0.2%  | 0.2% |
| 48 | Orange       | 20.2% | 42.1% | 29.2% | 7.3%  | 1.1% |

#### 2015-16 FEFP - Final Calculation Percent Unweighted FTE by ESE Program PK-12 Total

|    | District           | 111   | 112   | 113   | 254  | 255  |
|----|--------------------|-------|-------|-------|------|------|
| 49 | Osceola            | 22.0% | 40.5% | 32.3% | 4.3% | 0.9% |
| 50 | Palm Beach         | 32.8% | 44.4% | 19.6% | 2.4% | 0.8% |
| 51 | Pasco              | 23.6% | 43.1% | 26.7% | 5.3% | 1.3% |
| 52 | Pinellas           | 35.0% | 43.8% | 16.2% | 4.4% | 0.7% |
| 53 | Polk               | 26.9% | 43.9% | 26.1% | 1.9% | 1.1% |
| 54 | Putnam             | 31.7% | 41.0% | 26.2% |      | 0.3% |
| 55 | St. Johns          | 28.0% | 45.2% | 23.7% | 2.4% | 0.7% |
| 56 | St. Lucie          | 27.4% | 40.0% | 30.6% | 1.6% | 0.5% |
| 57 | Santa Rosa         | 32.0% | 43.5% | 17.2% | 6.5% | 1.0% |
| 58 | Sarasota           | 24.2% | 48.5% | 22.1% | 4.6% | 0.6% |
| 59 | Seminole           | 25.7% | 45.6% | 26.1% | 2.4% | 0.3% |
| 60 | Sumter             | 31.6% | 43.6% | 23.0% | 1.6% | 0.2% |
| 61 | Suwannee           | 28.2% | 43.9% | 27.7% | 0.2% | 0.1% |
| 62 | Taylor             | 42.0% | 34.5% | 22.0% | 1.4% | 0.1% |
| 63 | Union              | 26.9% | 44.5% | 26.0% | 2.3% | 0.2% |
| 64 | Volusia            | 25.1% | 41.6% | 27.3% | 5.5% | 0.5% |
| 65 | Wakulla            | 50.0% | 28.8% | 19.0% |      | 0.5% |
|    | Walton             | 35.5% | 43.3% | 20.9% | 0.3% | 0.0% |
|    | Washington         | 26.2% | 44.1% | 25.7% | 3.2% | 0.9% |
| 68 | Washington Special | 0.0%  | 12.2% | 87.8% | 0.0% | 0.0% |
| 69 | FAMU Lab School    | 36.4% | 44.0% | 19.5% |      | 0.0% |
| 70 | FAU Lab School     | 33.8% | 54.1% | 12.0% | 0.0% | 0.0% |
| 71 | FAU St. Lucie      | 37.0% | 57.2% | 0.0%  | 5.1% | 0.8% |
| 72 | FSU Lab - Broward  | 54.6% | 45.4% | 0.0%  |      | 0.0% |
| 73 | FSU Lab - Leon     | 16.9% | 42.8% | 40.3% | 0.0% | 0.0% |
| 74 | UF Lab School      | 18.7% | 32.4% | 48.9% | 0.0% | 0.0% |
| 75 | Virtual School     | 24.1% | 56.1% | 19.8% | 0.0% | 0.0% |
|    | State              | 28.0% | 42.7% | 25.1% | 3.6% | 0.7% |

#### 2015-16 FEFP - Final Calculation Unweighted FTE by ESE Program DJJ Schools

|    | District     | 111  | 112   | 113   | 254   | 255  | Total  |
|----|--------------|------|-------|-------|-------|------|--------|
|    | Alachua      | 0.00 | 6.29  | 11.97 | 0.22  | 0.00 | 18.48  |
|    | Baker        | 0.00 | 0.00  | 0.00  | 0.00  | 0.00 | 0.00   |
|    | Bay          | 0.00 | 9.63  | 13.78 | 0.00  | 0.00 | 23.41  |
|    | Bradford     | 0.00 | 0.00  | 0.00  | 0.00  | 0.00 | 0.00   |
|    | Brevard      | 0.00 | 18.57 | 15.81 | 0.00  | 0.00 | 34.38  |
| 6  | Broward      | 0.00 | 14.44 | 54.71 | 0.50  | 0.00 | 69.65  |
| 7  | Calhoun      | 0.00 | 0.00  | 0.00  | 0.00  | 0.00 | 0.00   |
|    | Charlotte    | 0.00 | 0.00  | 0.00  | 0.00  | 0.00 | 0.00   |
|    | Citrus       | 0.00 | 0.98  | 33.32 | 0.00  | 0.00 | 34.30  |
|    | Clay         | 0.00 | 6.72  | 2.58  | 0.00  | 0.00 | 9.30   |
|    | Collier      | 0.00 | 9.37  | 17.28 | 1.64  | 0.00 | 28.29  |
| 12 | Columbia     | 0.00 | 0.00  | 0.00  | 0.00  | 0.00 | 0.00   |
| 13 | Miami-Dade   | 0.00 | 26.11 | 84.29 | 1.13  | 0.00 | 111.53 |
| 14 | DeSoto       | 0.00 | 0.94  | 4.20  | 0.00  | 0.00 | 5.14   |
| 15 | Dixie        | 0.00 | 0.00  | 0.00  | 0.00  | 0.00 | 0.00   |
|    | Duval        | 0.00 | 18.09 | 43.04 | 1.28  | 2.05 | 64.46  |
|    | Escambia     | 0.00 | 8.83  | 11.44 | 0.00  | 0.30 | 20.57  |
|    | Flagler      | 0.00 | 0.00  | 0.00  | 0.00  | 0.00 | 0.00   |
|    | Franklin     | 0.00 | 0.00  | 0.00  | 0.00  | 0.00 | 0.00   |
|    | Gadsden      | 0.00 | 0.00  | 0.00  | 0.00  | 0.00 | 0.00   |
|    | Gilchrist    | 0.00 | 0.00  | 0.00  | 0.00  | 0.00 | 0.00   |
|    | Glades       | 0.00 | 0.00  | 0.00  | 0.00  | 0.00 | 0.00   |
|    | Gulf         | 0.00 | 0.00  | 0.00  | 0.00  | 0.00 | 0.00   |
|    | Hamilton     | 0.00 | 0.00  | 0.00  | 0.00  | 0.00 | 0.00   |
|    | Hardee       | 0.00 | 0.00  | 0.00  | 0.00  | 0.00 | 0.00   |
| 26 | Hendry       | 0.00 | 0.00  | 0.00  | 0.00  | 0.00 | 0.00   |
|    | Hernando     | 0.00 | 0.00  | 0.00  | 0.00  | 0.00 | 0.00   |
|    | Highlands    | 0.00 | 0.00  | 0.00  | 0.00  | 0.00 | 0.00   |
|    | Hillsborough | 0.00 | 42.35 | 76.59 | 0.53  | 0.00 | 119.47 |
|    | Holmes       | 0.00 | 0.00  | 0.00  | 0.00  | 0.00 | 0.00   |
|    | Indian River | 0.00 | 0.00  | 0.00  | 0.00  | 0.00 | 0.00   |
|    | Jackson      | 0.00 | 0.33  | 2.91  | 0.00  | 0.00 | 3.24   |
|    | Jefferson    | 0.00 | 0.00  | 0.00  | 0.00  | 0.00 | 0.00   |
|    | Lafayette    | 0.00 | 0.00  | 0.00  | 0.00  | 0.00 | 0.00   |
|    | Lake         | 0.00 | 0.00  | 0.00  | 0.00  |      | 0.00   |
|    | Lee          | 0.00 | 13.39 | 29.28 | 1.33  |      | 44.00  |
|    | Leon         | 0.00 | 8.66  | 8.35  | 0.00  | 0.00 | 17.01  |
|    | Levy         | 0.00 | 0.00  | 0.00  | 0.00  |      | 0.00   |
|    | Liberty      | 0.00 | 5.87  | 13.46 | 30.97 | 0.00 | 50.30  |
|    | Madison      | 0.00 | 11.27 | 17.55 | 3.32  | 0.00 | 32.14  |
|    | Manatee      | 0.00 | 9.33  | 30.35 | 0.00  |      | 39.68  |
|    | Marion       | 0.00 | 8.86  | 30.74 | 0.50  | 0.00 | 40.10  |
|    | Martin       | 0.00 | 2.32  | 5.51  | 0.00  | 0.00 | 7.83   |
|    | Monroe       | 0.00 | 0.00  | 0.17  | 0.00  | 0.00 | 0.17   |
|    | Nassau       | 0.00 | 0.00  | 0.00  | 0.00  | 0.00 | 0.00   |
|    | Okaloosa     | 0.00 | 22.60 | 46.58 | 0.00  | 0.00 | 69.18  |
|    | Okeechobee   | 0.00 | 8.31  | 48.00 | 0.00  | 0.00 | 56.31  |
| 48 | Orange       | 0.00 | 25.61 | 58.25 | 0.50  | 0.00 | 84.36  |

#### 2015-16 FEFP - Final Calculation Unweighted FTE by ESE Program DJJ Schools

|    | District           | 111  | 112    | 113    | 254   | 255  | Total    |
|----|--------------------|------|--------|--------|-------|------|----------|
| 49 | Osceola            | 0.00 | 0.33   | 4.83   | 0.00  | 0.00 | 5.16     |
| 50 | Palm Beach         | 0.00 | 13.41  | 46.67  | 0.00  | 0.00 | 60.08    |
| 51 | Pasco              | 0.00 | 15.01  | 18.14  | 2.16  | 0.23 | 35.54    |
| 52 | Pinellas           | 0.00 | 29.45  | 36.68  | 0.00  | 0.00 | 66.13    |
| 53 | Polk               | 0.00 | 26.83  | 44.66  | 0.41  | 0.00 | 71.90    |
| 54 | Putnam             | 0.00 | 0.00   | 0.00   | 0.00  | 0.00 | 0.00     |
| 55 | St. Johns          | 0.00 | 29.30  | 46.58  | 0.00  | 0.00 | 75.88    |
| 56 | St. Lucie          | 0.00 | 5.38   | 9.01   | 0.00  | 0.45 | 14.84    |
| 57 | Santa Rosa         | 0.00 | 0.00   | 0.00   | 0.00  | 0.00 | 0.00     |
| 58 | Sarasota           | 0.00 | 0.00   | 0.00   | 0.00  | 0.00 | 0.00     |
| 59 | Seminole           | 0.00 | 0.00   | 0.00   | 0.00  |      | 0.00     |
| 60 | Sumter             | 0.00 | 0.00   | 0.00   | 0.00  | 0.00 | 0.00     |
| 61 | Suwannee           | 0.00 | 0.00   | 0.00   | 0.00  |      | 0.00     |
| 62 | Taylor             | 0.00 | 0.00   | 0.00   | 0.00  | 0.00 | 0.00     |
| 63 | Union              | 0.00 | 2.01   | 7.77   | 0.00  | 0.00 | 9.78     |
|    | Volusia            | 0.00 | 21.88  | 38.75  | 2.26  | 0.00 | 62.89    |
| 65 | Wakulla            | 0.00 | 0.00   | 0.00   | 0.00  | 0.00 | 0.00     |
|    | Walton             | 0.00 | 1.78   | 6.00   | 0.00  | 0.00 | 7.78     |
| 67 | Washington         | 0.00 | 0.00   | 0.00   | 0.00  | 0.00 | 0.00     |
| 68 | Washington Special | 0.00 | 6.26   | 44.92  | 0.00  | 0.00 | 51.18    |
|    | FAMU Lab School    | 0.00 | 0.00   | 0.00   | 0.00  | 0.00 | 0.00     |
| 70 | FAU Lab School     | 0.00 | 0.00   | 0.00   | 0.00  | 0.00 | 0.00     |
| 71 | FAU St. Lucie      | 0.00 | 0.00   | 0.00   | 0.00  | 0.00 | 0.00     |
|    | FSU Lab - Broward  | 0.00 | 0.00   | 0.00   | 0.00  |      | 0.00     |
|    | FSU Lab - Leon     | 0.00 | 0.00   | 0.00   | 0.00  | 0.00 | 0.00     |
|    | UF Lab School      | 0.00 | 0.00   | 0.00   | 0.00  |      | 0.00     |
| 75 | Virtual School     | 0.00 | 0.00   | 0.00   | 0.00  | 0.00 | 0.00     |
|    | State              | 0.00 | 430.51 | 964.17 | 46.75 | 3.03 | 1,444.46 |

#### 2015-16 FEFP - Final Calculation Percent Unweighted FTE by ESE Program DJJ Schools

|   | District     | 111  | 112   | 113    | 254   | 255  |
|---|--------------|------|-------|--------|-------|------|
| 1 | Alachua      | 0.0% | 34.0% | 64.8%  | 1.2%  | 0.0% |
| 2 | Baker        | 0.0% | 0.0%  | 0.0%   | 0.0%  | 0.0% |
| 3 | Bay          | 0.0% | 41.1% | 58.9%  | 0.0%  | 0.0% |
|   | Bradford     | 0.0% | 0.0%  | 0.0%   | 0.0%  | 0.0% |
| 5 | Brevard      | 0.0% | 54.0% | 46.0%  | 0.0%  | 0.0% |
| 6 | Broward      | 0.0% | 20.7% | 78.5%  | 0.7%  | 0.0% |
|   | Calhoun      | 0.0% | 0.0%  | 0.0%   | 0.0%  | 0.0% |
|   | Charlotte    | 0.0% | 0.0%  | 0.0%   | 0.0%  | 0.0% |
| 9 | Citrus       | 0.0% | 2.9%  | 97.1%  | 0.0%  | 0.0% |
|   | Clay         | 0.0% | 0.0%  | 0.0%   | 0.0%  | 0.0% |
|   | Collier      | 0.0% | 33.1% | 61.1%  | 5.8%  | 0.0% |
|   | Columbia     | 0.0% | 0.0%  | 0.0%   | 0.0%  | 0.0% |
|   | Miami-Dade   | 0.0% | 23.4% | 75.6%  | 1.0%  | 0.0% |
|   | DeSoto       | 0.0% | 18.3% | 81.7%  | 0.0%  | 0.0% |
|   | Dixie        | 0.0% | 0.0%  | 0.0%   | 0.0%  | 0.0% |
|   | Duval        | 0.0% | 28.1% | 66.8%  | 2.0%  | 3.2% |
|   | Escambia     | 0.0% | 42.9% | 55.6%  | 0.0%  | 1.5% |
|   | Flagler      | 0.0% | 0.0%  | 0.0%   | 0.0%  | 0.0% |
|   | Franklin     | 0.0% | 0.0%  | 0.0%   | 0.0%  | 0.0% |
|   | Gadsden      | 0.0% | 0.0%  | 0.0%   | 0.0%  | 0.0% |
|   | Gilchrist    | 0.0% | 0.0%  | 0.0%   | 0.0%  | 0.0% |
|   | Glades       | 0.0% | 0.0%  | 0.0%   | 0.0%  | 0.0% |
|   | Gulf         | 0.0% | 0.0%  | 0.0%   | 0.0%  | 0.0% |
|   | Hamilton     | 0.0% | 0.0%  | 0.0%   | 0.0%  | 0.0% |
|   | Hardee       | 0.0% | 0.0%  | 0.0%   | 0.0%  | 0.0% |
|   | Hendry       | 0.0% | 0.0%  | 0.0%   | 0.0%  | 0.0% |
|   | Hernando     | 0.0% | 0.0%  | 0.0%   | 0.0%  | 0.0% |
|   | Highlands    | 0.0% | 0.0%  | 0.0%   | 0.0%  | 0.0% |
|   | Hillsborough | 0.0% | 35.4% | 64.1%  | 0.4%  | 0.0% |
|   | Holmes       | 0.0% | 0.0%  | 0.0%   | 0.0%  | 0.0% |
|   | Indian River | 0.0% | 0.0%  | 0.0%   | 0.0%  | 0.0% |
|   | Jackson      | 0.0% | 10.2% | 89.8%  | 0.0%  | 0.0% |
|   | Jefferson    | 0.0% | 0.0%  | 0.0%   | 0.0%  | 0.0% |
|   | Lafayette    | 0.0% | 0.0%  | 0.0%   | 0.0%  | 0.0% |
|   | Lake         | 0.0% | 0.0%  |        |       | 0.0% |
|   | Lee          | 0.0% | 30.4% | 66.5%  | 3.0%  | 0.0% |
|   |              | 0.0% | 50.9% | 49.1%  | 0.0%  | 0.0% |
|   | Levy         | 0.0% | 0.0%  | 0.0%   | 0.0%  | 0.0% |
|   | Liberty      | 0.0% | 11.7% | 26.8%  | 61.6% | 0.0% |
|   | Madison      | 0.0% | 35.1% | 54.6%  | 10.3% | 0.0% |
|   | Manatee      | 0.0% | 23.5% | 76.5%  | 0.0%  | 0.0% |
|   | Marion       | 0.0% | 22.1% | 76.7%  | 1.2%  | 0.0% |
|   | Martin       | 0.0% | 29.6% | 70.4%  | 0.0%  | 0.0% |
|   | Monroe       | 0.0% | 0.0%  | 100.0% | 0.0%  | 0.0% |
|   | Nassau       | 0.0% | 0.0%  | 0.0%   | 0.0%  | 0.0% |
|   | Okaloosa     | 0.0% | 32.7% | 67.3%  | 0.0%  | 0.0% |
|   | Okeechobee   | 0.0% | 14.8% | 85.2%  | 0.0%  | 0.0% |
|   | Orange       | 0.0% | 30.4% | 69.0%  | 0.6%  | 0.0% |

#### 2015-16 FEFP - Final Calculation Percent Unweighted FTE by ESE Program DJJ Schools

| District              | 111  | 112   | 113   | 254  | 255  |
|-----------------------|------|-------|-------|------|------|
| 49 Osceola            | 0.0% | 6.4%  | 93.6% | 0.0% | 0.0% |
| 50 Palm Beach         | 0.0% | 22.3% | 77.7% | 0.0% | 0.0% |
| 51 Pasco              | 0.0% | 42.2% | 51.0% | 6.1% | 0.6% |
| 52 Pinellas           | 0.0% | 44.5% | 55.5% | 0.0% | 0.0% |
| 53 Polk               | 0.0% | 37.3% | 62.1% | 0.6% | 0.0% |
| 54 Putnam             | 0.0% | 0.0%  | 0.0%  | 0.0% | 0.0% |
| 55 St. Johns          | 0.0% | 38.6% | 61.4% | 0.0% | 0.0% |
| 56 St. Lucie          | 0.0% | 36.3% | 60.7% | 0.0% | 3.0% |
| 57 Santa Rosa         | 0.0% | 0.0%  | 0.0%  | 0.0% | 0.0% |
| 58 Sarasota           | 0.0% | 0.0%  | 0.0%  | 0.0% | 0.0% |
| 59 Seminole           | 0.0% | 0.0%  | 0.0%  | 0.0% | 0.0% |
| 60 Sumter             | 0.0% | 0.0%  | 0.0%  | 0.0% | 0.0% |
| 61 Suwannee           | 0.0% | 0.0%  | 0.0%  | 0.0% | 0.0% |
| 62 Taylor             | 0.0% | 0.0%  | 0.0%  | 0.0% | 0.0% |
| 63 Union              | 0.0% | 20.6% | 79.4% | 0.0% | 0.0% |
| 64 Volusia            | 0.0% | 34.8% | 61.6% | 3.6% | 0.0% |
| 65 Wakulla            | 0.0% | 0.0%  | 0.0%  | 0.0% | 0.0% |
| 66 Walton             | 0.0% | 22.9% | 77.1% | 0.0% | 0.0% |
| 67 Washington         | 0.0% | 0.0%  | 0.0%  | 0.0% | 0.0% |
| 68 Washington Special | 0.0% | 12.2% | 87.8% | 0.0% | 0.0% |
| 69 FAMU Lab School    | 0.0% | 0.0%  | 0.0%  | 0.0% | 0.0% |
| 70 FAU Lab School     | 0.0% | 0.0%  | 0.0%  | 0.0% | 0.0% |
| 71 FAU St. Lucie      | 0.0% | 0.0%  | 0.0%  | 0.0% | 0.0% |
| 72 FSU Lab - Broward  | 0.0% | 0.0%  | 0.0%  | 0.0% | 0.0% |
| 73 FSU Lab - Leon     | 0.0% | 0.0%  | 0.0%  | 0.0% | 0.0% |
| 74 UF Lab School      | 0.0% | 0.0%  | 0.0%  | 0.0% | 0.0% |
| 75 Virtual School     | 0.0% | 0.0%  | 0.0%  | 0.0% | 0.0% |
| State                 | 0.0% | 29.8% | 66.7% | 3.2% | 0.2% |

#### 2015-16 FEFP - Final Calculation Unweighted FTE by ESE Program Charter Schools

|    |                        | 111              | 112              | 113            | 254           | 255          | Total              |
|----|------------------------|------------------|------------------|----------------|---------------|--------------|--------------------|
|    | Alachua                | 62.96            | 125.97           | 99.83          | 0.00          | 0.00         | 288.76             |
|    | Baker                  | 0.00             | 0.00             | 0.00           | 0.00          | 0.00         | 0.00               |
|    | Bay                    | 133.16           | 281.17           | 79.96          | 16.51         | 1.41         | 512.21             |
|    | Bradford               | 0.00             | 0.00             | 0.00           | 0.00          | 0.00         | 0.00               |
|    | Brevard                | 329.24           | 498.35           | 15.30          | 1.99          | 0.22         | 845.10             |
|    | Broward                | 1,030.17         | 2,299.68         | 1,035.78       | 4.78          | 2.44         | 4,372.85           |
|    | Calhoun                | 0.00             | 0.00             | 0.00           | 0.00          | 0.00         | 0.00               |
|    | Charlotte              | 0.00             | 4.62             | 7.99           | 0.50          | 0.00         | 13.11              |
|    | Citrus                 | 0.00             | 0.00             | 16.40          | 0.00          | 0.00         | 16.40              |
|    | Clay                   | 68.18            | 73.37            | 0.00           | 0.00          | 0.00         | 141.55             |
|    | Collier                | 52.43            | 198.30           | 40.23          | 0.00          | 0.20         | 291.16             |
|    | Columbia               | 6.00             | 5.50             | 1.00           | 0.00          | 0.00         | 12.50              |
|    | Miami-Dade             | 1,141.71         | 2,851.25         | 2,102.25       | 195.26        | 8.17         | 6,298.64           |
|    | DeSoto                 | 0.00             | 0.00             | 0.00           | 0.00          | 0.00         | 0.00               |
|    | Dixie                  | 21.41            | 0.00             | 0.00           | 0.00          | 0.00         | 21.41              |
|    | Duval                  | 415.24           | 650.78           | 259.71         | 0.50          | 0.00         | 1,326.23           |
|    | Escambia               | 43.96            | 55.06            | 16.55          | 10.51         | 0.00         | 126.08             |
|    | Flagler                | 34.33            | 54.85            | 0.00           | 0.00          | 0.00         | 89.18              |
|    | Franklin               | 23.00            | 28.95            | 0.00           | 3.50          | 1.00         | 56.45              |
|    | Gadsden                | 17.53            | 22.01            | 8.11           | 0.00          | 1.52         | 49.17              |
|    | Gilchrist              | 0.00             | 0.00             | 0.00           | 0.00          | 0.00         | 0.00               |
|    | Glades                 | 30.93            | 48.03            | 0.00           | 3.00          | 0.00         | 81.96              |
|    | Gulf                   | 0.00             | 0.00             | 0.00           | 0.00          | 0.00         | 0.00               |
|    | Hamilton               | 0.00             | 0.00             | 0.00           | 0.00          | 0.00         | 0.00               |
|    | Hardee                 | 0.00             | 0.00             | 0.00           | 0.00          | 0.00         | 0.00               |
|    | Hendry                 | 0.00             | 0.00             | 0.00           | 0.00          | 0.00         | 0.00               |
|    | Hernando               | 0.00             | 20.51            | 0.00           | 0.00          | 0.00         | 20.51              |
|    | Highlands              | 0.00             | 0.00             | 0.00           | 0.00          | 0.00         | 0.00               |
|    | Hillsborough           | 697.16           | 1,722.57         | 534.38         | 88.24         | 21.00        | 3,063.35           |
|    | Holmes                 | 0.00             | 0.00             | 0.00           | 0.00          | 0.00         | 0.00               |
|    | Indian River           | 57.07            | 123.80           | 80.70          | 0.50          | 0.00         | 262.07             |
|    | Jackson                | 0.00             | 0.00             | 0.00           | 0.00          | 0.00         | 0.00               |
|    | Jefferson<br>Lefevette | 0.00             | 0.00             | 0.00           | 0.00          | 0.00         | 0.00               |
|    | Lafayette<br>Lake      | 0.00<br>314.76   | 0.00<br>246.47   | 0.00           | 0.00<br>23.09 | 0.00<br>0.25 | 0.00               |
|    |                        |                  |                  | 33.75          |               |              | 618.32             |
|    | Lee<br>Leon            | 336.38<br>102.77 | 684.65<br>140.74 | 489.68<br>0.00 | 2.53<br>0.00  | 0.50<br>0.00 | 1,513.74<br>243.51 |
|    | Levy                   | 102.77           | 44.04            | 0.00           | 1.00          | 0.00         | 62.00              |
|    | Liberty                | 0.00             | 0.00             | 0.00           | 0.00          | 0.00         | 0.00               |
|    | Madison                | 0.00             | 0.00             | 24.48          | 0.00          | 0.00         | 24.48              |
|    | Manatee                | 278.44           | 510.54           | 128.95         | 5.35          | 0.00         | 923.28             |
|    | Marion                 | 34.14            | 34.06            | 16.88          | 0.00          | 0.00         | 85.08              |
|    | Martin                 | 0.00             | 0.00             | 17.27          | 6.49          | 25.47        | 49.23              |
|    | Monroe                 | 59.50            | 74.26            | 22.88          | 0.00          | 1.08         | 157.72             |
|    | Nassau                 | 0.00             | 0.00             | 0.00           | 0.00          | 0.00         | 0.00               |
|    | Okaloosa               | 38.46            | 92.97            | 62.03          | 1.00          | 0.00         | 194.64             |
|    | Okeechobee             | 0.00             | 0.00             | 0.00           | 0.00          | 0.10         | 0.00               |
|    | Orange                 | 802.41           | 914.79           | 610.19         | 259.67        | 55.78        |                    |
| 40 | Orange                 | 002.41           | 314.79           | 010.19         | 209.07        | 33.76        | 2,042.04           |

#### 2015-16 FEFP - Final Calculation Unweighted FTE by ESE Program Charter Schools

|    |                    | 111      | 112       | 113      | 254      | 255    | Total     |
|----|--------------------|----------|-----------|----------|----------|--------|-----------|
| 49 | Osceola            | 249.48   | 488.40    | 141.75   | 20.54    | 0.94   | 901.11    |
| 50 | Palm Beach         | 934.19   | 1,220.21  | 1,045.76 | 305.97   | 166.59 | 3,672.72  |
| 51 | Pasco              | 161.22   | 361.12    | 71.54    | 14.52    | 0.04   | 608.44    |
| 52 | Pinellas           | 338.44   | 479.77    | 145.95   | 0.00     | 0.00   | 964.16    |
| 53 | Polk               | 537.89   | 867.45    | 420.93   | 94.00    | 23.50  | 1,943.77  |
| 54 | Putnam             | 9.50     | 37.52     | 20.72    | 0.00     | 0.00   | 67.74     |
| 55 | St. Johns          | 15.50    | 25.49     | 11.67    | 40.42    | 8.50   | 101.58    |
| 56 | St. Lucie          | 76.43    | 99.88     | 0.99     | 0.00     | 0.31   | 177.61    |
| 57 | Santa Rosa         | 9.96     | 11.94     | 10.50    | 16.29    | 0.00   | 48.69     |
| 58 | Sarasota           | 151.54   | 653.76    | 138.72   | 0.00     | 2.10   | 946.12    |
| 59 | Seminole           | 231.72   | 157.00    | 0.00     | 11.81    | 1.00   | 401.53    |
| 60 | Sumter             | 112.00   | 202.45    | 80.27    | 0.00     | 0.00   | 394.72    |
| 61 | Suwannee           | 0.00     | 0.00      | 0.00     | 0.00     | 0.00   | 0.00      |
| 62 | Taylor             | 0.00     | 0.00      | 0.00     | 0.00     | 0.00   | 0.00      |
| 63 | Union              | 0.00     | 0.00      | 0.00     | 0.00     | 0.00   | 0.00      |
|    | Volusia            | 111.57   | 132.77    | 95.95    | 2.97     | 0.00   | 343.26    |
|    | Wakulla            | 11.56    | 6.50      | 0.00     | 0.00     | 0.00   | 18.06     |
|    | Walton             | 0.00     | 35.57     | 37.26    | 1.00     | 0.03   | 73.86     |
| 67 | Washington         | 0.00     | 0.00      | 0.00     | 0.00     | 0.00   | 0.00      |
| 68 | Washington Special | 0.00     | 0.00      | 0.00     | 0.00     | 0.00   | 0.00      |
| 69 | FAMU Lab School    | 0.00     | 0.00      | 0.00     | 0.00     | 0.00   | 0.00      |
| 70 | FAU Lab School     | 0.00     | 0.00      | 0.00     | 0.00     | 0.00   | 0.00      |
| 71 | FAU St. Lucie      | 48.16    | 74.44     | 0.00     | 6.62     | 1.00   | 130.22    |
| 72 | FSU Lab - Broward  | 72.23    | 60.00     | 0.00     | 0.00     | 0.00   | 132.23    |
| 73 | FSU Lab - Leon     | 29.00    | 73.57     | 69.38    | 0.00     | 0.00   | 171.95    |
| 74 | UF Lab School      | 0.00     | 0.00      | 0.00     | 0.00     | 0.00   | 0.00      |
| 75 | Virtual School     | 0.00     | 0.00      | 0.00     | 0.00     | 0.00   | 0.00      |
|    | State              | 9,248.69 | 16,795.13 | 7,995.69 | 1,138.56 | 323.23 | 35,501.30 |

#### 2015-16 FEFP - Final Calculation Percent Unweighted FTE by ESE Program Charter Schools

|    |              | 111   | 112    | 113   | 254   | 255   |
|----|--------------|-------|--------|-------|-------|-------|
|    | Alachua      | 21.8% | 43.6%  | 34.6% | 0.0%  | 0.0%  |
|    | Baker        | 0.0%  | 0.0%   | 0.0%  | 0.0%  | 0.0%  |
|    | Bay          | 26.0% | 54.9%  | 15.6% | 3.2%  | 0.3%  |
|    | Bradford     | 0.0%  | 0.0%   | 0.0%  | 0.0%  | 0.0%  |
|    | Brevard      | 39.0% | 59.0%  | 1.8%  | 0.2%  | 0.0%  |
|    | Broward      | 23.6% | 52.6%  | 23.7% | 0.1%  | 0.1%  |
|    | Calhoun      | 0.0%  | 0.0%   | 0.0%  | 0.0%  | 0.0%  |
|    | Charlotte    | 0.0%  | 35.2%  | 60.9% | 3.8%  | 0.0%  |
|    | Citrus       | 0.0%  | 0.0%   | 0.0%  | 0.0%  | 0.0%  |
|    | Clay         | 0.0%  | 0.0%   | 0.0%  | 0.0%  | 0.0%  |
|    | Collier      | 18.0% | 68.1%  | 13.8% | 0.0%  | 0.1%  |
|    | Columbia     | 0.0%  | 0.0%   | 0.0%  | 0.0%  | 0.0%  |
|    | Miami-Dade   | 18.1% | 45.3%  | 33.4% | 3.1%  | 0.1%  |
|    | DeSoto       | 0.0%  | 0.0%   | 0.0%  | 0.0%  | 0.0%  |
|    | Dixie        | 0.0%  | 0.0%   | 0.0%  | 0.0%  | 0.0%  |
|    | Duval        | 31.3% | 49.1%  | 19.6% | 0.0%  | 0.0%  |
|    | Escambia     | 34.9% | 43.7%  | 13.1% | 8.3%  | 0.0%  |
|    | Flagler      | 38.5% | 61.5%  | 0.0%  | 0.0%  | 0.0%  |
|    | Franklin     | 40.7% | 51.3%  | 0.0%  | 6.2%  | 1.8%  |
|    | Gadsden      | 35.7% | 44.8%  | 16.5% | 0.0%  | 3.1%  |
|    | Gilchrist    | 0.0%  | 0.0%   | 0.0%  | 0.0%  | 0.0%  |
|    | Glades       | 37.7% | 58.6%  | 0.0%  | 3.7%  | 0.0%  |
|    | Gulf         | 0.0%  | 0.0%   | 0.0%  | 0.0%  | 0.0%  |
|    | Hamilton     | 0.0%  | 0.0%   | 0.0%  | 0.0%  | 0.0%  |
|    | Hardee       | 0.0%  | 0.0%   | 0.0%  | 0.0%  | 0.0%  |
|    | Hendry       | 0.0%  | 0.0%   | 0.0%  | 0.0%  | 0.0%  |
|    | Hernando     | 0.0%  | 100.0% | 0.0%  | 0.0%  | 0.0%  |
|    | Highlands    | 0.0%  | 0.0%   | 0.0%  | 0.0%  | 0.0%  |
|    | Hillsborough | 22.8% | 56.2%  | 17.4% | 2.9%  | 0.7%  |
|    | Holmes       | 0.0%  | 0.0%   | 0.0%  | 0.0%  | 0.0%  |
|    | Indian River | 21.8% | 47.2%  | 30.8% | 0.2%  | 0.0%  |
|    | Jackson      | 0.0%  | 0.0%   | 0.0%  | 0.0%  | 0.0%  |
|    | Jefferson    | 0.0%  | 0.0%   | 0.0%  | 0.0%  | 0.0%  |
|    | Lafayette    | 0.0%  | 0.0%   | 0.0%  | 0.0%  | 0.0%  |
|    | Lake         | 50.9% | 39.9%  | 5.5%  | 3.7%  | 0.0%  |
|    | Lee          | 22.2% | 45.2%  | 32.3% | 0.2%  | 0.0%  |
|    | Leon         | 42.2% | 57.8%  | 0.0%  | 0.0%  | 0.0%  |
|    | Levy         | 27.4% | 71.0%  | 0.0%  | 1.6%  | 0.0%  |
|    | Liberty      | 0.0%  | 0.0%   | 0.0%  | 0.0%  | 0.0%  |
|    | Madison      | 0.0%  | 0.0%   | 0.0%  | 0.0%  | 0.0%  |
|    | Manatee      | 30.2% | 55.3%  | 14.0% | 0.6%  | 0.0%  |
|    | Marion       | 40.1% | 40.0%  | 19.8% | 0.0%  | 0.0%  |
|    | Martin       | 0.0%  | 0.0%   | 35.1% | 13.2% | 51.7% |
|    | Monroe       | 37.7% | 47.1%  | 14.5% | 0.0%  | 0.7%  |
|    | Nassau       | 0.0%  | 0.0%   | 0.0%  | 0.0%  | 0.0%  |
|    | Okaloosa     | 19.8% | 47.8%  | 31.9% | 0.5%  | 0.1%  |
|    | Okeechobee   | 0.0%  | 0.0%   | 0.0%  | 0.0%  | 0.0%  |
| 48 | Orange       | 30.4% | 34.6%  | 23.1% | 9.8%  | 2.1%  |

# 2015-16 FEFP - Final Calculation Percent Unweighted FTE by ESE Program Charter Schools

|                       | 111   | 112   | 113   | 254   | 255  |
|-----------------------|-------|-------|-------|-------|------|
| 49 Osceola            | 27.7% | 54.2% | 15.7% | 2.3%  | 0.1% |
| 50 Palm Beach         | 25.4% | 33.2% | 28.5% | 8.3%  | 4.5% |
| 51 Pasco              | 26.5% | 59.4% | 11.8% | 2.4%  | 0.0% |
| 52 Pinellas           | 35.1% | 49.8% | 15.1% | 0.0%  | 0.0% |
| 53 Polk               | 27.7% | 44.6% | 21.7% | 4.8%  | 1.2% |
| 54 Putnam             | 14.0% | 55.4% | 30.6% | 0.0%  | 0.0% |
| 55 St. Johns          | 15.3% | 25.1% | 11.5% | 39.8% | 8.4% |
| 56 St. Lucie          | 43.0% | 56.2% | 0.6%  | 0.0%  | 0.2% |
| 57 Santa Rosa         | 20.5% | 24.5% | 21.6% | 33.5% | 0.0% |
| 58 Sarasota           | 16.0% | 69.1% | 14.7% | 0.0%  | 0.2% |
| 59 Seminole           | 57.7% | 39.1% | 0.0%  | 2.9%  | 0.2% |
| 60 Sumter             | 28.4% | 51.3% | 20.3% | 0.0%  | 0.0% |
| 61 Suwannee           | 0.0%  | 0.0%  | 0.0%  | 0.0%  | 0.0% |
| 62 Taylor             | 0.0%  | 0.0%  | 0.0%  | 0.0%  | 0.0% |
| 63 Union              | 0.0%  | 0.0%  | 0.0%  | 0.0%  | 0.0% |
| 64 Volusia            | 32.5% | 38.7% | 28.0% | 0.9%  | 0.0% |
| 65 Wakulla            | 64.0% | 36.0% | 0.0%  | 0.0%  | 0.0% |
| 66 Walton             | 0.0%  | 48.2% | 50.4% | 1.4%  | 0.0% |
| 67 Washington         | 0.0%  | 0.0%  | 0.0%  | 0.0%  | 0.0% |
| 68 Washington Special | 0.0%  | 0.0%  | 0.0%  | 0.0%  | 0.0% |
| 69 FAMU Lab School    | 0.0%  | 0.0%  | 0.0%  | 0.0%  | 0.0% |
| 70 FAU Lab School     | 0.0%  | 0.0%  | 0.0%  | 0.0%  | 0.0% |
| 71 FAU St. Lucie      | 37.0% | 57.2% | 0.0%  | 5.1%  | 0.8% |
| 72 FSU Lab - Broward  | 54.6% | 45.4% | 0.0%  | 0.0%  | 0.0% |
| 73 FSU Lab - Leon     | 16.9% | 42.8% | 40.3% | 0.0%  | 0.0% |
| 74 UF Lab School      | 0.0%  | 0.0%  | 0.0%  | 0.0%  | 0.0% |
| 75 Virtual School     | 0.0%  | 0.0%  | 0.0%  | 0.0%  | 0.0% |
| State                 | 26.1% | 47.3% | 22.5% | 3.2%  | 0.9% |

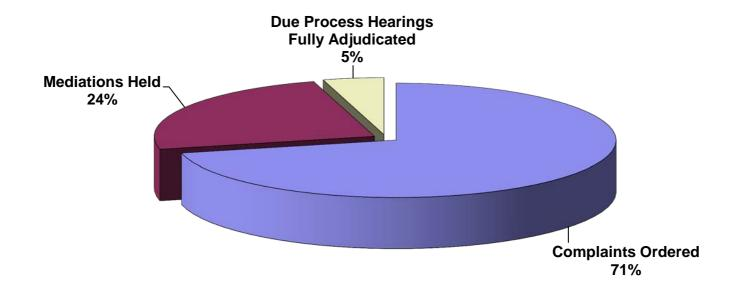
[This page is intentionally left blank.]

## **Exceptional Student Education Dispute Resolution Summaries**

**Dispute Resolution Summary - July 1, 2015, through June 30, 2016**The pie graph on page 60 displays the dispute resolution summary of due process hearings fully adjudicated, complaints ordered, and mediations held.

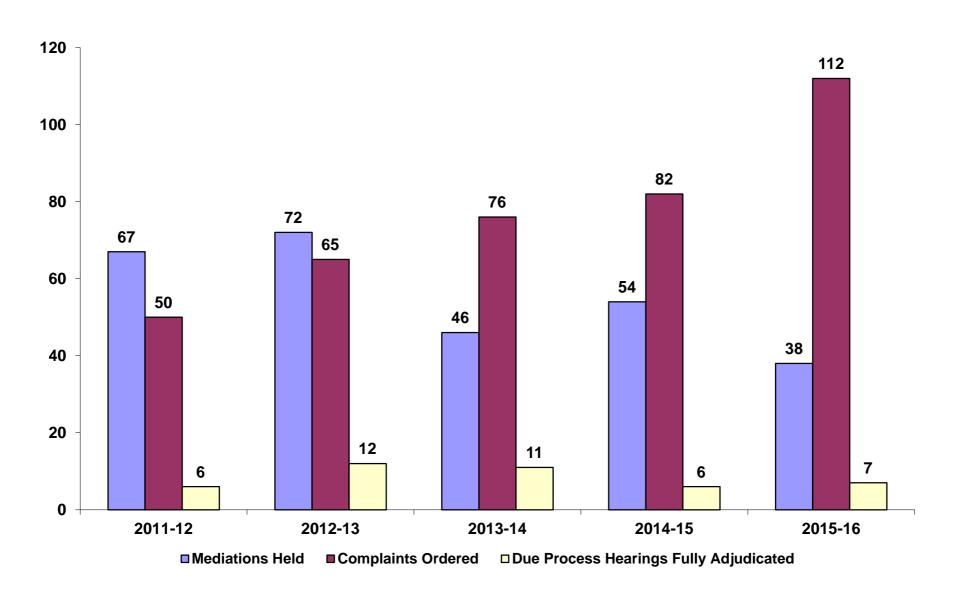
**Dispute Resolution Data - July 1, 2011 through June 30, 2016**The bar graph on page 61 and the table on page 62 show the number of mediations held, state complaints ordered, and due process hearings fully adjudicated for each year of the five-year span.

## Dispute Resolution Summary July 1, 2015 through June 30, 2016



■ Complaints Ordered ■ Mediations Held □ Due Process Hearings Fully Adjudicated

## Five-Year Summary of Dispute Resolution Data July 1, 2011 through June 30, 2016



## Five-Year Summary of Dispute Resolution Data July 1, 2011 through June 30, 2016

| Mediations Requested |   |  |  |  |  |  |  |  |  |
|----------------------|---|--|--|--|--|--|--|--|--|
| 2011-12              | 2011-12 2012-13 2013-14 2014-15 2015-16 Total |  |  |  |  |  |  |  |  |
| 89                   | 89 96 76 86 59 406                            |  |  |  |  |  |  |  |  |

| Mediations Held    |   |  |  |  |  |  |  |  |  |
|--------------------|---|--|--|--|--|--|--|--|--|
| 2011-12            | 2011-12 2012-13 2013-14 2014-15 2015-16 Total |  |  |  |  |  |  |  |  |
| 67 72 46 54 38 277 |   |  |  |  |  |  |  |  |  |

| Complaints Filed        |   |  |  |  |  |  |  |  |
|-------------------------|---|--|--|--|--|--|--|--|
| 2011-12                 | 2011-12 2012-13 2013-14 2014-15 2015-16 Total |  |  |  |  |  |  |  |
| 101 119 123 182 196 721 |   |  |  |  |  |  |  |  |

| Complaints Ordered  |   |  |  |  |  |  |  |  |  |
|---------------------|---|--|--|--|--|--|--|--|--|
| 2011-12             | 2011-12 2012-13 2013-14 2014-15 2015-16 Total |  |  |  |  |  |  |  |  |
| 50 65 76 82 112 385 |   |  |  |  |  |  |  |  |  |

| Due Process Hearings Requested |         |         |         |         |       |  |  |  |
|--------------------------------|---------|---------|---------|---------|-------|--|--|--|
| 2011-12                        | 2012-13 | 2013-14 | 2014-15 | 2015-16 | Total |  |  |  |
| 171                            | 212     | 189     | 195     | 206     | 973   |  |  |  |

| Due Process Hearing Fully Adjudicated |         |         |         |         |       |  |  |  |
|---------------------------------------|---------|---------|---------|---------|-------|--|--|--|
| 2011-12                               | 2012-13 | 2013-14 | 2014-15 | 2015-16 | Total |  |  |  |
| 6                                     | 12      | 11      | 6       | 7       | 42    |  |  |  |