



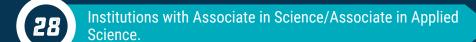
FLORIDA COLLEGES POSTSECONDARY

CAREER, TECHNICAL AND ADULT EDUCATION 2023-2024 SUMMARY

DISTRIBUTION OF PROGRAMS

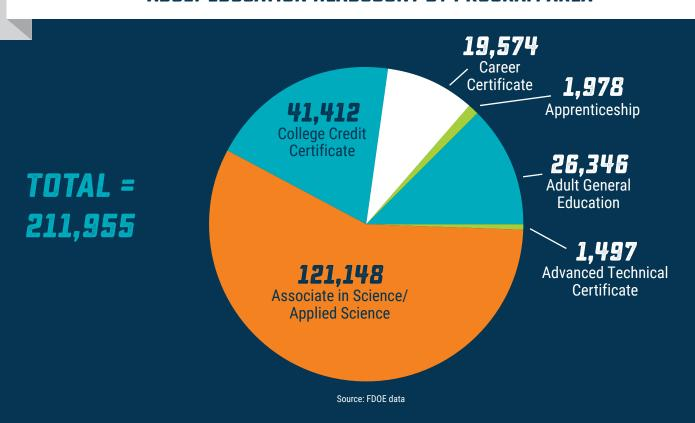


Institutions with
Career, Technical and
Adult Education
programs

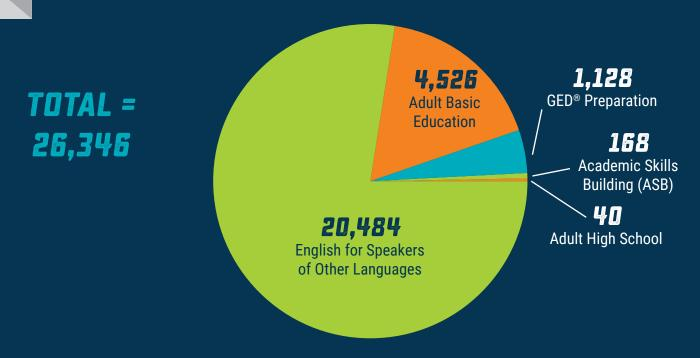


- Institutions with career certificate programs.
- Institutions with adult general education (AGE) programs.
- Institutions with apprenticeship programs.

STATEWIDE FLORIDA COLLEGE CAREER, TECHNICAL AND ADULT EDUCATION HEADCOUNT BY PROGRAM AREA



STATEWIDE FLORIDA COLLEGE ADULT GENERAL EDUCATION HEADCOUNT BY PROGRAM¹



Source: FDOE data

¹Students may have been enrolled in more than one program. Because of duplication, the total enrollment in this chart may be larger than the Adult General Education enrollment in the previous chart.

TOP TEN FLORIDA COLLEGE ASSOCIATE IN SCIENCE/APPLIED SCIENCE PROGRAM ENROLLMENTS

23,389	NURSING R.N.						
11,447	BUSINESS ADMINISTRATION						
4,674	COMPUTER PROGRAMMING & ANALYSIS						
4,345	COMPUTER INFORMATION TECHNOLOGY						
3,969	CRIMINAL JUSTICE TECHNOLOGY						
3,589	HEALTH NAVIGATOR						
3,502	HEALTH SERVICES MANAGEMENT						
2,859	EMERGENCY MEDICAL SERVICES						
2,801	EARLY CHILDHOOD EDUCATION						
2,767	NETWORK SYSTEMS TECHNOLOGY						

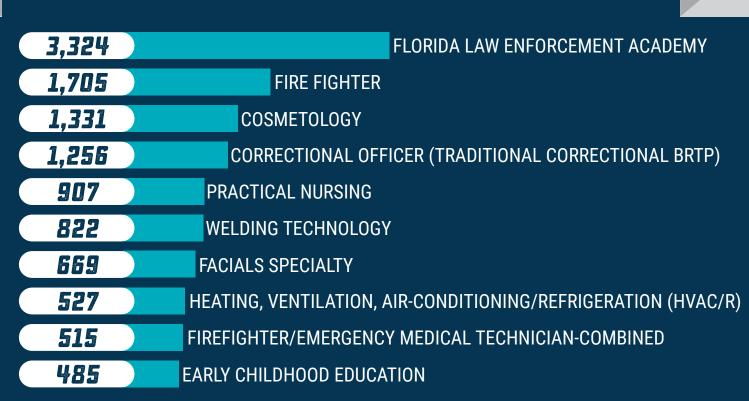
Source: FDOE data

TOP TEN FLORIDA COLLEGE CREDIT CERTIFICATE/APPLIED TECHNOLOGY DIPLOMA PROGRAM ENROLLMENTS

5,302	INDUSTRY OPERATIONS SPECIALIST							
4,763	BUSINESS SPECIALIST							
2,808	EMERGENCY MEDICAL TECHNICIAN							
2,287	HEALTHCARE SUPPORT SPECIALIST							
2,138	PARAMEDIC							
1,383	BUSINESS MANAGEMENT							
1,166	MEDICAL INFORMATION CODER/BILLER							
1,027	INFORMATION TECHNOLOGY SUPPORT SPECIALIST							
972	BUSINESS OPERATIONS							
733	NETWORK SECURITY							

Source: FDOE data

TOP TEN FLORIDA COLLEGE CAREER CERTIFICATE PROGRAM ENROLLMENTS



Source: FDOE data

SEX AND RACE/ETHNICITY DISTRIBUTION BY FLORIDA COLLEGE CAREER, TECHNICAL AND ADULT EDUCATION PROGRAM AREA?

	SEX		RACE/ETHNICITY						
FLORIDA COLLEGE WORKFORCE EDUCATION PROGRAM AREA	FEMALE	MALE	AFRICAN AMERICAN	AMERICAN INDIAN	ASIAN	HISPANIC	PACIFIC ISLANDER	WHITE	TWO OR MORE
ADULT GENERAL EDUCATION	63%	37%	21%	<1%	2%	61%	<1%	10%	2%
CAREER CERTIFICATE & APPRENTICESHIP	37%	63%	23%	<1%	1%	28%	<1%	41%	3%
COLLEGE CREDIT CERTIFICATES & APPLIED TECHNOLOGY DIPLOMAS	52%	48%	19%	<1%	3%	42%	<1%	29%	4%
ASSOCIATE IN SCIENCE/APPLIED SCIENCE	60%	40%	22%	<1%	3%	36%	<1%	32%	4%
ADVANCED TECHNICAL CERTIFICATE	63%	37%	20%	<1%	5%	33%	<1%	35%	4%

Source: FDOE data

2Students whose race or gender is not reported in the Florida College Student Database are excluded from percentage calculations.

AVERAGE AGE OF STUDENTS BY FLORIDA COLLEGE CAREER, TECHNICAL AND ADULT EDUCATION PROGRAM AREA

