2016-2017 State of Florida Instructional Materials Adoption Universal Design Learning (UDL) Questionnaire (Form IM12)

Bid Number(s): 3206

ISBN Number: 9780782525939

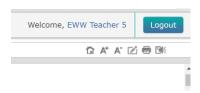
Title of Materials: Neighborhoods Near and Far Exploring Where and Why Complete

Hands-on Program- Florida Grade 1 Class

Publisher: Social Studies School Service/Nystrom Education

- 1. How are both flexibility and student choices provided for the following **presentation features** in the instructional materials:
 - Fonts:
 - Type and size. (yes)
 - Colors and background colors can be adjusted. (not currently)
 - Background: High contrast color settings are available. (not currently)
 - Text-to-speech tools (yes)
 - All images have alt tags. (yes)
 - All videos are captioned. (yes)
 - Text, image tags, and captioning sent to refreshable Braille displays. (not currently)

All of the above are managed through the interface and are adjustable as needed by individual students or teachers. Screen shot below shows controls for adjustable fonts, printing for offline use, and text to speech.

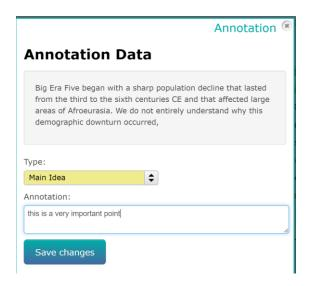


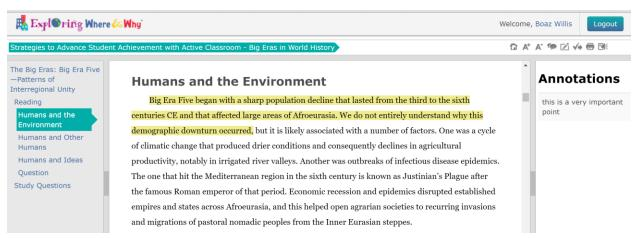
- 2. How are the following **navigation features** provided in the instructional materials:
 - Non-text navigation elements (buttons, icons, etc.) can be adjusted in size.
 - All navigation elements and menu items have keyboard shortcuts.
 - All navigation information can be sent to refreshable Braille displays.

Interface is web-based and users can control the size of icons and buttons by using standard keyboard shortcuts for increasing or decreasing the size of buttons, icons, and text.

- 3. How are the following **study tools** provided in the instructional materials:
 - Highlighters are provided in the four standard colors (yellow, rose, green, blue).
 - Highlighted text can be automatically extracted into another document.
 - Note taking tools are available for students to write ideas online; as they are processing curriculum content.

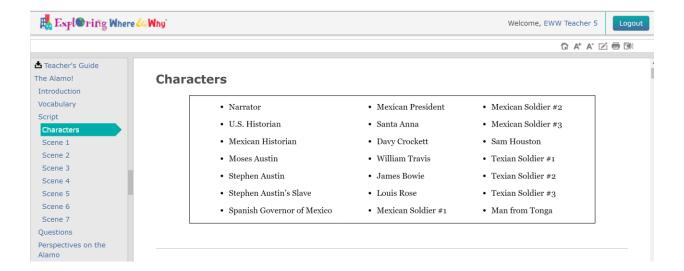
All the indicated annotation features are a standard part of the program. See sample screenshots below:





- 4. Which of the following **assistive technology supports**, **by product name**, have you tested for use with the instructional materials:
 - Assistive technology software that can be run in the background. Examples include:
 - 1. Magnification (proprietary solution, built in for image analysis)
 - 2. Text-to-speech (*TextHelp*)
 - 3. Text-to-American Sign Language (N/A)
 - 4. On-screen keyboards (browser based)
 - 5. Switch scanning controls (*not currently*)
 - 6. Speech-to-text (browser based)
- 5. For students with special needs who require paper materials based upon the IEP, how are the materials provided for students currently not able to access digital materials?

All lessons (or just parts of them) can be converted into a form-fillable PDF document which can be used digitally offline, or can be printed to paper.



Print Activity ®



Click the "Print selected" button to generate a PDF of the sections you would like to print.

You can either print the PDF or save it to complete the activity offline.

