2016-17 COMMISSION FOR INDEPENDENT EDUCATION - NON-DEGREE GRADUATES - FALL 2017 FINDINGS

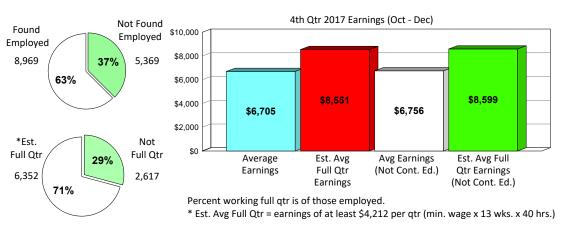
Total Individuals: 14,338

Total with Outcome Data: 10,641 74%

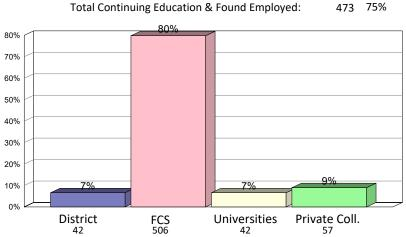
634

4%

FLORIDA CONTINUING EDUCATION DATA

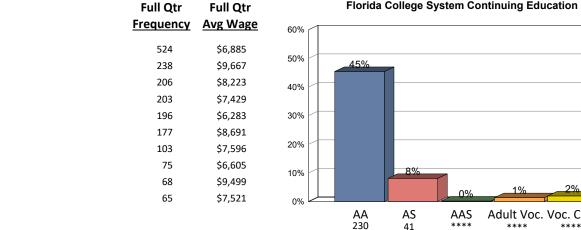


FLORIDA EMPLOYMENT DATA (4th QTR)



Total Continuing their Education (Unduplicated):

Students may be in multiple settings; therefore, sum may exceed total unduplicated count.



TOP INDUSTRIES BY FREQUENCY

Elementary and Secondary Schools

Offices of Physicians (Except Mental Health Specialists)

General Freight Trucking, Long-Distance, Truckload

Nursing Care Facilities (Skilled Nursing Facilities)

Specialized Freight (Except Used Goods) Trucking, Local

General Medical and Surgical Hospitals

Professional Employer Organizations

Industry

Offices of Dentists

Temporary Help Services

Full-Service Restaurants

CIVILIAN EMPLOYMENT:	N/A	
FLORIDA DEPARTMENT OF CORRECTIONS DATA		
INCARCERATED:	****	****
COMMUNITY SUPERVISION:	34	<1%

Florida College System Continuing Education Details

