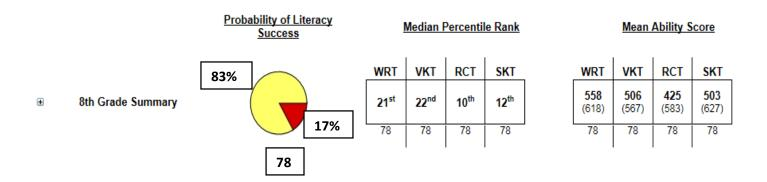
AP 1-2 FAIR-FS data for use with SCENARIOS 2-4

AP 1



Teacher Report Key

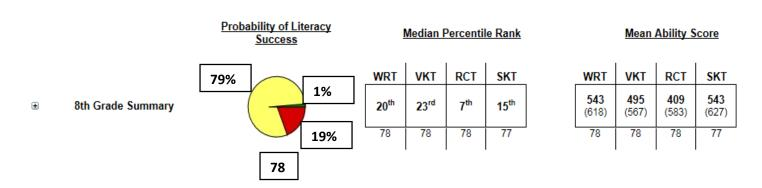
WRT Word Recognition Task

VKT Vocabulary Knowledge Task

RCT Reading Comprehension Task

SKT Syntactic Knowledge Task

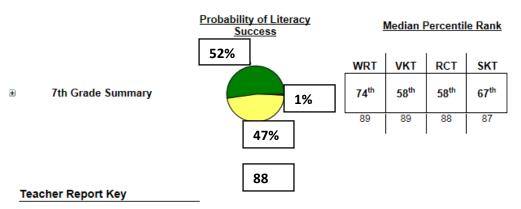
AP 2



Teacher Report Key

WRT Word Recognition Task
VKT Vocabulary Knowledge Task
RCT Reading Comprehension Task
SKT Syntactic Knowledge Task

AP1 FAIR-FS data for use with SCENARIO 1



Mean Ability Score

	WRT	VKT	RCT	SKT
	671 (546)	569 (537)	566 (547)	603 (574)
•	89	89	88	87

WRT Word Recognition Task
VKT Vocabulary Knowledge Task
RCT Reading Comprehension Task
SKT Syntactic Knowledge Task

Probability of Literacy Median Percentile Rank Success 24% WRT VKT RCT SKT 32^{nd} 34th 46th 31st 7th Grade Summary \blacksquare 4% 50 73% 55

Mean Ability Score

WRT	VKT	RCT	SKT
543 (546)	528 (537)	490 (547)	540 (574)
55	55	55	50

Teacher Report Key

WRT Word Recognition Task

VKT Vocabulary Knowledge Task

RCT Reading Comprehension Task

SKT Syntactic Knowledge Task

Probability of Literacy Median Percentile Rank Success VKT WRT **RCT** SKT 84% 5% **20**th 14th 7th Grade Summary 26th 11th 12% 45 45 43 41 43

Mean Ability Score

WRT	VKT	RCT	SKT
493 (546)	472 (537)	416 (547)	484 (574)
45	45	43	41

Teacher Report Key

WRT Word Recognition Task
VKT Vocabulary Knowledge Task
RCT Reading Comprehension Task

SKT Syntactic Knowledge Task