

FLORIDA'S CAREER ACADEMIES, 2006-07

CAREER ACADEMIES DEFINED

Career academies are secondary-level programs that are designed to provide students with integrated academic and technical skills to seek employment in a career area while preparing them for transition to post secondary education. In most fields, a high school diploma is not sufficient for entry-level positions, so college preparation in these cases is essential. In the national literature and research, career academies have three defining characteristics: college preparatory curricula with an integrated career theme, small learning communities, and partnerships with employers and postsecondary institutions. In addition, the state of Florida has placed emphasis on the importance of industry certification to ensure that students who complete career academy programs leave with industry-recognized credentials that validate the acquisition of essential technical skills.

POLICY BACKGROUND

Since their inception in the 1970s, career academies have evolved from a dropout prevention program to a key strategy for high school reform in the 21st Century. Policymakers have come to realize that the traditional high school model no longer serves well in an increasingly knowledge-based economy. Secondary education must equip students with skills that will make graduates competitive in the global labor market. This means aligning curricula with essential occupational skills and preparing students for entry into the workforce, preferably after continuing postsecondary education. Career academies are designed to engage students with a rigorous college preparatory curriculum integrated with hands-on instruction in relevant occupational skills. This blended curriculum requires strong partnerships with both business and industry and postsecondary institutions.

From 1993-2001 the Legislature appropriated funds for the planning and implementation of 38 career academies across the state. In 2004, the Council for Education Policy Research and Improvement (CEPRI) issued a report on career and professional education that recommended the development of career academies with small learning communities, strong academics in a career context, and partnerships with the local business community.¹ CEPRI recommended that a high level office coordinate state planning grants to high schools for the development of career and professional academies. In 2005, the Legislature initiated the SUCCEED, Florida, Career Paths program, which awards planning, implementation, and redesign grants for the development or continuation of career academies. Beginning in 2005-06 the state implemented a competitive process that sought applications from regional workforce boards for projects to replicate Okaloosa County's Career High Skill Occupational Initiative for Career Education (CHOICE) academies. Funding for this initiative came from an allocation to the Youth Development Council and totaled \$1 million in Workforce Investment Act (WIA) funds. To date, 16 districts have been funded through this process for a total of \$2,909,216. In 2006, the Legislature defined "career and professional academies," and SUCCEED grant criteria were revised to align with this definition.

In 2007, the Legislature passed the Career and Professional Education Act (F.S. 1003.491), which repealed the CHOICE project section and amended the career and professional academies statute. The law requires districts to develop 5-year plans collaboratively with business and postsecondary partners and establish at least one career and professional academy no later than the beginning of the 2008-2009 school year. Students completing a career and professional academy must receive a standard high school diploma, the highest available industry certification, and opportunities to earn postsecondary credit if the academy partners

¹ CEPRI, September 2004, Career and Professional Education: Preparing Florida's Students for the Knowledge Economy

with a postsecondary institution approved to operate in the state. All career courses offered in a career and professional academy must lead to industry certification or college credit linked directly to the career theme of the course. In 2007, Workforce Florida, Inc. (WFI) awarded \$1 million of federal Workforce Investment Act funds to Okaloosa County's CHOICE Institutes to form The Banner Center for Excellence – Career Academies/ Secondary to provide technical assistance to districts that are developing or redesigning career academies.

OPPAGA'S STUDIES ON CAREER ACADEMIES IN FLORIDA

The Office of Program Policy Analysis and Government Accountability (OPPAGA) has published two reports on Florida's career academies.² The first report was a survey study of career academies operating in 2004-05 designed to determine the extent to which districts were incorporating nationally-recognized core elements and industry certifications in their career academies. The core elements OPPAGA identified based on the national literature were a college preparatory curriculum with a career theme, small learning communities, and partnerships with businesses and postsecondary institutions. Thirty-six districts identified 544 career academies in operation in 2004-05, and OPPAGA collected data from 379 of them for the study. The most common career themes were information technology followed closely by health science.

Eighty-five percent of the academies were implementing at least two of the three core elements, and 51% were implementing all three. Most (89%) of the academies were implementing to some degree an integrated college preparatory curriculum with a career theme. Seventy-six percent had some aspects of a small learning community, and 69% maintained partnerships with postsecondary institutions and business and industry. The depth and completeness of the implementation of these elements varied, particularly the small learning community element.

The study found that among stakeholders, school and district personnel were most likely to provide input in selecting the academy's career theme. Local business and industry was involved in career theme selections among almost two-thirds of the surveyed academies. Local employers provided input in career theme selection for 63% of the academies, and 40% of the academies reported that local workforce boards had input in selecting the career theme. Industry experts and local employers provided input in curriculum development among 69% and 64% of the academies respectively. Local employers partnered with career academies in a number of ways including providing guest speakers, hosting field trips, offering job shadowing opportunities, and administering internships.

Regarding industry certification, 35% of the surveyed academies incorporated student industry certifications as an element of the curriculum. Among the academies that did not have any form of industry certification (program-, teacher-, or student-level certification), 56% reported that no certification was available for their program or that further postsecondary education was necessary to obtain a certification.

The second OPPAGA report analyzed career academy student data to compare their academic and employment outcomes with similar traditional high school students. The study found that career academy students were less likely to be chronically absent, more likely to score at grade level on the FCAT, and more likely to graduate than comparable peers who were not in career academies. Post-graduate employment outcomes for the two comparison groups were similar, but students who attended career academies that culminated in an industry certification had higher earnings than their peers.

THE DEPARTMENT OF EDUCATION'S 2006-07 FINDINGS

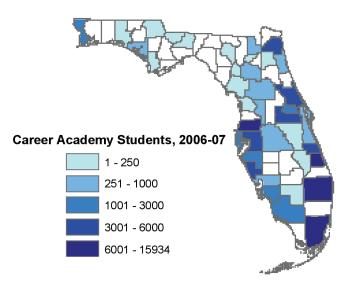
Over 90,000 career academy participants were reported in the state in 2006-07; on average they performed well compared to traditional students

² OPPAGA reports 06-55, More Than Half of the State's School Districts Have Career Academies, Most Operating in 2004-05 Incorporated Nationally Recognized Core Elements (July 2006) and 07-40, Career Academy Students Perform Better Than Other Students During High School; Later Outcomes Vary (October 2007)

According to the Division of Workforce Education's analysis of district data reported to the state, in the 2006-07 school year, there were 90,751 career academy participants in the state, representing 10.4% of the total high school population (871,062). Exhibit 1 displays the distribution of reported career academy students by district. Fifty-two percent of career academy students were female compared to 48% among non-career academy high school students. There was a higher percentage of white students among career academy students (53.9%) than among traditional high school students (48.2%) and correspondingly lower percentages of minority students (see Appendix, Exhibit A1). Career academy students were less likely (10.1%) than traditional students (15.1%) to have on record a physical, mental, emotional, or learning disability. Career academy students were less likely (2.1%) to be English language learners than traditional high school students (5.9%).

Exhibit 1

Distribution of Career Academy Students by District



Source: Florida Department of Education

Career academy students outperformed traditional high school students in a number of areas (see Table 1):

- The one-year dropout rate among career academy seniors was 1.5% compared to 4.0% among traditional high school seniors.
- Career academy seniors maintained a higher cumulative grade point average (2.66) than traditional high school seniors (2.36).
- Career academy seniors also had a better average attendance record than traditional high school seniors.
- Career academy seniors missed 6.6% of the school year on average compared to 7.6% for traditional seniors.
- Career academy seniors were less likely (16.0%) to have had disciplinary action taken against them than traditional high school seniors (17.1%).
- Career academy students who completed three career and technical education (CTE) courses in a single program were higher performers than career academy participants as a whole.³

³ Students who complete three CTE courses in a single program are designated "CTE concentrators" for accountability purposes according to the federal Carl D. Perkins Career and Technical Education Act of 2006.

Table 1

Career academy students outperformed traditional high school students in several areas

Measure	Traditional high school students	Career academy participants	Career academy career and technical education (CTE) concentrators
One-year, 12 th grade dropout rate	4.0%	1.5%	0.0%
Average 12 th grade GPA	2.69	2.85	2.90
Percent of year absent (12 th grade)	7.6%	6.6%	6.2%
Percent disciplined (12th grade)	17.1%	16.0%	13.9%

Source: Florida Department of Education

Given the scope of this study it is not possible to isolate the effect of career academy participation on outcomes and performance. The differences noted here may be largely determined through selection, i.e. students who enroll in career academies tend to be higher performers, on average, than traditional high school students.

Academy student characteristics and outcomes varied by career theme

Career academy students are reported within career cluster categories. Some career academy clusters are predominantly single-gender (see Appendix, Table A1). Over 66% of the students were male in architecture and construction; manufacturing; science, technology, engineering, and mathematics; and transportation, distribution, and logistics. Over 66% of the students were female in education and training and health science.

The academy career clusters with the highest percentage of disabled students are manufacturing (20.3%) followed by transportation, distribution, and logistics (19.8%) and business, management, and administration (15.2%) (see Appendix, Table A2). The lowest percentage of disabled students is found in finance (4.3%); law, public safety, and security (6.2%); and information technology (7.4%). The highest percentage of students with limited English proficiency (see Appendix, Table A3) is found in manufacturing and government and public administration (both at 3.2%). The lowest percentage is found among students in academies with no selected career track (0.9%).

The average grades of career academy students (cumulative unweighted GPA) varied by career academy cluster (see Appendix, Table A4). The academy career cluster with the highest mean GPA was finance (2.84) followed by "no selected career track" (2.81). The academy career cluster with the lowest mean GPA was transportation, distribution, and logistics (2.30).

The incidence of recorded disciplinary action by schools against career academy students varied by career cluster (see Appendix, Table A5). The highest incidence of disciplinary action was among students in transportation, distribution, and logistics and manufacturing academies. The lowest incidence was among students in finance academies.

DISTRICT CAREER ACADEMY PROFILES

A 19-question survey of district administrators was conducted by telephone to collect descriptive information about the structure and operation of career academies operating in 2006-07. The survey included items related to the core nationally recognized elements of career academies: college preparatory curricula with a career theme, small learning communities, and partnerships with employers and the local business community. The districts surveyed were Baker, Miami-Dade, Escambia, Gilchrist, Hillsborough, Lee, Manatee, Palm Beach, St. Johns, and Volusia. These districts represent a cross section of urban, rural, large, and small districts from all geographic regions of the state. For the purposes of selecting this sample, all districts must have reported career academy participants to the state in 2006-07.

BAKER COUNTY

ACADEMIES	5 academies representing business, criminal justice, culinary arts, health, 9^{th} grade transition
2006-07 ENROLLMENT	262
STANDARDS	NCAC National Standards of Practice
CAREER THEME SELECTION	Assessment of student demand; SUCCEED grant funding required high-wage/high-skill programs
SMALL LEARNING COMMUNITY	Cohort scheduling; common teacher planning time
BUSINESS PARTNERHIPS	Representation on advisory boards; business partners provide input by career area
INDUSTRY CERTIFICATIONS	

Certified Nursing Assistant

MIAMI-DADE COUNTY

ACADEMIES	219 academies representing all career clusters
2006-07 ENROLLMENT	14,403
STANDARDS	Career academies are one of the school board's strategic imperatives; district funds a Secondary School Reform Office which creates, maintains, and evaluates academies
CAREER THEME SELECTION	Match community and school interest surveys with Targeted Occupation and High-Skill/High-Wage lists
SMALL LEARNING COMMUNITY	In order to be an academy, the faculty must approve an eight-period day, which allows for cohort scheduling; the district receives federal Small Learning Community grant funds
BUSINESS PARTNERHIPS	Representation on advisory boards

INDUSTRY CERTIFICATIONS

Career Cluster	Number of Certifications Available
Agriculture, Food, and Natural Resources	9
Architecture and Construction	8
Arts, A/V Technology, and Communications	12
Business, Management, and Administration	9
Education and Training	10
Finance	1
Government and Public Administration	0
Health Science	17
Hospitality and Tourism	10
Human Services	2
Information Technology	5
Law, Public Safety, Corrections, and Security	11
Manufacturing	9
Marketing, Sales, and Services	7
Science, Technology, Engineering, and Mathematics	7
Transportation, Distribution, and Logistics	5

ESCAMBIA COUNTY

ACADEMIES	20 academies representing agriculture; architecture and construction; arts, A/V technology, and communications; education; health science; hospitality and tourism; information technology; law, public safety, corrections, and security; science, technology, engineering, and mathematics (STEM); and transportation, distribution, and logistics
2006-07 ENROLLMENT	1,507
STANDARDS	NCAC National Standards of Practice; district handbook and application process ensure uniformity of implementation
CAREER THEME SELECTION	Match facilities and faculty with high-skill/high-wage list using NCAC standards
SMALL LEARNING COMMUNITY	Cohort scheduling for all career and technical core courses and most academics, academy t-shirts provided to students and teachers
BUSINESS PARTNERHIPS	Regular contact between district and Regional Workforce Board; Chamber of Commerce hosts all advisory committee meetings and recruits members; industry groups (e.g. American Welding Society) involved in curriculum development, instruction, and equipment acquisition; district-wide advisory boards by career theme host field trips and provide speakers

INDUSTRY CERTIFICATIONS

Cisco Certified Network Associate Certiport Internet and Computing Core Certification Microsoft Office Specialist National Cable Telecommunications Institute's Broadband Premises Specialist National Center for Construction Education and Research Oracle Database Administrator

GILCHRIST COUNTY

ACADEMIES	2 academies—construction and health
2006-07 ENROLLMENT	31
STANDARDS	No district policy on career academy standards
CAREER THEME SELECTION	Match existing programs and faculty expertise and interest with high wage/high skill list
SMALL LEARNING COMMUNITY	Cohort scheduling except for some dual enrollment; common teacher planning time
BUSINESS PARTNERHIPS	Representation of construction companies and health care providers on advisory boards; business partners provide donations, scholarships, cooperative employment, and clinical sites
INDUSTRY CERTIFICATIONS	

Certified Nursing Assistant

HILLSBOROUGH COUNTY

ACADEMIES	33 academies representing all career clusters except for education; government and public administration; manufacturing; and transportation, distribution, and logistics
2006-07 ENROLLMENT	3,276
STANDARDS	District has goal of NCAC/CAPE accreditation of five to ten career academies per year
CAREER THEME SELECTION	Assessment of student, parent, and community interest; input from CAPE Strategic Planning Committee
SMALL LEARNING COMMUNITY	Cohort scheduling; workshops on cohort teaming and curriculum integration through District Support Staff; meetings on small learning communities four times a year. Goal is to have all academies dually certified as CAPE/NCAC and our CAPE 5 Year Plan reflects this goal
BUSINESS PARTNERHIPS	All Career Academies have an advisory board that follows District Standards as documented in a procedural handbook. Business partners advise on curriculum, industry standards, provide guest speaker, internships, job-shadowing opportunities and OJT; CTE Workgroup with Hillsborough Education Foundation

INDUSTRY CERTIFICATIONS

American Drafting and Design Association Early Childhood Professional Certificate Certified Nursing Assistant Emergency Medical Technician/Firefighting Licensed Practical Nurse ProStart IT Practical Nursing ASE A+, Net+, Security+, HTI, CCNA

LEE COUNTY

ACADEMIES	23 academies representing all career clusters except for government and public administration and human services
2006-07 ENROLLMENT	2,108
STANDARDS	No formal district board policy on career academy standards; district administration uses NCAC standards
CAREER THEME SELECTION	Focus groups of employers, Economic Development Council, and postsecondary institutions
SMALL LEARNING COMMUNITY	Cohort scheduling (except for math classes) in close physical proximity; advisors, students, and teachers meet monthly to monitor student progress
BUSINESS PARTNERHIPS	Business partner representation on advisory board; representation on career theme selection focus groups; input on curriculum and desired student outcomes; issues taken regularly to the Youth Council of the Regional Workforce Board; trade associations regularly hold meetings at schools and tour academies

INDUSTRY CERTIFICATIONS

Automotive Service Excellence (ASE) Certified Nursing Assistant CISCO Certified Network Associate CompTIA A+ CompTIA Network+ Firefighter 1 Microsoft Certified Professional Microsoft Certified Desktop Support Technician Microsoft Certified Systems Administrator Microsoft Certified Systems Engineer National Center for Construction Education and Research ProStart

MANATEE COUNTY

ACADEMIES	12 academies representing agriculture; arts, A/V technology, and communications; business; education; health; hospitality and tourism; law, public safety, corrections, and security; and science, technology, engineering, and mathematics
2006-07 ENROLLMENT	2,302
STANDARDS	NCAC National Standards of Practice
CAREER THEME SELECTION	Analysis of labor market data
SMALL LEARNING COMMUNITY	Cohort scheduling; district funds substitute teachers to allow regular teachers to attend small learning community training
BUSINESS PARTNERHIPS	Representation on advisory board; participation in evaluations; advisory council coordinator is provided an office by the Chamber of Commerce, which gives access to local business leadership

INDUSTRY CERTIFICATIONS

Cisco A+ Certified Nursing Assistant Early Childhood Professional Certificate National Center for Construction Education and Research Pharmacy Technician

PALM BEACH COUNTY

ACADEMIES	97 academies representing all career clusters except for manufacturing and human services
2006-07 ENROLLMENT	11,555
STANDARDS	NCAC National Standards of Practice; district application process ensures uniformity of implementation
CAREER THEME SELECTION	District works with local business leaders and workforce development board; career themes selected based on local labor market trends
SMALL LEARNING COMMUNITY	Small learning communities are a key element of the National Standards of Practice; no other specific district-wide requirements or policies related to small learning communities
BUSINESS PARTNERHIPS	Representation on advisory boards; involvement in curriculum development and some financial decisions; assistance with evaluations; local employers host job shadowing and internship experiences

INDUSTRY CERTIFICATIONS

A+

Automotive Service Excellence **Basic Life Support for Healthcare Providers** Certified Clinical Medical Assistant Certified Dental Assistant Certified EKG Technician Certified Health Unit Coordinator Certified Home Care Aide Certified Medical Laboratory Assistant Certified Office Laboratory Technician Certified Patient Care Technician Certified Pharmacy Technician Certified Nursing Assistant Early Childhood Professional Certificate First Responder Health Assisting Home Health Aide Licensed Practical Nurse Medical Office Skills Microsoft Office Specialist National Health Care Foundation Skill Standards Nursing Assistance Oracle Phlebotomy Technician ProStart SafeStaff ServSafe

ST. JOHNS COUNTY

ACADEMIES	15 academies representing all career clusters except for agriculture; government and public administration; hospitality and tourism; information technology; and manufacturing
2006-07 ENROLLMENT	704
STANDARDS	Form must be submitted by school to district office explaining the impact of the academy on other schools and programs; developing a regional career academy accreditation rubric that would be one-third of the cost of NCAC accreditation
CAREER THEME SELECTION	Analysis of Targeted Occupations List; Chamber of Commerce economic forecasting (local and regional)
SMALL LEARNING COMMUNITY	Cohort scheduling; academy students second in scheduling priority to ESE students; limit enrollment to 40 students
BUSINESS PARTNERHIPS	Chamber of Commerce and local businesses represented on the district advisory board, which meets four times a year; fifty business partners provide in-kind contributions; business partners assist in the development of curriculum and standards and provide professional development courses to instructors; business partners will serve as the review board for the regional accreditation model

INDUSTRY CERTIFICATIONS

Adobe Professional Apple Professional Autodesk AutoCAD Certified Nursing Assistant CISCO Certified Network Associate Credit Business Associate General Airframe and Power Plant Marketing Concepts Microsoft Office Specialist National Center for Construction Education and Research

VOLUSIA COUNTY

ACADEMIES	30 academies representing all career clusters
2006-07 ENROLLMENT	3,328
STANDARDS	Assessment rubric adapted from NCAC National Standards of Practice; district-level career academy advisory committee ("Career Connections Cadre") reviews applications before submitting the academy to the Instructional Council and Superintendent for approval. Each academy is evaluated annually and must meet district career academy standards in order to continue as an academy
CAREER THEME SELECTION	Analysis of high-wage/high-skill list; input from Chamber of Commerce, Center for Business Excellence (Workforce Development Board), and the Career Connections Cadre
SMALL LEARNING COMMUNITY	Cohort scheduling except in some IB and honors courses; 125-150 students per academy; 75 hours of common teacher planning time required per year, including summer; some schools provide stipends for additional common planning
BUSINESS PARTNERHIPS	Regional Workforce Board, Chamber of Commerce, and Economic Development Committee represented on the Career Connections Consortium Cadre; three business partners required for each career academy advisory committee; Regional Workforce Board recruits and recommends members of advisory committees; full participation of advisory boards in decision-making and evaluation

INDUSTRY CERTIFICATIONS

AutoDesk/AutoCAD Microsoft Office Specialist (MOS) National Early Childhood Certificate Florida Childcare Professional Credential Certified Nursing Assistant National Center for Construction Education and Research Print ED ProStart

DISTRICT IMPLEMENTATION OF CAREER ACADEMIES

Broad range of themes represented in the sample

Results from the ten districts surveyed identified 120 high schools with 457 career academies. Themes of the 457 career academies represented all 16 Career Pathway Clusters: Agriculture, Food, & Natural Resources (17); Architecture & Construction (22); Arts, Audio/Video Technology, & Communications (59); Business, Management & Administration (9); Education & Training (37); Financial Services (30); Government & Public Administration (9); Health Science (53); Hospitality & Tourism (48); Human Services (8); Information Technology (46); Law, Public Safety & Security (33); Manufacturing (6); Marketing, Sales & Service (13); Scientific Technology, Engineering & Mathematics (41); and Transportation, Distribution & Logistics (25).

Career themes selected to fit local economy

Districts employed several methods to determine academy themes that fit with the local labor market:

- Determine demand by identifying career and technical education programs with the highest enrollments
- Use Regional Targeted Occupations Lists, especially programs leading to High-Skill/High-Wage jobs
- Use regional labor market information from the Agency for Workforce Innovation (AWI) website that provides average annual openings and wage data
- Follow recommendations from business partners or funding sources

Employers and postsecondary institutions represented on advisory boards

Most districts reported that the district representative to the Youth Council of the Regional Workforce Board has strong relationships with the business members, but that the full board rarely includes career academy items on its agenda. Relationships are informal and person-to-person. All ten districts reported having relationships with employers who serve on their advisory committees. Typical career academy advisory committees consist of a student, postsecondary teachers, and employer representatives. Most advisory committees are not directly involved with decision making but provide input on program equipment and curriculum.

Six of the ten districts have officially adopted National Standards of Practice

Six districts have adopted the National Career Academy Coalition (NCAC) National Standards of Practice in some form as district policy for establishing career academies.

Districts implementing elements of small learning communities

Small learning communities are elements of all career academies in the districts surveyed. Nine reported having career academies structured as school-within-a-school models offering courses within a career cluster. Three districts provide wall-to-wall models offering multiple academies with each structured around a career cluster with all students in the school enrolled in an academy. All ten districts reported scheduling students as a cohort in all career and technical education and academic courses, but math is often an exception because students frequently are in various levels of math. Five districts have common planning on a daily basis for academy faculty.

Districts are preparing to implement Career and Professional Education Act academies

The 2007 Florida Legislature passed Senate Bill 1232 creating section 1003.493, F.S., which requires all districts to offer at least one Career and Professional Education (CAPE) academy. These academies integrate college preparatory instruction with career and technical education and require partnerships with business and industry and postsecondary institutions. In addition, for each student who completes a CAPE academy program and earns the highest available level of industry certification for that program, the school district will

earn 0.3 bonus FTE the following year. The list of approved certifications eligible for bonus FTE is developed and maintained by the Agency for Workforce Innovation (AWI). All 10 districts surveyed reported that implementation is pending AWI list approval, linkage of certifications with secondary programs, and funding for exams.

Most districts have minimal entrance requirements

Only one district has minimum GPA requirements for acceptance into a career academy. One district requires a teacher recommendation for acceptance. Five districts reported that they use an online application as early as 8th grade and students all the way through high school including 12th grade are eligible to apply to an academy as long as their schedules will allow them to complete three career and technical education courses before graduation.

Districts require teachers to be in-field and provide continuous teacher development

All districts surveyed reported that all career academy teachers are certified in-field. All reported some level of continuous teacher development varying from topics such as team building, curriculum development, teacher mentoring, and business partner externships. Five districts provide stipends for teachers to attend summer institutes and two districts pay for participation in conferences such as the National Career Academy Coalition annual meeting.

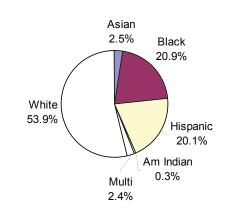
Districts facilitate dual enrollment opportunities for career academy students

The NCAC Career Academy National Standards of Practice require that curriculum meets or exceeds external standards and articulates its upper level curriculum with relevant postsecondary programs. All ten respondents indicated that they had formal articulation options for student credits, including dual enrollment, with district career technical centers and community colleges.

APPENDIX

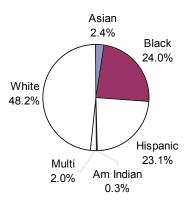
Exhibit A1

Comparison of Race/Ethnicity Distribution between Career Academy and Traditional High School Students



Career Academy Student Race/Ethnicity Disribution

Traditional Student Race/Ethnicity Distribution



Some career academy fields are predominantly single-gender

Academy Career Cluster	Total	Male	Pct Male	Female	Pct Female
Agriculture, Food, & Natural Resources	3324	1548	46.6%	1776	53.4%
Architecture and Construction	4032	3060	75.9%	972	24.1%
Arts, A/V Technology & Communications	14473	5806	40.1%	8667	59.9%
Business, Management, and Administration	8099	4530	55.9%	3569	44.1%
Education & Training	2638	400	15.2%	2238	84.8%
Finance	3086	1535	49.7%	1551	50.3%
Government & Public Administration	2857	1265	44.3%	1592	55.7%
Health Science	11118	3071	27.6%	8047	72.4%
Hospitality & Tourism	5918	2646	44.7%	3272	55.3%
Human Services	7866	2842	36.1%	5024	63.9%
Information Technology	6064	3828	63.1%	2236	36.9%
Law, Public Safety, & Security	4858	1962	40.4%	2896	59.6%
Manufacturing	217	189	87.1%	28	12.9%
Marketing, Sales, & Service	1627	753	46.3%	874	53.7%
Science, Technology, Engineering, & Mathematics	8452	5904	69.9%	2548	30.1%
Transportation, Distribution, & Logistics	2067	1879	90.9%	188	9.1%
No Selected Career Track	4133	2008	48.6%	2125	51.4%
Total	90829	43226	47.6%	47603	52.4%

The highest percentage of disabled students were found in manufacturing and transportation, distribution, and logistics academies

	Nie			Deveevet
Academy Career Cluster	No Disability	Disabled	Total	Percent Disabled
Manufacturing	173	44	217	20.3%
Transportation, Distribution, & Logistics	1657	410	2067	19.8%
Business, Management, and Administration	6867	1232	8099	15.2%
Hospitality & Tourism	5184	734	5918	12.4%
Architecture and Construction	3545	487	4032	12.1%
Agriculture, Food, & Natural Resources	2930	394	3324	11.9%
Government & Public Administration	2529	328	2857	11.5%
Human Services	6972	894	7866	11.4%
Science, Technology, Engineering, & Mathematics	7563	889	8452	10.5%
No Selected Career Track	3715	418	4133	10.1%
Arts, A/V Technology & Communications	13218	1255	14473	8.7%
Education & Training	2426	212	2638	8.0%
Marketing, Sales, & Service	1500	127	1627	7.8%
Health Science	10278	840	11118	7.6%
Information Technology	5617	447	6064	7.4%
Law, Public Safety, & Security	4556	302	4858	6.2%
Finance	2952	134	3086	4.3%
Total	81682	9147	90829	10.1%

The lowest percentage of English language learners were found among academy students with no reported career track

Academy Career Cluster	Not ELL	ELL	Total	
Manufacturing	210	7	217	3.2%
Government & Public Administration	2765	92	2857	3.2%
Hospitality & Tourism	5732	186	5918	3.1%
Business, Management, and Administration	7845	254	8099	3.1%
Human Services	7641	225	7866	2.9%
Transportation, Distribution, & Logistics	2011	56	2067	2.7%
Education & Training	2570	68	2638	2.6%
Information Technology	5919	145	6064	2.4%
Architecture and Construction	3940	92	4032	2.3%
Health Science	10898	220	11118	2.0%
Marketing, Sales, & Service	1595	32	1627	2.0%
Arts, A/V Technology & Communications	14213	260	14473	1.8%
Law, Public Safety, & Security	4781	77	4858	1.6%
Agriculture, Food, & Natural Resources	3276	48	3324	1.4%
Science, Technology, Engineering, & Mathematics	8352	100	8452	1.2%
Finance	3053	33	3086	1.1%
No Selected Career Track	4096	37	4133	0.9%
Total	88897	1932	90829	2.1%

Highest average GPA among students in finance academies and academy students with no reported career track

Academy Career Cluster	Mean GPA
Finance	2.84
No Selected Career Track	2.81
Science, Technology, Engineering, & Mathematics	2.77
Law, Public Safety, & Security	2.76
Arts, A/V Technology & Communications	2.74
Health Science	2.70
Information Technology	2.70
Agriculture, Food, & Natural Resources	2.64
Government & Public Administration	2.64
Marketing, Sales, & Service	2.62
Education & Training	2.58
Human Services	2.55
Architecture and Construction	2.54
Business, Management, and Administration	2.53
Hospitality & Tourism	2.50
Manufacturing	2.48
Transportation, Distribution, & Logistics	2.30